

ALBANY COUNTY AIRPORT AUTHORITY

REGULAR MEETING

AGENDA

September 18, 2023

General:

- 1. Chairman's Remarks
- 2. Approval of Minutes:

Regular Meeting - August 7, 2023

3. Communications and Report of Chief Executive Officer

Reports:

- 4. Chief Financial Officer
- 5. Project Development
- 6. Counsel
- 7. Concessions/Ambassador Program
- 8. Public Affairs
- 9. Business & Economic Development

Action Items:

- 10. Authorization of Contracts/Leases/Contract Negotiations/Contract Amendments
 - 10.1 Service Contract: Service Contract No. SC-23-1156 Snow Removal Services; Peter Luizzi & Bros. Contracting Inc., 857 1st Street, Watervliet, New York 12189
 - 10.2 Issue Purchase Order for Purchase of Materials at Fixed Cost Option Glycol
 - 10.3 Purchase Four (4) Airport Shuttle Buses NYS State Contract Number: PC69530 SB Coach and Equipment Bus Sales Penn Yan, NY 14527



- 10.4 Intentionally Left Blank
- 10.5 License Agreement L-21-1093 with UPS at 845 Watervliet Shaker Road
- 10.6 Request approval of Memorandum of Agreement with the FAA for Navigational Aids (NAVAIDS) located at the Albany International Airport.
- 10.7 Construction Inspection C&S Companies for Contract No. 23-1146 for Airport Access Gates and Operators and Power Controls
- 10.8 Issue Purchase Order for Purchase and Installation of a Hydraulic Jack Replacement to Kone, Inc.
- 10.9 Overhead Doors & Installation Contract No. 1157-GC All Type Professional Doors, Inc.
- 11. Authorization of Change Orders None
- 12. Authorization of Federal and State Grants
- 13. Informational Only

Old Business:

New Business:

Executive Session - Attorney-Client Privilege Matters

Chairman's Remarks

Approval of Minutes

Communications and Report of Chief Executive Officer

Financials



Monthly Financial Report

July 2023

(dated August 23, 2023)

Table of Contents

Transmittal Letter	1
Financial Report	
Statement of Net Position	4
Summary of Revenues, Expenses and Net Results	5
Schedule of Operating Revenues	6
FBO Summary of Revenues, Expenses and Net Results	7
YTD Budget vs. Actual High/Low Revenue – Airport	8
YTD Budget vs. Actual High/Low Revenue – FBO	8
YTD Budget vs. Actual High/Low Expense – Airport	9
YTD Budget vs. Actual High/Low Expense – FBO	12
Notes to Financial Statements	14
Schedule of Statistics	15
Schedule of Scheduled Passenger Airline Services	



August 23, 2023

ACAA Members Philip F. Calderone, Esq.

INTRODUCTION

Enplanement, Cargo and Operations continue to trend positively from the prior year, as shown below:

	20	2023 Current Year versus						
	2023	2023 2022 2022 2						
	Month	Month	YTD	Prev.				
	Budget	Actual		12 Mo.				
Enplanements	12.3%	(0.2%)	4.6%	5.7%				
Cargo	(15.4)	(5.4)	(3.3)	(2.9)				
Operations	11.9	(6.3)	0.7	1.5				

		Month		
	Jul22	Jul23		
Destination Airports	22	20		
Scheduled Monthly Flight	1,274	1,184		
Average Daily Flights	42.5	39.2		
Pax Lift (Pax Seats)	139,005	133,612		
Enplanements	113,139	112,058		

FINANCIAL INFORMATION

<u>Cash Position – Unrestricted (Operating)</u>

The Airport continues to maintain a strong cash position. The Statements of Net Position provided on Page 4 reports unrestricted cash of \$34,113,978 and equates to approximately 11.09 months of operating reserves (Notes to Financial Statements #2, Page 8).

Cash Position – Restricted

Restricted cash available for capital purposes is as follows:

Projects	\$ 8,739,488
Projects – PFC	10,196,835
Projects – Other	1,386,436
-	\$20.322.759
	3/0.3//./37

Accounts Receivable

The Accounts Receivable balance is approximately 1.02 of average day total operating revenues.

Equity – YTD Earnings

The Summary of Revenues, Expenses and Net results is provided on Page 5. The Airport recorded a change in net position for the month and year-to-date shown as follows:

	Month	YTD
Airport Operating	\$ 2,122,566	\$ 9,643,333
FBO Profit	202,602	1,863,905
	2,325,168	11,507,238
Other Rev/Exp (d.ser.) 625,888	2,075,347
Capital Contributions	(391,734)	4,747,658
Airline Incnt. Payts.	(<u>33,275</u>)	(204,641)
	200,879	6,618,364
	\$ 2,526,047	\$ 18,125,602*

^{*}Please note, depreciation is not recorded on the monthly financial statements.

Operating Revenues

Monthly operating revenues increased approximately \$603K from the same month the prior year. YTD operating revenues increased approximately \$2,625K over the same time period the prior year.

Airport Operating Expenses

Monthly operating expenses were approximately \$2,455K and \$2,562K for 2023 and 2022, respectively. YTD operating expenses were \$18,407K and \$17,521K for 2023 and 2022, respectively.

AIRPORT OPERATING BUDGET

Monthly airport operating revenues were favorable by approximately \$1,096K, due in large part to the increases in Landing Fees and Rental Car revenue. Monthly airport operating expenses compared to budget were favorable by approximately \$487K.

YTD airport operating revenues were favorable by approximately \$3,679K. YTD airport operating expense were favorable by approximately \$2,196K.

Please see Budget vs. Actual High/Low by Category Reports, pages 10 – 12, for further details. High/Low by Category Report may not reconcile with the Summary of Revenues, Expenses and Net Results as some accounts need to be reflected in former.

MILLION AIR FBO OPERATIONS

Revenues derived from the sale of JetA and AvGas fuels is the largest contributor of FBO revenue. Below are the fuel sold in gallons for both JetA and AvGas:

	202	2023 Current Year versus					
	2023	2023 2022 2022 20					
	Budget	Month	YTD	Prev.			
				2 Mo.			
JetA (gals)	(15.3%)	(0.1%)	(1.0%)	(8.4%)			
AvGas (gals)	67.5	(8.3)	15.1	25.9			

FBO Summary of Revenues, Expenses and Net results are shown on Page 7.

The FBO had operating profits of \$203K and \$1,864K, for the month and year-to-date, respectively, both favorable as compared to the budget.

Monthly FBO operating revenues were unfavorable to budget by approximately \$5K. Monthly FBO COGS (cost of goods sold-fuel) compared to budget were favorable by approximately \$113K. Monthly FBO operating expenses compared to budget were favorable by approximately \$9K.

YTD FBO operating revenues were favorable to budget by approximately \$894K, due in large part to Deicing Services. YTD FBO COGS (cost of goods sold-fuel) compared to budget were favorable by approximately \$9K. YTD FBO operating expenses compared to budget were favorable by approximately \$235K.

PASSENGER AIRLINE SCHEDULES

Weekly Passenger Airline schedule flight changes over the past months are as follows:

		Begin	+	-	End
Jan21	(week #21-03)	172	-	(30)	142
Feb21	(week #21-08)	131	12	(1)	142
Mar21	(week #21-12)	142	24	(8)	158
Apr21	(week #21-16)	158	43	(9)	192
May21	(week #21-21)	192	74	(3)	263
Jun21	(week #21-25)	263	21	(44)	240
Jul21	(week #21-29)	240	14	(5)	249
Aug21	(week #21-34)	249	24	(2)	271
Sep21	(week #21-38)	271	13	(18)	266
Oct21	(week #21-42)	266	19	(18)	267
Nov21	(week#21-46)	267	22	(34)	255
Dec21	(week#21-50)	255	7	(19)	243
Jan22	(week#22-04)	243	27	(27)	243
Feb22	(week#22-08)	243	11	(6)	248
Mar22	(week#22-13)	248	28	(11)	265
Apr22	(week#22-17)	265	48	(5)	308
May22	(week#22-21)	308	9	(25)	292
Jun22	(week#22-26)	288	22	(14)	300
Jul22	(week#22-31)	300	27	(6)	321
Aug22	(week#22-35)	321	7	(18)	310
Sep22	(week#22-39)	310	-	(40)	270
Oct22	(week#22-44)	270	13	(6)	277
Nov22	(week#22-48)	277	4	(38)	243
Dec22	(week#22-52)	243	26	(4)	265
Jan23	(week#23-04	265	19	(15)	269
Feb23	(week#2308)	269	36	(3)	302
Mar23	(week#2312)	302	8	(13)	297
Apr23	(week#2316)	297	12	(9)	300
May23	(week#2321)	300	6	(16)	290
Jun23	(week#2325)	290	16	(28)	278
Jul23	(week#2330)	278	28	-	306
Aug23	(week#2334)	306	2	(9)	299

PROJECTIONS

2022 and 2023 enplanement projections are as follows:

	2023	2024
Jan 2023	1,400,000	1,450,000
Feb2023	1,400,000	1,450,000
Mar 2023	1,400,000	1,450,000
Apr 2023	1,375,000	1,450,000
May2023	1,350,000	1,450,000
Jun 2023	1,340,000	1,400,000
Jul 2023	1,340,000	1,400,000
Aug 2023	-	-
Sep 2023	-	-
Oct 2023	-	-
Nov 2023	-	-
Dec2023	-	-

BOND RATINGS

Fitch

Apr21	Moody's	A3	Stable
Jul22	Moody's	A2	Stable
Mar20	S&P Global Ratings	A-	Negative
Apr21	S&P Global Ratings	A-	Stable
Aug22	S&P Global Ratings	A	Stable

Not Rated

FULL TIME FILLED POSITIONS

Workforce consists of the following Full-Time Filled positions:

	<u>Begin</u>	+	-	End
Mar 2022	173	2	(5)	170
Apr 2022	170	3	(2)	171
May 2022	171	7	(3)	175
Jun 2022	175	4	(2)	177
Jul 2022	173	-	(3)*	174
Aug 2022	174	8	(1)	181
Sep 2022	181	5	(3)	183
Oct 2022	187 ⁽¹⁾	6	(10)	184
Thru Week 50	184	-	(3)	181
Thru Week 23-02	181	-	(2)	179
Thru Week 23-06	179	-	-	181
Thru Week 23-10	181	4	(1)	184
Thru Week 23-18	184	13	11	186
Thru Week 23-22	186	5	3	188
Thru Week 23-33	188	2	5	185

^{(1) 4} position adjustment

COMPARISON WITH NATIONAL

Comparison of enplanement and cargo levels with the North American (NAM) amounts as provided by ACI-NA are as follows:

Enplanements

	Mont	h YOY%	YTD	YOY%	12YE	YOY%
	NAM	ALB	NAM	ALB	NAM	ALB
Mar21	7.4	(20.9)	(45.8)	(63.5)	(66.5)	(77.1)
Apr21	*	*	(20.6)	(41.5)	(58.0)	(70.2)
May21	*	*	5.2	(18.4)	(47.7)	(62.0)
Jun21	*	*	27.6	0.6	(36.0)	(53.3)
Jul21	*	*	44.7	23.1	(22.3)	(39.9)
Aug21	*	*	55.2	43.1	(7.5)	(22.3)
Sep21	*	*	61.2	56.7	6.8	(4.6)
Oct21	*	*	66.2	69.5	25.2	20.6
Nov21	*	*	71.4	79.8	46.9	49.8
Dec21	*	*	75.1	87.7	75.1	87.7
Jan22	90.6	188.4	90.6	188.4	104.6	137.3
Feb22	104.2	168.6	95.5	177.6	142.3	208.4
Mar22	65.5	117.1	81.9	149.3	148.5	237.6
Apr22	46.8	70.7	69.8	119.0	122.9	196.6
May22	31.8	38.4	59.9	93.6	101.2	161.5
Jun22	18.1	21.7	49.6	43.3	82.2	136.7
Jul22	7.8	15.1	40.3	61.0	65.5	107.1
Aug22	12.4	15.1	35.6	51.7	54.5	83.7
Sep22	18.5	10.6	33.4	31.4	47.4	21.8
Oct22	13.8	4.9	30.9	39.8	40.0	
Nov22	8.4	3.3	28.5	35.7	32.8	41.6
Dec22	5.8	(0.4)	26.2	32.2	26.2	32.2
Jan23	26.8		26.8		23.8	
Feb23	17.5	15.7	22.6	18.4	20.6	18.9
Mar23	9.7	0.6	17.5	13.6	17.0	17.0
Apr23	7.1	(2.7)	14.4	8.7	14.1	12.1
May23	7.1	2.2	12.7	7.2	12.2	9.5

^{*} Percentage reflects a meaningless amount due to the reduced number of enplanements in April 2020.

	Month '	YOY% ALB	YTD Y NAM	<u>OY%</u>	12YE Y	YOY% ALB
Cargo (
Mar21 Apr21* May21 Jun21 Jul21 Aug21 Sep21 Oct21 Jan22 Feb22 Mar22 Apr22 Jun22 Jun22 Jul22 Aug22 Sep22 Oct22 Nov22 Dec22 Jan23 Feb23 Mar23 Apr23 May23 ** adjus*	16.2 5.2 2.3 (0.8) 4.4 (3.8 ((0.5) (4.1 0.4 (7.3) (3.3 ((6.7) ((6.3) ((5.5) ((1.1) ((2.5) ((3.4) ((9.2) ((7.7) ((8.5) ((11.0) ((2.5) (6.6) 10.6) 0.7 (2.1) 14.3) 0.3) 8.5) 24.2) 18.7) 6.8) 14.5) 0.1) 2.3) 5.6) 0.8) 3.0) (7.7) 10.3)	(2.5) (1.8) (3.3) (3.9) (3.7) (4.0) (3.7) (3.5)	ALB 16.2 21.0 19.0 15.9 13.6 11.6 9.3 7.0 6.5 5.5 (14.3) (8.0) (8.2) (12.8) (14.1) (14.6) (13.0) (11.5) (11.7) (10.0) (9.2) (8.5) (7.7) (9.4) (6.2) (5.2) (3.2)	NAM 10.1 11.1 11.5 10.5 9.5 9.4 8.4 7.6 7.5 5.8 4.1 4.0 2.6 0.5 (0.4) (0.8) (1.3) (1.7) (2.3) (2.8) (3.4) (4.2) (5.0) (5.8) (6.0) (5.7)	ALB 10.1 12.4 13.2 12.4 11.2 10.9 8.5 6.6 6.2 5.5 3.3 2.6 0.1 (4.6) (7.1) (7.8) (9.1) (9.5) (8.3) (8.4) (8.5) (8.1) (6.1) (4.1)

^{*}adjustment

Albany County Airport Authority Statements of Net Position

	Unaudited July 31, 2023	Unaudited July 31, 2022
<u>ASSETS</u>		
CURRENT ASSETS		
Unrestricted Assets		
Cash and cash equivalents	\$ 7,558,833	
Development Fund	17,083,938	
Accounts Receivable - net	1,002,833	
Lease Receivable	2,683,477	, ,
Prepaid Expenses	538,224	
Total Unrestricted Assets	28,867,305	37,974,877
Restricted Assets		
Operating and Renewal Reserves	7,295,112	8,305,220
CFC Funds	450,263	
Capital Funds	8,234,640	,
PFC Funds	9,037,115	
Revenue Bond Funds	11,795,889	
FAA Restricted Funds	204,164	
Concession Improvement Funds	700,220	· · · · · · · · · · · · · · · · · · ·
Total Restricted Assets	37,717,403	40,742,439
		,,
Total Current Assets	66,584,708	78,717,316
NON-CURRENT ASSETS		
Capital Assets	278,543,616	275,424,211
Lease Receivable	20,212,167	18,404,031
Prepaid Expenses	209,668	
Total Non-Current Assets	298,965,451	294,022,474
Total Assets	365,550,159	372,739,790
DEFERRED OUTFLOWS OF RESOURCES		
	1 244 050	050 200
Refunding OPEB Expenses	1,344,959	· · · · · · · · · · · · · · · · · · ·
Pension Expenses	391,588 1,136,675	
Total Deferred Outflows of Resources	2,873,222	
	368,423,381	375,773,285
TOTAL ASSETS AND DEFERRED OUTFLOWS	300,423,301	373,773,203
LIABILITIES AND NET ASSETS		
CURRENT LIABILITIES		
Payable from Unrestriced Assets	2,583,088	2,874,244
Payable from Restricted Assets	12,820,199	
Total Current Liabilities	15,403,287	16,364,926
Total Guiterit Elabilities	10,400,201	10,304,320
NON-CURRENT LIABILITIES		
Bonds and other debt obligations	68,233,168	59,817,198
Net OPEB Liability	5,793,988	
Net Pension Liability - proportionate share	177,133	
Total Non-Current Liabilities	74,204,289	
Total Liabilities	89,607,576	82,178,781
DEFENDED INC. OWO OF DECOUDOES		
DEFERRED INFLOWS OF RESOURCES	750 750	056 000
Concession Improvement Funds	750,750	
OPEB Expenses Pension Expenses	1,156,601 1,093,887	
Leases	22,400,114	
Total Deferred Inflows of Resources	25,401,352	
Total Deferred filliows of Resources	20,401,002	20,000,400
NET POSITION		
Invested in Capital Assets, net of Related Debt	210,218,783	215,423,845
Restricted	25,633,609	
Unrestricted	17,562,061	26,893,505
Net Position	253,414,453	269,995,021
TOTAL LIABILITES, DEFERRED INFLOWS AND	¢ 260 402 004	¢ 275 770 005
NET POSITION	\$ 368,423,381	\$ 375,773,285

Albany County Airport Authority 2023 Summary of Revenues, Expenses and Net Results For the seven months ended July 31, 2023

		Current Mon	th		Year to Date	
	2023	2022	2023	2023	2022	2023
	Budget	Actual	Actual	Budget	Actual	Actual
AIRPORT OPERATING REVENUES						
Airline	\$ 953,5	95 \$ 1,142,62	1 \$ 1,330,522	\$ 6,675,168	\$ 7,591,799	\$ 9,063,343
Non-Airline	2,527,9	70 2,831,21	1 3,246,686	17,695,787	17,833,597	18,986,919
Total Revenues	3,481,5	65 3,973,83	2 4,577,208	24,370,955	25,425,396	28,050,262
AIRPORT OPERATING EXPENSES	000			0740040	5 007 040	0.004.400
Personal Services	962,8	,	,	6,740,216	5,837,218	6,094,193
Employee Benefits Utilities & Communications	493,4 201,4			3,454,119 1,410,239	2,884,308 1,525,165	3,125,246 1,671,816
Purchased Services	550,8			3,855,886	3,056,038	3,413,551
Material & Supplies	499,1			3,493,782	3,177,037	2,756,310
Office	89,5			626,896	385,361	405,135
Administration	82,3			576,605	545,888	653,039
Non-Capital Equipment	63,6			445,375	109,978	287,639
Total Expenses	2.943.3			20,603,118	17,520,993	18,406,929
rotal Exponed	2,010,0	2,001,00	2,101,012	20,000,110	11,020,000	10,100,020
AIRPORT OPERATING RESULTS	538,2	61 1,412,17	0 2,122,566	3,767,837	7,904,403	9,643,333
FBO OPERATING RESULTS	103,6	63 334,07	1 202,602	725,639	1,689,473	1,863,905
TOTAL OPERATING RESULTS	641,9	24 1,746,24	1 2,325,168	4,493,476	9,593,876	11,507,238
OTHER REVENUES (EXPENSES)						
Interest Earnings	117,1	19 30,72	9 155,648	819,835	71,771	920,776
Passenger Facility Charges	374,9			2,624,942	2,123,569	2,124,192
ACAA Debt Service	(835,2					(5,846,554)
Grant Income	435,8	, ,		3,051,100	80,560	4,327,033
Insurance Recoveries			-	-	-	335,000
Improvement Charges		30,70	0 30,700	<u> </u>	214,900	214,900
Total Other						
Revenues(Expenses)	92,7	60 (458,44	2) 625,888	649,336	(3,354,326)	2,075,347
INCOME/(LOSS) BEFORE CAPITAL						
CONTRIBUTIONS	734,6	84 1,287,79	9 2,951,056	5,142,812	6,239,550	13,582,585
AIRLINE INCENTIVES	(33,3	33) (20,67	8) (33,275)	(233,333)	(141,552)	(204,641)
CAPITAL CONTRIBUTIONS		-	(391,734)	<u> </u>	134,828	4,747,658
INCREASE (DECREASE) IN NET POS	SITION \$ 701,3	51 \$ 1,267,12	1 \$ 2,526,047	\$ 4,909,479	6,232,826	18,125,602
NET POSITION, BEGINNING OF PER	IOD				247,181,627	251,869,419
NET POSITION, END OF PERIOD					\$ 253,414,453	\$ 269,995,021
DECONCIATION TO AIRLINE FUNDS	DEMAINING.			-		
RECONCIATION TO AIRLINE FUNDS						
NET RESULTS BEFORE RESERVES	734,6			5,142,812	6,239,550	13,582,585
Less: Capital Improvements	(287,0	, ,	, ,	, ,	(1,925,000)	(2,009,501)
Less: Reserve Requirements	(71,4	43) (43,78	9) (71,443)	(500,099)	(306,523)	(500,099)
NET RESULTS	376,1	70 969,01	0 2,592,542	2,633,212	4,008,027	11,072,985
Revenue Sharing:						
Transfer to/from Airlines (50%)	188,0			1,316,606	2,004,014	5,536,493
Authority Share (50%)	188,0			1,316,606	2,004,014	5,536,493
Less: Airline Incentives	(33,3				(141,552)	(204,641)
Net Authority Share	\$ 154,7	52 \$ 463,82	7 \$ 1,262,996	\$ 1,083,273	\$ 1,862,462	\$ 5,331,852

Albany County Airport Authority Operating Revenues For the seven months ended July 31, 2023

		Current Month			Year to Date	
	2023	2022	2023	2023	2022	2023
	Budget	Actual	Actual	Budget	Actual	Actual
AIRLINE REVENUES						
COMMERCIAL						
Landing Fees-Signatory	\$ 467,201	\$ 503,757	\$ 591,043	\$ 3,270,408	\$ 2,944,896	\$ 3,647,804
Landing Fees-Non Signatory	5,230	0	0	36,610	0	0
Airline Apron Fees	72,926	65,412	69,361	510,483	457,886	485,524
Glycol Disposal Fee	25,120	0	0	175,837	172,817	232,118
CARGO						
Landing Fees-Signatory	0	47,344	52,150	0	330,904	388,349
Landing Fees-Non Signatory	0	3,736	2,657	0	25,405	22,495
TERMINAL	50.000	40.040	50.000	445 700	000.070	445 700
Loading Bridges	59,389	48,040	59,389	415,726	336,279	415,726
Space Rental	322,979	473,853 479	552,108	2,260,853	3,316,971 6,640	3,864,759
Non-Signatory Per Turn Fee TOTAL AIRLINE REVENUES	953,595	1,142,621	3,813 1,330,522	5,250 6,675,168	7,591,799	6,567 9,063,343
TOTAL AIRLINE REVENUES	955,595	1,142,021	1,330,322	0,073,100	7,591,799	9,003,343
NON-AIRLINE REVENUES						
AIRFIELD						
Tenant Maintenance	2,500	158	3,069	17,500	47,989	25,560
Total Airfield	2,500	158	3,069	17,500	47,989	25,560
TERMINAL	2.25		. =			
Utility Reimbursement	2,000	2,210	2,710	14,000	19,120	21,508
Tenant Maintenance	1,713	0	10.051	11,993	197 903	4,150
Space Rent - Non Airline	73,160 0	69,634 0	18,851 47,130	512,118 0	487,803 0	132,566
Space Rent - Fixed Non Airline Food & Beverage	83,125	118,566	150,967	581,875	657,609	329,907 746,567
Retail	73,625	101,740	142,330	515,375	504,364	593,097
Advertising	9,050	0 0	142,550	63,350	54,397	095,097
ATM	1,650	1,963	2,112	11,550	9,238	12,192
Operating Permits	18,300	7,403	54,397	128,100	171,468	205,297
Vending Machines	2,328	2,503	4,006	16,293	13,763	11,567
Baggage Cart Rentals	1,306	1,873	1,854	9,144	8,824	8,462
Total Terminal	266,257	305,894	424,356	1,863,797	1,926,587	2,065,312
GROUND TRANSPORTATION	4 000 005	1 100 510	4 000 000	0.005.004	0.454.540	10.007.100
Parking	1,329,295	1,186,548	1,282,893	9,305,064	9,451,518	10,237,166
Rental Cars Access Fees	427,500 17,136	825,892 10,374	1,014,574 23,064	2,992,500 119,950	3,113,153 96,963	3,249,177 112,871
TNCs	20,188	27,479	65,862	141,313	139,035	193,258
Garage Space Rent	8,376	8,445	6,911	58,633	59,117	48,378
Garage Kiosk Rent	0,070	0,110	1,800	0	00,117	12,600
Total Ground Transportation	1,802,494	2,058,739	2,395,104	12,617,460	12,859,785	13,853,451
OTHER AIRPORT						
Telephone System - Tenants	3,496	4,480	4,225	24,469	31,323	30,771
Building Rental	11,686	6,349	6,475	81,804	74,688	71,155
Control Tower Rental	67,983	55,481	61,595	475,884	388,369	449,167
Air Cargo Facility	43,750	42,376	44,509	306,250	283,649	301,484
State Executive Hangar	103,924 10,937	103,924	103,924	727,465 76,562	727,465	727,465
T Hangars Tie Downs	241	11,496 248	15,676 132	1,687	78,623 1,738	91,570 1,645
AV Gas Fuel Sales	0	0	0	0	140	1,043
Industrial Park	44,617	51,042	51,143	312,316	338,069	323,743
Land Rental	36,640	48,504	43,844	256,481	337,111	290,978
Eclipse Hangar	25,141	25,141	26,157	175,989	175,989	183,099
Hangar Rental	82,332	46,812	48,633	576,323	325,534	343,466
Antenna Space Rental	0	0	6,827	0	0	47,788
Internet and Cable Access	775	775	335	5,425	3,425	2,985
Fingerprinting	2,083	3,086	2,204	14,583	21,879	19,606
Tenant Maintenance	167	0	574	1,167	0	574
Ebay/Scrap/Equipment Sales	417	7,065	20	2,917	8,582	937
Utility Reimbursement	13,750	9,012	7,500	96,250	120,845	119,192
Reimb of Property Taxes Other	2,113	0 50 630	0 384	14,792	14,339 67,468	26,819 10,153
	6,667 456 718	50,630		<u>46,667</u> 3,197,029	67,468 2,999,236	10,153
Total Other Airport	456,718	466,421	424,156	3, 197,029	2,999,236	3,042,597
TOTAL NON AIRLINE REVENUES	2,527,970	2,831,211	3,246,686	17 605 797	17 833 507	18,986,919
TOTAL NON AIRLINE REVENUES TOTAL REVENUES	\$ 3,481,565	\$ 3,973,832	\$ 4,577,208	17,695,787 \$ 24,370,955	17,833,597 \$ 25,425,396	\$ 28,050,262
TO THE NEVEROLO	Ψ 3,401,303	ψ 0,910,002	Ψ 7,011,200	Ψ 24,010,900	ψ 20, 1 20,030	Ψ 20,000,202

Albany County Airport Authority FBO Results For the seven months ended July 31, 2023

		Current Month			Year to Date	
	2023	2022	2023	2023	2022	2023
DEVENUE	Budget	Actual	Actual	Budget	Actual	Actual
REVENUES						
Retail Fuel	ф <u>гог</u> 000	ф 747. Г40.	ф C47.007	ф 2.525.000	Ф 4004004	Ф 2.440.504
Jet A Fuel Sales	\$ 505,000	\$ 747,513		\$ 3,535,000		\$ 3,448,504
AvGas Fuel Sales	21,233	58,176	45,382	148,633	241,555	244,013
Commercial AvGas Fuel Sales	1,750	1,010	•	12,250	10,542	10,595
Auto & Diesel Fuel Sales	19,583	15,905		137,083	162,140	149,939
Retail Fuel Sales	547,567	822,605	678,786	3,832,967	4,499,171	3,853,050
Into Plane Fees	45,000	68,705	•	315,000	417,725	434,275
Fuel Farm Fees	57,625	89,830	80,500	403,375	505,356	498,681
General Aviation Landing Fees	25,000	32,202	36,315	175,000	175,650	222,448
Aircraft Parking Fees	42,298	48,874	48,133	296,084	296,084	329,780
Deicing Services	180,254	0	0	1,261,779	1,053,702	1,887,685
FBO Properties	44,913	46,380	25,596	314,391	245,517	209,762
FBO Services	8,750	6,490	8,263	61,250	58,555	118,383
TOTAL REVENUES	951,406	1,115,085	946,852	6,659,845	7,251,761	7,554,064
COST OF SALES						
Fuel Costs - Jet A	274,167	385,494	307,484	1,919,167	2,166,016	1,755,595
Fuel Discounts - Jet A	33,333	15,643	•	233,333	134,199	97,370
Fuel Costs - SAF	0	0	0	0	0	0
Fuel Costs - AvGas	15,102	46,506	34,278	105,712	178,940	190,605
Fuel Discounts - AvGas	370	1,114	•	2,587	4,869	6,511
Fuel Costs - Commercial AvGas	1,250	944	1,725	8,750	8,407	8,837
Fuel Costs - Auto & Diesel	10,000	26,225	•	70,000	134,149	118,206
Total Fuel Costs	334,221	475,927	375,666	2,339,549	2,626,580	2,177,124
Deicing Costs - Type I & IV	153,998	0	0	1,077,987	691,288	1,211,712
Customs Garbage, Oil & Other	375	0		2,625	0	21,849
Total Cost of Sales	488,594	475,927		3,420,160	3,317,868	3,410,686
Net Operating	462,812	639,158		3,239,685	3,933,893	4,143,378
04750000						
CATEGORY						
Personal Services	454.044	100 0 10	4.47.004	4 057 404	000 100	040 440
Salaries	151,014	132,242	147,691	1,057,101	802,128	942,119
Overtime	17,116	16,695		119,814	93,637	157,650
Total Personal Services	168,131	148,937		1,176,915	895,765	1,099,770
Employee Benefits	59,282	34,565		414,975	269,739	296,118
Utilities & Communications	6,782	8,703		47,476	71,604	71,359
Purchased Services	51,764	25,643	47,251	362,348	297,127	260,405
Materials & Supplies	0.004	00.704	44.400	05.007	000.450	70.070
Buildings	9,384	38,784		65,687	206,152	73,076
Grounds	3,167	1,075		22,167	3,213	6,722
Vehicles	39,058	14,672		273,403	249,567	250,939
Total Materials & Supplies	51,608	54,530		361,257	458,932	330,737
Admistrative Expenses	13,497	32,709		94,482	228,669	204,835
Non-Capital Equipment	8,085	0		56,594	22,586	16,250
TOTAL EXPENSES	359,149	305,087	368,585	2,514,046	2,244,420	2,279,474
FBO Net Direct Cost	\$ 103,663	\$ 334,071	\$ 202,602	\$ 725,639	\$ 1,689,473	\$ 1,863,905

ALBANY COUNTY AIRPORT AUTHORITY Airport and FBO Operating Variances YTD Budget vs. Actual

For the 7 month peridod ending July 31, 2023

			Budget	Actual	Variance
Air	port Op	erating Revenue			
31	03011	Long Term Parking	6,940,938	8,259,154	1,318,217
31	02051	Rental Car Concession	2,992,500	3,249,177	256,677
31 31	02052 01035		581,875 100,470	746,567 232,118	164,692 131,640
31	02062	Glycol Disposal Fee Operating Permits	100,479 109,800	205,297	95,497
31	02053	Retail Concession	515,375	593,097	77,722
31	03027	TNCs	121,125	193,258	72,133
31	03010	Short Term Parking	648,375	713,928	65,553
31 31	02010	Airline Space Rental	2,833,235	2,888,773	55,539 42,200
31	03024 01050	Off-Airport Parking Facilities Land Rental	47,500 256,481	89,800 290,978	42,300 34,497
31	03410	Reimbursement of Property Taxes	2,113	26,819	24,706
31	03405	Utility Reimbursements	96,250	119,192	22,942
31	03100	T-Hangar Rentals	76,562	91,570	15,008
31	03500	Tenant Maintenance	17,020	30,284	13,264
31 31	03300 03022	Industrial Park Hotels	312,316 4,875	323,743 15,600	11,427 10,725
31	02025	Utility Reimbursement	14,000	21,508	7,508
31	01075	Eclipse Hangar Rental	175,989	183,099	7,110
31	02100	Telephone - Monthly Service	24,469	29,776	5,308
31	09001	Fingerprinting	14,583	19,606	5,022
31 31	02030 03021	Non Signatory Per Turn Fee Limousines	3,000 4,703	6,567 6,809	3,567 2,107
31	02105	Telephone - Monthly Usage	4,703	995	2,107 995
31	02064	ATM Income	11,550	12,192	642
31	02012	Baggage Claim Room	975,986	975,986	0
31	01071	Hangar Maintenance NYS Executive	72,333	72,333	0
31	02011	Rental of Boarding Bridges	415,726	415,726	0
31 31	03200 02056	Tie Downs Vending Machine Concession	1,687 11,638	1,645 11,567	(41) (71)
31	09008	Ebay/Scrap/Equipment Sales	1,250	937	(313)
31	02057	Baggage Cart Concession	9,144	8,462	(682)
31	02063	Internet & Cable Access	5,425	2,985	(2,440)
31	01065	NE Quad Cargo Facility	306,250	301,484	(4,766)
31 31	01010 03040	Landing Fees - Commercial/Signatc	3,657,500	3,647,804	(9,696)
31	01060	Garage Space Rent Building Rental	58,633 81,804	48,378 71,155	(10,256) (10,649)
31	03020	Contract Taxi	17,112	663	(16,449)
31	03014	Employee Parking	53,252	30,185	(23,067)
31	01021	Apron Parking Fees - Commercial	510,483	485,524	(24,959)
31	01055	Control Tower Rental	475,884	449,167	(26,717)
31 31	09005 01070	Miscelleneous Income Hanger Rental NYS Executive Hanç	46,667 1,231,455	10,153 998,598	(36,513)
31	02020	Non-Airline Space Rental	512,118	132,566	(232,857) (379,552)
31	03013	Economy Parking	1,662,500	1,233,623	(428,877)
		, ,	26,011,957	27,248,848	1,236,891
FB	O Opera	ating Revenue			
31	01540	Deicing Services-GA Retail	383,925	1,142,816	758,891
31	01541	Deicing Type I - Consortium	244,350	534,263	289,913
31 31	01520 01511	Into Plane Revenues AvGas Fuel Sales	315,000 148,633	434,275	119,275
31	01511	Fuel Farm Revenues	403,375	244,013 498,681	95,380 95,306
31	01542	Deicing Type IV - Sprayed	20,987	98,473	77,486
31	01550	Customer Services	61,250	118,383	57,133
31	01543	Deicing Type IV - Consortium	56,450	112,132	55,682
31	01530	GA Landing Fees	175,000	222,448	47,448
31 31	01535 01513	GA Parking Fees Diesel Fuel Sales	296,084 87,500	329,780 102,334	33,696 14,834
31	01513	AvGas Fuel Sales-Commercial	10,500	102,534	14,634 95
31	01512	Auto Gas Fuel Sales	49,583	47,605	(1,978)
31	01510	Jet A Fuel Sales	3,535,000	3,448,504	(86,496)
31	01545	Properties	314,391	209,762	(104,629)
			6,102,029	7,554,064	1,452,035
			32,113,986	34,802,912	2,688,926

ALBANY COUNTY AIRPORT AUTHORITY Airport and FBO Operating Approximate Variances YTD Budget vs. Actual

For the 5 month peridod ending July 31, 2023

			Budget	Actual	Variance
-	-	ating Expenses			
	ries Exp				
34	11000	Salaries	6,105,877	5,446,391	659,486
34	11005	Part Time/Seasaonal Salaries	116,700	66,254	50,446
34	12020	Overtime 2.0	18,127	41,174	(23,047)
34	12010	Overtime 1.5	355,648	538,144	(182,496)
Othe	er Emplo	vee Expenses	6,596,352	6,091,963	504,389
35	26030	Workers Compensation	362,758	230,192	132,567
35	22000	Health Insurance	1,805,000	1,744,724	60,276
35	26020	Unemployment Insurance	105,483	46,392	59,091
35	21000	Social Security	493,027	437,878	55,148
35	25000	Uniforms & Laundry	33,702	17,114	16,588
35	23000	Health Insurance - AFLAC	3,791	3,505	286
35	22105	Other Post Employment Benefits (O	101,847	101,847	0
35	24010	Employee EAP Program	81	613	(532)
35	22200	Dental Insurance	22,215	23,283	(1,068)
35	25005	Uniform Purchases	14,728	15,938	(1,210)
35	22300	Health Insurance - Vision	4,036	5,880	(1,844)
35	24000	Medical Exams/Abstracts	9,583	12,823	(3,240)
35	29001	Retirement	154,078	170,829	(16,752)
35	29000	NYS Retirement	187,430	207,973	(20,543)
35	26010	Disability Insurance	71,621	106,255	(34,634)
1 14:11	tion		3,369,379	3,125,246	244,133
<u>Utili</u>		Tolonhono Donoiro	14 004	0.754	40 400
36 36	36020 36032	Telephone Repairs Internet Access	14,884	2,751 33,740	12,133
36	36032	Telephone-Cellular	43,225 32,400	23,182	9,485 9,218
36	36010	Telephone Charges-Local	9,800	6,497	3,303
36	36016	Telephones-Monthly Usage	1,750	10	1,740
36	36060	Cable Television	2,660	1,673	987
36	36011	Telephone Charges-Long Distance	750	249	501
36	36012	Telephone - Sheriff	2,392	2,348	44
36	36015	Telephones-Monthly Service	8,654	9,805	(1,151)
36	34000	Sewer	7,625	38,429	(30,804)
36	35000	Water	8,046	55,435	(47,389)
36	33000	Natural Gas	139,023	192,017	(52,994)
36	31000	Electric	1,025,646	1,299,693	(274,047)
Dur	shood S	· amiliana	1,296,854	1,665,830	(368,976)
37	<u>chased S</u> 44000	Public Safety	1 606 140	1 542 004	142.055
37	49060	Code Enforcement	1,686,149 58,100	1,543,094	143,055 79,611
37	49020	Engineering Services	33,333	(21,511) 1,589	31,744
37	46010	Public Relations	58,333	28,120	30,213
37	46012	Artistic Exhibits	59,310	35,304	24,007
37	41010	Financial Services	83,333	65,609	17,725
37	42060	Property Insurance	171,041	156,006	15,034
37	46020	Passenger Info Booth	88,158	74,884	13,274
37	46015	Advertising	12,500	3,750	8,750
37	42041	Environmental Liability	27,669	20,738	6,932
37	43000	Legal Services	12,500	8,979	3,521
37	42080	Cyber Liability Insurance	31,015	29,187	1,828
37	42070	Public Official Liability	26,393	25,113	1,280
37	42090	Fiduciary Liability	465	0	465
37	42065	Crime Insurance	4,714	4,755	(41)
37	44010	Armored Car Service	2,541	2,784	(243)
37	42020	Automotive Insurance	45,925	46,657	(732)
37	47010	GIS Services	4,000	4,994	(994)
37	42075	Violent and Malicious Acts	7,054	9,316	(2,262)
37	42093	Agency Fee	26,250	31,718	(5,468)
37	42010	Airport Liability Insurance	70,677	78,390	(7,713)
37	42095	Insurance Claims	2,083	10,705	(8,622)
37	45010	Refuse Removal Services	41,325	52,188	(10,863)
37 37	44030	Employee Shuttle Service	1,042	12,500	(11,458)
37 37	49015 49040	Consultant Professional Management	28,000 247,917	44,094 285 417	(16,094) (37,500)
31	+3040	i ioiessionai management	241,811	285,417	(37,500)

			Budget	Actual	Variance Page 10
37	45000	Janitorial Services	425,514	473,257	(47,743)
37	47000	Special Studies	11,667	68,800	(57,133)
37	44005	Perimeter Security	127,040	278,552	(151,512)
Mate	erial & Su	upplies	3,394,048	3,374,988	19,059
38	52060	Building Maintenance	434,167	252,613	181,554
38	52051	Control Tower Maintenance	324,333	155,893	168,441
38	52033	HVAC	154,292	81,892	72,399
38 38	52062 52012	Janitorial Supplies Card Access System	150,280 73,000	98,070 36,668	52,209 36,332
38	52035	Plumbing Repairs & Supplies	52,750	24,829	27,921
38	52050	US Customs	28,350	555	27,795
38	54021	Vehicle Repair & Maintenance	49,000	22,251	26,749
38 38	52013 51011	CCTV Repair Airfield Lighting	25,000 58,333	12,256 45,643	12,744 12,691
38	52037	Pest Control	33,906	22,209	11,697
38	54015	CNG Fuel	13,417	4,036	9,380
38	54040	Heavy Equipment Maintenance	35,000	27,902	7,098
38 38	52090 53030	Flight Information Displays Pavement Repairs	7,308	266 18,367	7,043 6,633
38	54011	Diesel Fuel	25,000 89,833	83,905	5,929
38	54045	ARFF Vehicle Repair & Maintenanc	10,500	7,443	3,057
38	51030	EMS Supplies	5,200	2,477	2,723
38	52014	Key Access System	2,750	1,214	1,536
38 38	51010 52080	Fencing Sign Expense	750 542	65 225	685 316
38	53041	Traffic Light Repairs	1,000	840	160
38	52041	Fire Equipment Testing	1,641	1,590	51
38	52063	Window Washing	27,217	27,169	47
38 38	53085 53051	Land Lease NYS Police Hangar Maintenance	9,004 72,917	9,004 73,118	0 (201)
38	51055	Water District Charges	14,583	14,810	(227)
38	53060	Dump Fees - Landfill	2,167	2,418	(252)
38	52071	ID Tags	15,000	15,489	(489)
38	51031	ARFF Supplies	44,781	45,433	(652)
38 38	54022 52020	Vehicle Communication Equipment Baggage System	1,967 18,750	2,876 19,824	(910) (1,074)
38	51032	Hazardous Material Supplies	1,250	2,780	(1,530)
38	53040	Sign Expense	3,250	5,189	(1,939)
38	51054	Sewer District Charges	2,625	5,000	(2,375)
38 38	54060 54030	Mower Repair & Maintenance General Equipment Repair & Mainte	8,167 42,083	12,129 46,461	(3,962) (4,378)
38	52036	Automatic Door Repairs & Supplies	1,333	6,232	(4,899)
38	52034	Roof	6,167	11,230	(5,063)
38	52040	Fire Equipment Services	2,883	8,342	(5,460)
38 38	52032 51016	Elevator Repair & Supplies Runway Painting	67,083 3,750	72,831 10,400	(5,748) (6,650)
38	51052	Wastewater Conveyance	625	7,500	(6,875)
38	52059	Storage Space Rental	3,750	11,084	(7,334)
38	53071	Wildlife Hazard Management	14,583	23,241	(8,657)
38 38	54012 51017	Oil / Grease Airfield Shop Supplies	9,792 13,125	18,459 22,080	(8,667) (8,955)
38	54070	Vehicle Shop Tools & Supplies	26,250	36,985	(10,735)
38	54010	Gasoline	46,667	66,983	(20,316)
38	54013	Vehicle/Equipment Tires	11,333	34,722	(23,388)
38 38	51057 53090	System Maintenance & Repairs T-Hangar Maintenance	116,667 5,542	141,626 31,913	(24,960) (26,371)
38	52031	Electrical Repairs & Supplies	131,125	164,901	(33,776)
38	52010	Alarm & PA Systems	40,958	82,109	(41,151)
38	54050	Snow Equipment Repair & Maintena	45,000	90,135	(45,135)
38 38	51019 51015	Snow Removal Supplies Apron Maintenance	102,496 14,750	151,677 64,653	(49,180) (49,903)
38	51013	Electric	58,333	110,141	(51,808)
38	53048	Snow Removal Supplies	5,500	62,178	(56,678)
38	53010	Landscaping	48,542	111,668	(63,127)
38	53050	Snow Removal Contract Svces	96,333	184,549	(88,215)
Offi	ce/Admin	uistration_	2,712,699	2,708,550	4,150
39	55015	Hardware/Software Maint Support	295,946	265,029	30,916
39	66010	Training / Travel	57,312	45,225	12,087
39	55070	Payroll Services	24,792	19,211	5,580
39	66013	Function Refreshments	7,500 5,350	2,893	4,607
39 39	55040 55014	Postage Computer Systems	5,250 21,692	1,915 19,998	3,335 1,694
39	66012	Authority Management Travel & Edu	13,767	12,368	1,399
39	55020	Office Furniture & Fixtures	2,583	1,740	843

			Budget	Actual	Variance Page 11
39	55012	Office Equipment Service Agreemer	4,393	3,804	589
39	55010	Office Equipment Rental	8,329	7,767	562
39	55030	Outside Printing Services	67	351	(284)
39	55050	Reference Materials	425	970	(545)
39	55060	Office Supplies	14,493	15,765	(1,273)
39	66020	Tuition Reimbursement	208	1,785	(1,577)
39	55032	Printing Outside Services	8,333	9,926	(1,592)
39	66062	Bank & Paying Agent Fees	1,750	6,035	(4,285)
39	66080	Airline Incentive Expenses	200,000	204,641	(4,641)
39	66030	Advertising - Public Meetings	11,833	17,731	(5,897)
39	66050	Property Taxes	3,167	11,089	(7,923)
39	66061	EZ Pass Fees	70,000	94,713	(24,713)
39	55016	Computer Equipment	23,773	57,707	(33,935)
39	66000	Dues & Subscriptions	28,553	76,452	(47,900)
39	66060	Credit Card Service Charges	320,833	383,190	(62,357)
			1,124,998	1,260,305	(135,308)
Non	-Capital	<u>Equipment</u>			
41	83000	Equipment	66,625	165,372	(98,747)
			66,625	165,372	(98,747)
			(18,560,954)	(18,392,254)	(168,701)

			Budget	Actual	Variance Page 12
		ng Expenses			1 agc 12
		d Sold (FBO)			
32	51101	Fuel Costs - Jet A	1,919,167	1,755,595	163,571
32	51102	Jet A Discounts	233,333	97,370	135,963
32	51108	Fuel Costs-AvGas Commercial	8,750	8,837	(87)
32 32	51125 51104	Oil AvGas Discounts	208 2,217	699 6,511	(491) (4,294)
32	51104	Fuel Costs - Diesel	70,000	77,802	(7,802)
32	51105	Fuel Costs - Auto Gas	0	40,404	(40,404)
32	51113	Deicing Type IV - Consortium	56,450	112,421	(55,971)
32	51112	Deicing Type IV - Sprayed	20,887	85,834	(64,948)
32	51103	Fuel Costs - AvGas	105,712	190,605	(84,893)
32	51110	Deicing Type I - Sprayed	294,306	451,216	(156,910)
32	51111	Deicing Type I - Constortium	244,350	562,242	(317,892)
Colo	wies Eve		2,955,380	3,389,536	(434,156)
<u>34</u>	ries Exp		1 0E7 101	042 440	11.4.000
34 34	11000 12010	Salaries Overtime 1.5	1,057,101 119,814	942,119 157,650	114,982
34	12010	Overtime 1.5		157,650	(37,836)
Othe	er Emplo	vee Expenses	1,176,915	1,099,770	77,145
35	22000	Health	284,043	171,961	112,081
35	26020	Unemployment Insurance	16,781	10,055	6,726
35	21000	Social Security	89,301	82,931	6,370
35	25000	Uniforms & Laundry	3,879	1,931	1,948
35	29001	Retirement	9,776	9,195	580
35	24000	Medical Exams	125	990	(865)
35	26010	NYS Disability	39	928	(889)
35	25005	Uniform Purchases	3,417	18,126	(14,710)
<u>Utili</u>	tios		407,360	296,118	111,243
36	36033	Wireless	1,667	1,848	(181)
36	36035	Radio Communications	34	426	(392)
36	35000	Water	167	1,824	(1,657)
36	36060	Cable Television	1,102	4,298	(3,196)
36	33000	Natural Gas	15,633	22,879	(7,246)
36	31000	Electric	22,233	38,452	(16,219)
			40,836	69,728	(28,892)
Purc	chased S				
37	42010	Airport Liability	45,171	0	45,171
37	42060	Property Insurance	22,750	13,501	9,249
37	46010	Public Relations	21,000	21,000	0
37	45010	Refuse Removal Services	1,325	2,494	(1,169)
37 37	42095 49040	Insurance Claims Professional Management	1,667 140,233	5,000 147,124	(3,333) (6,890)
37	42041	Environmental Liability	19,764	26,673	(6,909)
31	42041	Environmental Elability	251,910	215,791	36,119
Mate	erial & S			_10,101	33,113
38	54040	Heavy Equipment Maintenance	70,875	63,315	7,560
38	53078	Liquid Waste Disposal	9,500	6,442	3,058
38	54010	Gasoline	7,000	4,360	2,640
38	54031	Quality Control Equipment	583	369	215
38 38	54021	Vehicle Repair & Maintenance	83	78 600	(192)
38	52010 52032	Alarm & PA Systems Elevator Repairs & Supplies	417 1,750	2,773	(183) (1,023)
38	52032	HVAC	8,750	10,020	(1,270)
38	52034	Roof	875	2,251	(1,376)
38	52060	Building Maintenance	23,823	25,288	(1,465)
38	54070	Vehicle Shop Tools & Supplies	625	2,191	(1,566)
38	52063	Window Washing	172	2,797	(2,625)
38	54013	Vehicles/Equipment Tires	3,000	5,757	(2,757)
38	52035	Plumbing Repairs & Supplies	750	3,565	(2,815)
38	52062	Janitorial Supplies	4,500	10,468	(5,968)
38	52031	Electrical Repairs & Supplies	4,875	12,055	(7,180)
38	54011	Diesel Fuel	40,833	48,630	(7,797)
38	54030	General Equipment Repair/Maint	31,840	53,987	(22,147)
38	54075	Fuel Truck Lease	22,736	64,005	(41,269)
Offic	ce/Admir	nistration	232,988	318,949	(85,961)
39	55015	Hardware/Software Maint Agreemer	6,635	5,647	988
39	55014	Computer Systems	83	196	(113)
39	55060	Office Supplies	2,500	2,644	(144)
39	55012	Office Equipment Service Agreemer	125	497	(372)
39	55010	Office Equipment Rental	817	1,225	(408)

			Budget	Actual	Variance Page 13
39	55030	Printed Forms/Letterhead	50	639	(589)
39	55070	Payroll Services	9,500	13,443	(3,943)
39	66015	Incentives	17,500	23,698	(6,198)
39	66010	Training / Travel	667	8,709	(8,042)
39	66000	Dues & Subscriptions	2,867	17,348	(14,481)
39	66060	Credit Card Service Charges	37,333	130,917	(93,584)
			78,076	204,964	(126,888)
			(5,143,464)	(5,594,855)	451,391

Notes to Financial Statements

1. Accounting Basis

This financial information is presented for the purposes of comparing budget to actual results and for indicating generally how revenues and expenses have compared to budgeted revenues and expenses through on a monthly basis. The financial information presented herewith is prepared on the Albany County Airport Authority's budgetary basis of accounting.

This report includes preliminary operating and performance statistics, and financial forecasts based upon the budgetary basis of accounting estimates that involve uncertainties that could result in actual financial results differing materially from preliminary estimates.

2. Cash Reserves

2023 Operating Budget - Airport	\$35,719,629
2023 Operating Budget – FBO	10,172,924
	\$45.892.553

Monthly Operating Outflow (\$45,892,553/12) \$3,824,379

Months Operating Reserves Unrestricted ~ 8.92 months \$34,113,978/\$3,824,379

Months Operating and Renewal Reserves \$8,305,220/\$3,824,379 ~ 2.17 months

	Unrest.	Restr	Total
Jan21 Feb21 Mar21 Apr21 Jun21 Jun21 Jul21 Aug21 Sep21 Oct21 Nov21 Dec21 Jan22 Feb Mar Apr May Jun Jul Aug Sep Oct Nov Dec Jan23 Feb23 Mar23 Apr23 Mar23 Jun23 Jun23 Jun23 Jun23 Jun23 Jun23 Jun23 Jul23	5.30 5.22 5.263 5.299 5.598 5.992 6.119 6.551 6.93 7.653 8.23 7.49 6.749 7.363 8.94 8.94 8.94	2.0 2.0 2.1 2.1 2.1 2.1 2.1 2.1 2.0 2.0 2.0 2.0 2.0 2.0 2.1 2.1 2.1 2.1 2.1 2.1 2.1 2.1 2.0 2.0 2.0 2.0 2.0 2.0 2.0 2.0 2.1 2.1 2.1 2.1 2.1 2.1 2.1 2.1 2.1 2.1	7.30 7.22 7.26 6.73 7.31 8.09 8.32 8.21 8.29 8.51 8.51 8.51 8.72 8.93 9.65 10.26 10.23 9.59 9.59 9.59 10.19 10.60 11.09
J J J	0.52	/	

Accounts Receivable

The amount of accounts receivables, shown as days of average annual (2023 Budget) daily revenues, is as follows:

\$58,287,414 / 365 = \$159,691 \$164,201 / \$159,691 = 16.06

Jan22	14.98
Feb	12.53
Mar	7.80
Apr	11.80
May	17.96
Jun	4.60
Jul	7.26
Aug	8.34
Sep	2.86
Oct	6.40
Nov	8.23
Dec	3.23
Jan23	6.96
Feb	4.99
Mar	2.71
Apr	6.65
May	10.59
Jun	16.06
Jul	1.02

4. Capital Assets

The following are capital expenditures that are greater than \$50,000 and have a useful life greater than one year:

	Collected
Land	\$ 48,201,829
Buildings	247,884,827
Equipment	20,162,269
Improvements	281,299,716
·	597,548,641
Accumulated Depreciation	(339,687,644)
·	257,860,997
Construction In Progress	17,563,215
J	\$275,424,211

Terminal Connector Project YTD \$5,793,204

5. FAA AIP Funding

The following are grant amounts awarded to the Authority. Revenue is recognized when expenses are submitted for reimbursement, not when they are awarded.

Awarded	Collected
AIP143-CARES \$15,277,876	\$15,277,876 C
AIP144-CHRSSA ³ 5,093,917	3,298,347
AIP145-CHRSSA ² 320,510	320,510 C
AIP146-Taxi A 6,429,418	6,256,890
AIP147-Snow Equi 1,537,634	954,635
AIP148-ARPA 12,113,224	· -
AIP149-Con Relief 1,282,039	1,282,039
AIP150- Taxi C 4,224,526	3,529,472
Jobs Act of 21 ¹ 28,551,945	-

- ¹ Aka Bipartisan Infrastructure Law, 2022 appropriation \$5,568,244, award pending.
 ² Closed, March 2022
- ³ Must collect by March 19, 2025

Albany International Airport Statistics For the six month period ending July 31, 2023

	C Budget	Current Month	2023	Budget	Year to Date	2023	12 Month 2022	Running 2023
Total Enplanements	116,667 12.3%	131,337	131,035 -0.2%	816,667	730,943	764,425 4.6%	1,252,897	1,324,011 5.7%
Operations Passenger	2,187	2,780	2,588	15,307	16,860	17,213	28,600	29,467
Cargo	251	272	202	1,759	1,874	1,622	3,378	3,094
Charter, Corporate & Divers	312	430	422	2,183	2,189	2,510	3,760	4,474
General Aviation	1,250	1,485	1,437	8,750	8,076	8,318	14,452	14,763
Military Total Operations	292 4,292 11.9%	161 5,128	154 4,803 -6.3%	2,042 30,042	1,618 30,617	1,165 30,828 0,7%	2,925 53,115	2,139 53,937 1.5%
Landed Weight (000)	111,250 23.2%	142,598	137,079 -3.9%	778,750	833,752	868,285 4.1%	1,400,014	1,483,995 6.0%
Cargo/Mail & Express	1,838 -15.4%	1,642	1,554 -5.4%	12,863	11,597	11,219 -3.3%	21,315	20,704 -2.9%
Jet A Gallons	116,667 15.3%	134,622	134,510 -0.1%	816,667	726,473	718,914 -1.0%	1,365,867	1,251,463 -8.4%
AvGas Gallons	4,417 67.5%	8,068	7,400 -8.3%	30,917	34,883	40,157 15.1%	58,406	73,523 25.9%
Deicing Consortium	6,250	0	0	43,750	38,453	42,745	56,324	62,999
Deicing sprayed/retail	7,092	0	0	49,642	40,792	61,312	58,550	85,306
Parking Revenue Revenue per enplanement Transactions Average transaction	\$ 1,329,295 \$ 11.39	\$ 9.03 47,336	\$ 1,282,893 \$ 9.79 50,679 \$ 25.31	\$ 9,305,064 \$ 11.39	\$ 9,451,518 \$ 12.93 301,585 \$ 31.34	\$ 10,237,166 \$ 13.39 327,940 \$ 31.22	\$ 14,441,372 \$ 11.53 511,131 \$ 28.25	\$ 16,771,459 \$ 12.67 557,080 \$ 30.11
Concession Sales Rental Cars		\$ 8,216,238	\$ 6,031,573		\$ 31,347,046	\$ 29,288,152	\$ 58,064,636	\$ 58,114,866
Food and Beverage Revenue per enplanement		\$ 951,053 \$ 7.24	\$ 1,058,850 \$ 8.08		\$ 5,222,972 \$ 7.15	\$ 6,047,171 \$ 7.91	\$ 8,255,523 \$ 6.59	\$ 10,197,665 \$ 7.70
Retail Revenue per enplanement		\$ 451,739 \$ 3.44	\$ 516,398 \$ 3.94		\$ 2,350,933 \$ 3.22	\$ 2,779,085 \$ 3.64	\$ 4,024,529 \$ 3.21	\$ 4,641,775 \$ 3.51

SCHEDULED AIRLINE PASSENGER SERVICE

	Airlines		Non-Stop Destination	Scheduled	Average Flights	Monthly Seats	Monthly Landed		rojected Load
		Airports	Cities ⁽¹⁾	Flights	per Day	Available	Weight (lbs.)	Enplane.	Factor
Jan2020	7	17	13	1,391	44.9	141,803	147,829,062	114,119	80.5%
Jan2021	7	15	11	622	20.6	56,129	58,693,922	25,665	45.7
Jan2022	7	18	13	1,066	34.4	111,340	107,337,992	74,020	66.5
Jul22	7	22	15	1,394	45.0	154,418	148,924,672	131,337	85.0
Aug22	7	20	14	1,372	44.3	152,326	150,210,904	132,892	87.2
Sep22	7	20	14	1,208	40.3	132,256	123,038,424	110,210	83.3
Oct22	7	20	14	1,218	39.4	131,673	122,245,126	119,918	91.1
Nov22	6	21	15	1,145	38.2	120,716	116,088,296	102,991	85.3
Dec22	6	21	15	1,165	37.6	124,744	122,715,142	93,607	75.0
Jan23	6	19	13	1,140	36.8	120,608	116,740,592	93,882	77.8
Feb23	6	20	14	1,141	36.8	120,072	116,999,582	97,311	81.0
Mar23	6	20	14	1,321	42.6	140,331	136,110,262	108,087	77.0
Apr23	6	19	13	1,303	43.4	139,097	132,131,600	110,378	79.3
May23	6	20	13	1,293	41.7	137,445	129,031,742	111,996	81.4
Jun23	6	20	14	1,184	39.2	133,612	122,568,672	111,736	83.6
Jul23	6	20	14	1,298	41.9	149,717	139,876,606	125,462	83.8
Aug23	6	20	14	1,333	43.0	155,747	144,635,616	130,516	83.8E
Sep23	6	19	14	1,202	40.0	135,091	126,024,544	113,206	83.8E

 $^{^{(1)}\,}$ Five (5) cities may be served by two or more airports; Chicago (ORD/MDW), New York (EWR/LGA) Orlando (MCO/SFB), Tampa (TPA/PIE/PGD), and Washington DC (DCA/IAD).

Weekly schedule flight changes are as follows:

	, , , , , , , , ,							Year-	To-Date	e (net)	
			Week			Week	Week			Week	
			#34-2023	+	(-) #	38-2023	#04-20	23 +	(-)	#34-2023	#39-2022
1	ATL	Atlanta, GA	20	-	-	20	20	2	(2)	20	20
2	BDL	Hartford, CT	-	-	-	-	-	-	-	-	-
3	BWI	Baltimore, MD	33	-	(1)	32	26	11	(5)	32	30
4	MDW	Chicago-Midway	13	-	-	13	12	1	-	13	13
5	ORD	Chicago-O'Hare	34	6	-	40	25	28	(13)	40	31
6	CLT	Charlotte, NC	21	-	-	21	20	3	(2)	21	18
7	DEN	Denver, CO	8	-	(1)	7	-	8	(1)	7	4
8	DTW	Detroit, MI	27	-	(2)	25	28	4	(7)	25	25
9	FLL	Fort Lauderdale, FL	7	-	(2)	5	6	6	(7)	5	4
10	RSW	Fort Myers, FL	-	-	-	-	-	-	-	-	-
11	MIA	Miami, FL	-	-	-	-	1	-	(1)	-	-
12	MSP	Minneapolis, MN	-	-	-	-	-	-	-	-	-
13	MYR	Myrtle Beach, SC	3	-	(1)	2	-	3	(1)	2	2
14	BNA	Nashville, TN	2	-	-	2	3	-	(1)	2	2
15	EWR	Newark, NJ	21	-	-	21	14	13	(6)	21	7
16	LGA	New York, LaGuardia	13	6	-	19	24	6	(11)	19	24
17	MCO	Orlando, FL	15	-	(3)	12	15	7	(10)	12	16
18	SFB	Orlando/Sanford, FL	2	-	(2)	-	2	4	(6)	-	2
19	PHL	Philadelphia, PA	21	-	-	21	20	2	(1)	21	21
20	RDU	Raleigh-Durham, NC	-	-	-	-	-	-	-	-	-
21	PGD	Tampa/Punta Gorda, FL	2	-	-	2	2	5	(5)	2	2
22	TPA	Tampa, FL	2	-	(1)	1	2	8	(9)	1	1
23	PIE	Tampa/St. Pete, FL	2	-	-	2	2	2	(2)	2	2
24	DCA	Washington DC-Reagan	32	-	(12)	20	26	7	(13)	20	25
25	IAD	Washington DC-Dulles	21	-	-	21	21	-	-	21	21
			299	12	(25)	286	269	120	(103)	286	270

July 2023 Monthly Financial Report

Week 06 2023
Full Time Positions

Full Time Positions					
	Budget	Budget	Budget	Filled	Vacant
	Full	Part	Total	Full	Full
	<u>Time</u>	Time		Time	Time
AvPORTS					
Jan22	165	15	180	132	33
Aug	166+3	15	184	127	42
Sep	169	15	184	136	33
Oct	169	15	184	135	34
Thru Week 22-50	170	15	175	130	40
Thru Week 23-02	175	16	193	129	46
Thru Week 23-06	175	15	190	127	48
Thru Week 23-10	175	15	190	131	44
Thru Week 23-18	174	15	189	134	40
Thru Week 23-22	174	15	189	136	38
Thru Week 23-28	174	15	189	133	41
Thru Week 23-33	174	15	189	134	40
FBO					
Jan22	33	-	33	25	8
Aug	34+1	2	37	28	8
Sep	35	2	37	28	7
Oct	35	2	37	28	7
Thru Week 50	35+1	2	36	31	5
Thru Week 23-02	36	2	38	30	7
Thru Week 23-06	36	2	38	34	2
Thru Week 23-10	36	2	38	33	3
Thru Week 23-18	36	2	38	32	4
Thru Week 23-22	36	2	38	32	4
Thru Week 23-33	36	2	38	31	5
ACAA					
Jan22	20	3	23	20	-
Jul	20	3	23	20	-
Aug	20	3	23	20	_
Sep	20	3	23	20	-
Oct	20	3	23	20	-
Thru Week 50	20	3	23	20	-
Thru Week 23-02	20	3	23	20	
Thru Week 23-06	20	3	23	20	
Thru Week 23-10	20	3	23	20	
Thru Week 23-18	20	3	23	20	
Thru Week 23-22	20	3	23	20	
Thru Week 23-28	20	3	23	20	
Thru Week 23-28	20	3	23	20	
Total					
Jan22	218	18	236	177	41
Aug	220+4	20	244	176	50
Sep	224	20	244	184	40
Oct	224	20	244	183	41
Thru Week 50	226	20	246	181	45
Thru Week 23-02	231	21	252	179	53
Thru Week 23-06	231	20	251	181	50
Thru Week 23-10	231	20	251	184	47
Thru Week 23-18	230	20	250	186	44
Thru Week 23-22	230	20	250	188	42
Thru Week 23-28	230	20	250	185	45
	_55	20	230	100	73

Week 22 2023 **Full Time Positions**

	Budget Full	Budget Part	Budget Total	Full	/acant Full	In Process To
	<u>Time</u>	Time ⁽¹⁾		Time	Time	<u>Fill</u>
10 Airfield (a)	29	2	31	15 (0 LOA)	14	
20 Terminal-Custodial(I	b) 35	1	36	27 (1 LOA)	8	
20 Terminal-Facilities(b) 10	1	11	9 (1 LOA)	1	
21 Loading Bridge(b)	3	-	3	3 (0 LOA)	-	
30 Parking (b)	21	5	26	14	7	
30 Parking - Shuttle (b)) 12	1	13	10 (0 LOA)	2	
32 Landside	-	-	-	-	-	
41 Operations (b)	18	-	18	17 (0 LOA)	1	
42 ARFF (c)	23	-	23	21 (0 LOA)	2	
43 Security	4	5	9	3	1	
50 Vehicle Maint. (a)	12	-	12	10	2	
59 Airport Mgmt.	7	-	7	5	2	
60 FBO Comm.	11	-	11	9*	1	
61 FBO GA	21	2	23	19	2	
69 FBO Admin (added)	4	-	4	3	1	
71 ACAA	20	3	23	20	-	
	230	20	250	185	45	

Does not include seasonal.

	Balance	Hire	Vacated	Balance
Jan22		2	2	
Feb		2	2	
Mar	171	2	5	168
Apr	168	3	2	169
May	169	7	3	173
June	173	4	2	175
July	175	-	2	174
Aug	174	8	1	181
Sep	181	5	3	183
Oct	183	-	2	181
Thru week 50	181	2	2	181
Thru week 23-02	181	-	2	179
Thru week 23-06	179	-	-	181
Thru week 23-10	181	4	1	184
Thru week 23-18	184	13	11	186
Thru week 23-22	186	5	3	188
Thru week 23-33	188	2	5	185

⁽a) CSEA

⁽b) SMART / Jet Bridge(c) IAFF

Project Development



PROJECT STATUS REPORT

September 18, 2023

I. <u>AIRSIDE IMPROVEMENTS</u>

A) Rehabilitation of Concourse A (Contract S-22-1127)

Fennick McCredie Architecture will be the project designers. Fennick McCredie continues the design including the placement of security measures for the area. FM has submitted the 90% drawings to ACAA for review. The design continues and FM have made several site visits to gather more information to enhance the design. The design is on track to be completed by mid October 2023.

B) Air Cargo Pavement Rehabilitation (Contract S-22-1114)

This project was awarded to Jersen Construction and Passero Associates is doing the Construction Inspection (C.I.) for the project. Jersen completed forming and placing reinforcement for the new concrete slabs which have all been poured. A crew paved the asphalt around the perimeter of the site. The drainage pipe lining is scheduled for the end of September. Passero continues to coordinate the work with Airport Operations and UPS.

C) Airport Access Gates and Gate Controllers (Contract S-23-1146)

The project was awarded to Access Anvil Corp., and their contracts were executed. Access Anvil has begun the submittal and purchasing process. Work is expected to begin onsite this Fall. C & S Engineering designed the perimeter security fence access gates project. They prepared a comprehensive report, which outlined the need for repair or replacement of motorized and swing gates. C & S has submitted a proposal for the Construction Inspection (C.I.) of the project, which is an action item for this meeting.

Runway 10-28 Rehabilitation (Contract S-21-1100)

Callanan Industries was awarded the contract last year. Collier Engineering is the inspection firm. Callanan Ind. has the milling and paving of one adjoining taxiway and they are working with their electrical subcontractor to install new PAPI's and replace the centerline lines which are currently on back order. Callanan plans to be back onsite in early October 2023 to complete all paving work.

Hangar #1 Painting (Contract 1151-GC)

Quality Paint was awarded the contract. A Pre-Construction meeting was held and Quality Paint submitted a work plan including containment of overspray. Work will begin late September, weather permitting.

Million Air Hangar Roof Replacement (Contract 1145-GC)

Titan Roofing was awarded the contract. The crew has mobilized and begun removal of the stone ballast from the roof. The crew will install the new roof on the hangar and then the lower roof over the office area. Work will be completed this Fall.

II. LANDSIDE IMPROVEMENTS

A) Air Traffic Control Tower (Contract 1013-R & M)

The FAA as part of the lease renewal, requested some upgrades to their facility. The roof replacement project (1013-R) t was bid in mid-May 2023 and Titan Roofing plans to have the roof work completed this year. The HVAC system upgrade, was bid as two projects (Mechanical & Electrical) as multiple projects (1013 HVAC-M & 1013 HVAC-E) Collett is the mechanical contractor and they have begun purchasing of long lead materials and they will supply a work schedule once they have delivery dates. Kasselman Electric has been coordinating with Collett Mech. set up a work schedule.

B) Main Terminal Fire Alarm Replacement (Contract 20-1075-FP)

Hewitt & Young Electric is continuing the installation of the new Terminal Fire alarm system. A Final walk thru was done with RAN Engineering, Hewitt & Young and Albany County Code Enforcement to develop a punch list which is being completed. The project is in the close out process.

C) Terminal Pre-TSA Expansion (Contract S-21-1082)

CHA and their design team has completed the construction drawings for bid packages #4. CHA's design team has been responding to RFI's for Bid package #4 to meet the time schedule. Bid packages #1 Elevators and escalators, #2 Sitework, Demo and Foundations & #3 Electrical and Mechanical Equipment contracts have all been executed. Pre-Construction meetings have been held for Contracts #1, 2 & 3. Kone completed removal of the escalators in the garage rotunda and MLB has begun mobilization onto the site. CHA continues with the design for Bid packages #5 TSA equipment relocate and #6 Interior Furnishings.

D) Main Terminal Concourse B Escalator Replacement (Contract 1047-GC)

The escalators in B concourse have been nonoperational since the ground boarding gates were taken out of service. Wainschaf the contractor on this project has been reengaged to complete this contract replacing the two escalators in B-Concourse. The temporary partitions were installed on the west side and the existing escalator was removed. Installation of the new escalator unit is scheduled to be done by the end of September and then the east side unit replacement will be started with a completion date in early November.

E) New In-Line Checked Baggage Inspection System (CBIS) (S-22-1139)

As part of the TSA's efforts to streamline their operations, the TSA is offering grants for the design of a new In-Line Checked Baggage Inspection System to replace the current individual airline baggage inspections. The Board approved the contract award to VTC and their scope and fee proposal was accepted by the TSA. VTC and their subcontractors have been onsite numerous times to access which type of the 5 different systems available will work the best for the Airport, with the least amount of disruption to the existing operations.

Counsel

Concessions/Ambassador Program



Monday, September 18, 2023

Concessions & Ambassador Program Report

Minority Percentages in the Concessions' Workforce

Date	min/total	HMSHost	ОНМ	Paradies	Dunkin
August 2022	70/115=61%	19/41=46%	38/46= 82%	9/21=43%	4/7=57%
September 2022	65/112=58%	19/43=44%	28/40=70%	14/22=63%	4/7=57%
October 2022	68/120=56%	28/55=50%	21/33=63%	14/24=58%	5/8=62%
November 2022	74/127=58%	28/55=50%	32/42=76%	9/22=40%	5/8=62%
December 2022	70/132=53%	23/55=42%	35/48=73%	8/22=36%	4/7=57%
January 2023	64/130=49%	23/53=43%	31/47=66%	7/24=29%	3/6=50%
February 2023	61/121=50%	17/39=43%	33/53=63%	8/23=34%	3/6=50%
March 2023	65/116=56%	18/41=44%	36/47=77%	8/22=36%	3/6=50%
April 2023	76/128=59%	21/44=48%	45/58=78%	7/20=35%	3/6-50%
May 2023	84/145=58%	28/60=47%	45/57=79%	8/22=36%	3/6=50%
June 2023	79/143=55%	25/58=42%	44/55=80%	8/24=33%	2/6=33%
July 2023	86/144=60%	26/54=48%	48/58=83%	9/26=34%	3/6=50%
August 2023	75/118=64%	26/46=57%	33/39=85%	13/27=48%	3/6=50%

Concession Revenue for the first seven months (January – July) of 2023 has a 14.2% increase over 2022.

2022 \$7,573,907.

2023 \$8,826,256.

Enplanements for the same time period - \$8,826,256/764,425 = \$11.55 per enplanement



Ambassador Program 2023 Totals

Tours												YTD
Jan	Feb	Mar	Apr	May	Jun	Jul	Aug	Sep	Oct	Nov	Dec	
0	0	0	4	3	2	0	0					9
Canines												
3654	4009	4569	4960	4255	3752	4122	3272					32,593
Ambassa	dor Hou	ırs										
774	745	792	1011	947	881	752	865					6767
Guests Se	erved											
4417	5677	7843	6134	10,822	9506	12,562	9502					66,463
Ambassa	dor Shif	ts										
258	226	267	229	270	264	244	258					2016
Business (Center											
134	126	166	156	182	168	185	248					1365

Public Affairs

Business & Economic Development

AGENDA ITEM NO. 10

Authorization of Contracts/Leases/Contract Negotiations/Contract Amendments

AGENDA ITEM NO. 10.1

Service Contract: Service Contract No. SC-23-

1156 Snow Removal Services

Peter Luizzi & Bros. Contracting Inc. 857 1st Street Watervliet, New York 12189

AGENDA ITEM NO: 10.1 MEETING DATE: September 18, 2023

ALBANY COUNTY AIRPORT AUTHORITY REQUEST FOR AUTHORIZATION

DEPARTMENT: Finance

Contact Person: Michael F. Zonsius, Chief Financial Officer

PURPOSE OF REQUEST:

Service Contract: Service Contract No. SC-23-1156 Snow Removal Services

Peter Luizzi & Bros. Contracting Inc.

857 1st Street

Watervliet, New York 12189

CONTRACT AMOUNT:

Contract Amount (estimated*): 2024 \$178,574

2025 178,574 2026 189,456 2027 193,844 2028 193,844 \$934,292

*(Estimate is based on 2022 amount totals.)

BUDGET INFORMATION:

Anticipated in Current Budget: Yes √ No_ NA_

Funding Account Number: 24-53050-10-0000

24-53050-30-0000 24-53050-32-0000 24-53050-61-0000

JUSTIFICATION:

A Request for Competitive Proposals for Snow Removal Services was issued on July 20, 2023 and Pre-Proposal Meeting was held on August 10, 2023. Proposers were requested to propose a two-year term with three (3) one-year options at the following seven (7) locations:

- 1. Airport Ramp Areas;
- 2. Parking Lots;
- 3. Hangar Roads, Industrial Park & Parking Areas;
- 4. Remote Areas;
- 5. T-Hangars;
- 6. E-Parking Lot; and
- 7. Million Air.

AGENDA ITEM NO: 10.1 MEETING DATE: September 18, 2023

The Authority received three (3) proposals on August 22, 2023 and an evaluation committee reviewed the three (3) proposals. The evaluation committee selected Peter Luizzi & Bros. Contracting Inc. as the qualified proposer that offered the best value. A request is also made to enter into a two (2) year contract and allow the Chief Executive Officer to authorize three (3) optional one (1) year contract extensions

CHIEF EXECUTIVE OFFICER'S RECOMMENDATION:

Recommend approval.

FINAL AGREEMENT SUBJECT TO APPROVAL BY COUNSEL: YES √ NA_

PROCUREMENT DEPARTMENT APPROVAL:

Procurement complies with Authority Procurement Guidelines and Chief Financial Officer has approved. Yes \(\sqrt{} \) NA____

BACK-UP MATERIAL:

Please refer to attached

- 1. Recommendation Memo; and
- 2. Proposal Certification.

MEMORANDUM

TO: Michael Zonsius

Chief Financial Officer

FROM: Katie Kane

Deputy Purchasing Agent

DATE: September 8, 2023

RE: Recommendation of Award Contract # SC-1156

Snow Removal Services

On August 22, 2023, three proposals were received for Snow Removal Services at various locations at Albany International Airport. There were seven locations available to propose on. The proposer had the ability to submit for as many of the locations as they desired and the Airport Authority reserved the right to award each location separately.

The evaluation committee met and discussed the proposals received and scored them on the evaluation criteria outlined in the RFP. Peter Luizzi & Bros. Contracting, Inc. received the highest score. Therefore, recommendation for award is made to Peter Luizzi & Bros. Contracting, Inc.

Upon approval, an award letter and service contract will be sent.

Contract #SC-1156

Snow Removal Services

				=
Company Name	McCarey Landscaping, Inc.	Snow Systems	Peter Luizzi & Bros Contracting Inc.	

I, Bobbi Matthews, certify that this proposal acknowledgment is a true copy of the submittals received for the proposal (RFP) above.

Albany Airport Authority Purchasing Department

Bobbi Matthews, Purchasing Agent Sworn to before me this

Notary Public

Notary Public, State of New York

Qualified in Albany County

No. 4931456

Commission Expires

Liz Charland

From:

Bobbi Matthews

Sent:

Thursday, August 31, 2023 1:45 PM

To:

Michael Zonsius

Cc:

Todd Pennington; Carmiena Brooks; Chris Pasquini; Kathryn Kane; Katherine Mahoney; Ray

Camilli; Liz Charland

Subject:

Snow Removal Services / Contract # SC-1156/ Evaluation

Attachments:

SC-1156 RFP-Luizzi.pdf; SC-1156 Certified Copy.pdf

Evaluation Summary for Contact # SC-1156 Snow Removal Services.

Three proposals received 8/22/23.

Highest Possible Score: 500

Snow Systems:

430.9

McCarey Landscaping:

273.5

Peter Luizzi & Bros:

495

The proposer receiving the highest evaluation score is Peter Luizzi & Bros. Contracting Inc.

Bobbi Matthews

Purchasing Agent



Phone: (518) 242-2213

Fax: (518) 242-2640

Email: BMatthews@albanyairport.com

AlbanyAirport.com

AGENDA ITEM NO. 10. 2

Issue Purchase Order for Purchase of Materials at Fixed Cost Option

AGENDA ITEM NO: 10.2
MEETING DATE: September 18, 2023

ALBANY COUNTY AIRPORT AUTHORITY REQUEST FOR AUTHORIZATION

DEPARTMENT: Finance Department

Contact Person: Michael F. Zonsius, Chief Financial Officer

PURPOSE OF REQUEST:

Issue Purchase Order for Purchase of Materials at Fixed Cost Option

CONTRACT AMOUNT:

Total Contract Amount: \$1,176,250 (estimated usage)

BUDGET INFORMATION:

Anticipated in Current Budget: Yes $\sqrt{}$ No NA Funding Account Number: 51109.60.0000 / 51111.60.0000

JUSTIFICATION:

Request is made to approve the purchase of Type I and Type IV glycol from Ascent Aviation Group, Inc. Type I and Type IV glycol is used in two ways: 1) for resale to the commercial airlines for their own use and 2) for use in deicing services performed by Million Air for commercial airlines that do not deice their own aircraft and other general aviation customers. The resale of glycol to airlines that do their own deicing is at cost plus 30 cents per gallon flowage fee and a \$2.30/gallon glycol recovery fee. Deicing services performed by Million Air are priced at cost plus \$5.50 a gallon and a \$2.30/gallon Airport glycol recovery fee to the airlines which the cost of owning and operating the deicing equipment and staff required to perform the deicing service. The glycol recovery fee covers part of the cost of treating glycol contaminated water collected from the runoff.

Competitive price quotes were received from two vendors who supply Type I and Type IV glycol. Ascent Aviation Group, Inc. stores the deicing fluids in Albany for easy and quick transport during snow events. Ascent Aviation Group, Inc. has provided the current product and will require no change in product. The prices for this current year have decreased due to availability of raw materials. 2020 and 2021 saw an increase in pricing due to a shortage of raw materials but finally prices are coming back down. Ascent's price is \$4,500 higher than the lowest price from Cryotech Deicing Technology but the cost of a product change will be much higher than the \$4,500 savings.

CHIEF EXECUTIVE OFFICER'S RECOMMENDATION:

Recommend approval.

AGENDA ITEM NO: 10.2 MEETING DATE: September 18, 2023
FINAL AGREEMENT SUBJECT TO APPROVAL BY COUNSEL: YES N/A _√ A standard purchase order will be issued.
PROCUREMENT DEPARTMENT APPROVAL: Procurement complies with Authority Procurement Guidelines and Chief Financial Officer has approved. YES √ NA_
BACK-UP MATERIAL: Please refer to the attached quote summary, quote form issued with response from Ascent Aviation Group, Inc.

Albany County Airport Authority Quote 23-0810 August 10, 2023 Quote Results for Winter Season 2023-2024

	Est Usage	Current Product/Pricing	Ascent Aviation Group, Inc. Year 1	Crytoech Deicing Technology Year 1
Type I	100,000	\$ 16.29	\$ 9.79	\$ 9.59
Type I Prod	duct	UCAR PG Conc ADF	UCAR PG Conc ADF	Cryotech Polar Plus LT
Type IV	25,000	\$ 11.29	\$ 7.89	\$ 8.51
Type IV Pr	oduct	UCAR Flighguard AD-49	UCAR Flightguard AD-49	Cyrotech Polar Guard Xtend
Total Est.	Annual Cost		\$ 1,176,250	\$ 1,171,750
Delivery Ti	me		48 Hours	48 Hours

AGENDA ITEM NO. 10.3

Purchase Four (4) Airport Shuttle Buses

NYS State Contract Number:
PC69530 SB
Coach and Equipment Bus Sales
Penn Yan, NY 14527

AGENDA ITEM NO: 10.3 MEETING DATE: September 18, 2023

ALBANY COUNTY AIRPORT AUTHORITY REQUEST FOR AUTHORIZATION

DEPARTMENT: Finance

Contact Person: Michael F. Zonsius, Chief Financial Officer

PURPOSE OF REQUEST:

Purchase Four (4) Airport Shuttle Buses

NYS State Contract Number: PC69530 SB

Coach and Equipment Bus Sales

Penn Yan, NY 14527

CONTRACT AMOUNT:

Contract Amount (estimated): \$624,252.76

BUDGET INFORMATION:

Anticipated in Current Budget: Yes \sqrt{No} No NA Budget GL Account Number: 23-79400-71-0000

24-79400-71-0000

The vehicles will ultimately reside in GL Account 00390-90-2022.

JUSTIFICATION:

Authorization is requested to purchase four (4) CNG passenger shuttle buses from Coach and Equipment Bus Sales under contract awarded by the State of New York at a total cost of \$624,252.76. These buses will replace the four (4) P14, P15, P16, and P18 that have a combined total and average age of 49.9 years and 12.5 years, respectively.

Budget Year 2024 is the anticipated delivery date for all four (4) vehicles..

CHIEF EXECUTIVE OFFICER'S RECOMMENDATION:

Recommend approval.

FINAL AGREEMENT SUBJECT TO APPROVAL BY COUNSEL: YES √ NA

AGENDA ITEM NO:_	10.3	-
MEETING DATE: Sep	tember 1	8, 2023

PRO	CUREN	MENT	DEPA	RTMENT	APPROVAL:
PKU	CUKEN	ALLIN I	DEPA	KIMENI	APPROVAL

Procurement complies with Authority Procurement Guidelines and Chief Financial Officer has approved. Yes \underline{J} NA____

BACK-UP MATERIAL:

Please refer to attached

1. State Contract Proposal

LOT G BUSES: Dual Rear Wheel Cutaway 16 Passenger (14A/2WC) New York STATE OGS Group 40523 Award Number: 23170 Contract Number: PC69530 SB

Coach and Equipment Bus Sales Vendor

1 Keuka Business Park Penn Yan, NY 14527 (315) 694-7154 - Office

NYS Vendor ID: 1000015441

Coach and Equipment Bus Sales: CONTACTS

Western NY State: David Delforte

Email Address: Ddelforte@coachandequipment.com

Phone Number: (585) 455-7715

Sales Territory: Allegany, Cattaragus, Cayuga, Chatauqua, Chemung, Chenago, Cortland, Erie, Genesee, Herkimer, Livingston, Monroe, Niagara, Onondaga, Orleans, Ontario, Seneca, Schuyler, Steuben, Tioga, Tompkins Oswego, Wayne, Wyoming, Yates

Eastern NY State: Ed Gallagher

Email Address: Egallagher@coachandequipment.com

Phone Number: (585) 369-5454

Sales Territory: Albany, Bronx, Broome, Clinton, Columbia, Delaware, Dutchess, Essex, Franklin, Fulton, Greene, Hamilton, Jefferso Kings, Lewis, Madison, Montgomery, Nassau, Oneida, Orange, Otsego, Putnam, Queens, Rensselaer, Rockland, Saratoga, St. Lawrence, Schenectday, Schoharie, Suffolk, Sullivan, Ulster, Warren, Washington, Westchester

Order Instuctions

Vendor Contact Information/Instructions Tab 1 Tab 2 Base Vehicle Equipment List Lot G (14A 2WC) Tab 3 Base Vehicle Floorplan and Optional Vehicle Floorplans Tab 4 3 Step Foldwaway Selection and Upholstery Color Selction Lettering and Graphics Selection Tab 5

Tab 6 Optional Equiment and Additional Options (Not Covered by New York State Grant)

Tab 7 Order Summary

To complete and submit your order for production; Shepard Bros requires that all sections in "BLUE" be filled out in their entirety. See below for Step by step instructions

All items in "Red" are important points of information concerning your vehicle and equipment selections.

Step 1 Review Base Vehicle Equipment and Floorplans Tab Step 2 Make Floorplan Selection and Upholstery Color Selection

Provide Operator Name and Fleet Numbers, Select Stripe Color (If Desired) Step 3 Step 4 Make Any Optional Equipment Selections (Not Covered By New York State Grant)

Step 5 Review Order Summary Page

Email completed Worksheet to Corresponding Sales Person within Two Weeks Step 6

Receive Confirmation email from salesperson noting receipt of order and estimated delivery date Step 7

LOT G BUSES: Dual Rear Wheel Cutaway 16 Passenger (14A/2WC) New York STATE OGS Group 40523 Award Number: 23170

Contract Number: PC69530 SB

BASE BUS (16 PASSENGER, 14 AMBULATORY AND 2 WC PASSENGER) COACH & EQUIPMENT PHOENIX EQUIPMENT LISTING: THE FOLLOWING OPTIONS ARE INCLUDED IN THE BASE BUS

FORD E450

- FORD E450 CUTAWAY CHASSIS
- OXFORD WHITE
- 176" WHEELBASE DUAL REAR WHEEL
- FRONT DASH HEAT/AC
- 7.3L V8 ENGINE 6 SPEED ATUOMATIC TRANSMISSION
- SHUTTLE BUS PREP PACKAGE
- 14,500 GVWR
- CHROME FRONT BUMPER
- MEDIUM FLINT POWER CLOTH DRIVER'S SEAT
- 50-STATE EMMISSIONS
- AM/FM/BLUETOOTH RADIO 2 PASSENGER COMPARTMENT SPEAKERS AND DOOR SPEAKER
- 225-AMP ALTERNATOR
- **DUAL BATTERIES**
- 16" WHITE WHEELS
- 55 GALLON FUEL TANK
- DAYTIME RUNNING LIGHTS

CHASSIS OPTIONS

- REROUTE EXHAUST TO STREET SIDE WITH TURN DOWN
- BATTERY DISCONNEXT LOCATED IN THE BATTERY BOX
- STAINLESS STEEL BATTERY BOX WITH STAINLESS STEEL BATTERY SLIDE OUT TRAY

BODY

- 25' COACH & EQUIPMENT PHOENIX BODY
- PRE-PAINTED WHITE STEEL EXTERIOR SKINS
- ELECTRIC DOOR CONTROL
 T-LATCH HOLD-OPEN FOR LIFT DOOR
- EMERGENCY DOOR WITH LOWER GLASS
- 32"ENTRY DOOR STAINLESS STEEL FRAME + STEPWELL EMERGENCY DOOR -STAINLESS STEEL FRAME
- STAINLESS STEEL LIFT DOOR FRAME
- LIFT DOOR- PUSH BUTTON LOCK
- EMERGENCY DOOR NON-LOCKING HANDLE EMERGENCY DOOR VANDAL LOCK LATCH WITH STARTER INTERRUPT
- STAINLESS STEEL REAR BUMPER WITH REVERSE SENSOR KIT
- FRONT MUD FLAPS
- REAR MUD FLAPS
- REAR TOW HOOKS
- LIGHTHOUSE STEPWELL HEATING MAT
- CHECKMATE CHILD MINDER SYSTEM
- DRIVER'S STORAGE COMPARTMENT

FLOORING

- 3/4 MARINE GRADE PLYWOOD SUBFLOOR STEEL OR ALUMINUM BELLY PAN
- RCA COLORED FLOOR RUBBER LIGHT GRAY
- YELLOW STEP NOSING

INTERIOR CLIMATE CONTROL

- DUAL REAR HEATERS 60K AND 65K BTU 2 SPEED
- HEATER SHUT OFF VALVES
- DRIVER'S FAN
- MCC AC-7W13-MAX AC SYSTEM UP TO 70,000 BTU AIR CONDITIONING SYSTEM (DUAL COMPRESSOR)

INTERIOR LIGHTING

- LED DOME LIGHTS IN PASSENGER AREA
- LED SWIVEL DONE LIGHT FOR DRIVER

EXTERIOR LIGHTING

- LED MIDSHIP TURN SIGNALS LED EXTERIOR MARKER, CLEARANCE, TAIL, BRAKE LIGHTS
- LED THIRD BRAKE LIGHT
- ADA LIGHTING PACKAGE

MIRRORS

- INTERIOR MIRROR 6"X30" ABOVE DRIVER
- EXTERIOR ROADSIDE STAINLESS STEEL ARM WITH REMOTED AND HEATED GLASS EXTERIOR CURBSIDE STAINLESS STEEL ARM WITH REMOTED AND HEATED GLASS
- INTERIOR REAR VIEW MIRROR CHASSIS OEM WINDSHIELD MOUNTED

SAFETY

- ROOF HATCH
- EMERGENCY DOOR AJAR BUZZER BACK UP ALARM
- 2.5LBS ABC DRY CHEMICAL FIRE EXTINGUISHER
- SEAT BELT CUTTER ICC REFLECTORY KIT
- 10 UNIT 1ST AID KIT
- FIRE BLANKET

- HANDRAILS, STANCHIONS, AND PADDING

 1 RIGHT HAND GRAB RAIL TO LOWER STEPS YELLOW

 1 LEFT HAND GRAB RAIL TO LOWER STEPS YELLOW

 1 DRIVER'S STANCHION AND PLEXIGLASS BARRIER YELLOW

 1 PADDED DRIVER'S MODESTY PANEL

 1 PADDED ENTRY WAY MODESTY PANEL

 2 CEILING HANDRAILS

 - CEIIING HANDRAILS
 - LIFT BARRIER WITH STANCHION

- WHEELCHAIR LIFT AND TIE DOWNS

 1 BRAUN CENTURY 1000# LIFT CAPACITY
 1 INTERMOTIVE ADA INTERLOCK SYSTEM
 - L-TRACK TIE DOWN SECUREMENT MOUNTED TRANSVERSE IN VEHICLE
 - Q-STRAINT QRT 360 TIE DOWN SYSTEM

SEATING

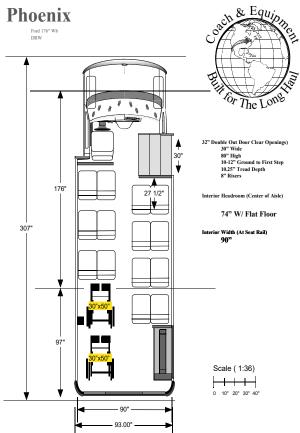
- LEVEL 3 VINYL SEAT COVERING LIGHT GRAY FTA SEAT FOAM
- 14
- FREEDMAN GO-ES DOUBLE SEAT WITH INEGRATED 3PT SEAT BELT
- SEAT BELT EXTENSION GO-ES ARM REST
- GO-ES GRAB HANDLE (BLACK)

MISC

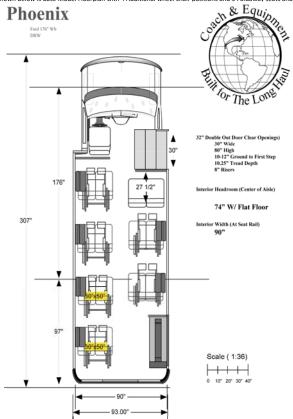
- DELIVERY FOB END USER

- WHEEL ALIGNMENT
 6" BELT LINE STRIPE AND AGENCY LETTERING
 EXTERIOR AND INTERIOR REQUIRED NYS DOT SIGNAGE
 EXTERIOR AND INTERIOR ADA SIGNAGE

Shown below is Base Model Floorplan (Shown with optional body extension package, a \$0 cost selection and 0 Foldaway Seats)



Shown Below is Base Model Floorplan with 4 Additional wheel chair positions and 5 Foldaway seats and the optional body extension package



Not available with Continous L Track Options More wheel chair and foldaway seat combination shown on the next page LOT G BUSES: Dual Rear Wheel Cutaway 16 Passenger (14A/2WC) New York STATE OGS Group 40523 Award Number: 23170 Contract Number: PC69530 SB

INTERIOR SEATING WORKSHEET

Number of Wheel Chairs Maximum Number Of Foldaways Possible

CLICK ON CELL OR USE TAB BUTTON TO ADVANCE TO NEXT AVAILABLE OPTION

of Fixed Double Seats/Amb. Pass 7 Seats/14 Pass 5 Seats/10 Pass

PURCHASE ORDER #:

THE AMERICAN WITH DISABILITIES ACT REQUIRES A MINIMUM OF 2 WHEELCHAIR POSITION BE PROVIDED IN ANY VEHICLE OVER 22' IN LENGTH AND ALL WHEELCHAIR TIE DOWN SYSTEMS BE ADJUSTABLE. ALL WHEELCHAIR POSITIONS WILL BE FORWARD FACING AND WILL ACCOMMODATE A VARIETY OF WHEELCHAIR SIZES BUT MAY NOT ACCOMMODATE ALL. THE BASE VEHICLE DOES NOT HAVE THE ABILITY TO TRANSPORT SCOOTERS. PLEASE USE THE CHART BELOW TO DETERMINE THE VEHICLE CONFIGURATION. ADDING ADDITIONAL WHEELCHAIR CAPACITY MAY AFFECT FINAL SEATING CAPACITY.

		# of Fixed Double Seats/Amb. Pass	Number of Wheel Chairs M	laximum Number Of Foldaways Possible
	Base Model	7 Seats/14 Pass	2	1
	th 1 Additional WC Postion	5 Seats/10 Pass	3	3
	th 2 Additional WC Postion	4 Seats/ 8 Pass	4	4
	th 3 Additional WC Postion	2 Seats/ 4 Pass	5	5
Base Model wii	th 4 Additional WC Postion	1 Seat / 2 Pass	6	6
NOTE:	SINGLE SIDE OF THE BUS. MAXIMUM SEATING CAPACOPTIONAL EQUIPMENT SE	dditional WC	IAY SEAT PLACEMENT TO A OVE UNAVAILABLE R. ER CAPACITY.	
		UPHOLSTERY SELCTION	WORKSHEET	
	STERY SELCTION TYPE: LEVEL 3 VINYL, MODEL	TYPE: PREDICTIONS & CAMEO, STANDA	RD COLOR IN ALL BASE BUSE	S IS LIGHT GRAY (MISTY BAY)
ALTERN	ATIVE COLOR OPTIONS OTHE	R THAN LIGHT GRAY (PLEASE CHOOSE (1	1) IF DESIRED):	
	CAMEO IVY GREEN #588 PREDICTIONS INDIGO BLUI PREDICTIONS SILVER SUR		CLARET BURGUNI CLIPPER BLUE #60	
	R SEAT WILL BE COVERED IN ST COLORS CAN BE SEEN AT WWW.	ANDARD GRAY CLOTH OF CHASSIS OEM MF FREEDMANSEATING.COM	G UNLESS ORDERED OTHERWIS	SE FROM THE OPTIONAL EQUIPMENT LIST

Please Contact Coach and Equipment Bus Sales With Any Questions


LOT G BUSES : Dual Rear Wheel Cutaway 16 Passenger (14A/2WC)
New York STATE OGS Group 40523
Award Number: 23170
Contract Number: PC69530 SB

LETTERING AND GRAPHIC WORKSHEET

CLICK ON CELL OR USE TAB BUTTON TO ADVANCE TO NEXT AVAILABLE OPTION

PURCHASE ORDER #:

LETTERING
THE FOLLOWING LETTERING IS PROVIDED UNDER CONTRACT
******LETTERING COLOR WILL BE BLACK UNLESS OTHERWISE REQUESTED******
NAME OF OPERATOR - 3" HIGH LETTERS ON BOTH SIDES - BLOCK LETTERING VEHICLE FLEET NUMBERS - 3" HIGH PER NYS DOT REQUIREMENTS VEHICLE CAPACITY - 1 1/2" HIGH LETTERS
PLEASE INDICATE UPPER OR LOWER CASE BY PRINTING OR TYPING BELOW <u>EXACTLY</u> HOW LETTERING SHOULD APPEAR
NAME OF OPERATOR:
VEHICLE FEET NUMBERS:
QUOTATIONS CAN BE PROVIDED FOR ANY ADDITIONAL LETTERING, STRIPING PACKAGES, COLORS, OR CUSTOM EXTERIOR GRAPHICS. PLEASE CONTACT COACH AND EQUIPMENT BUS SALES FOR CUSTOM PRICING



LOT G BUSES : Dual Rear Wheel Cutaway 16 Passenger (14A/2WC) New York STATE OGS Group 40523 Award Number: 23170

Contract Number: PC69530 SB

Additional Options available on your vehicle NOT provided under the Base State contract Items in the below section will require an additional agency purchase order and not elibible for reimbursement using state funds

CLICK ON CELL OR USE TAB BUTTON TO ADVANCE TO NEXT AVAILABLE OPTION

JRCH		

Ford Extended Chassis Warranty Plans

These plans are offered direcetly from Ford Motor Company. This is not a 3rd Party extended warranty offered by an anonymous company. There warranty plans are honored by ALL Ford dealers and provide the ability to cover up to 500 chassis components under warranty up to 7 years or 150,000 miles.

years or 150,000 mile	S.				
Powertrain Care: 29 Critical Components: All Vehicle Types					
7yr / 150,000 Miles	\$4,878.00	Χ		=	\$0.00
Premium Care: 500+ Major Components Covered: All Vehicle Types	40.504.00	.,			**
7yr / 150,000 Miles	\$6,504.00	Χ		=	\$0.00
Additional Chassis Option	ons				
Automatic Idla Start & Stan idla timor chutdown	¢4 062 00	~		_	00.00
Automatic Idle Start & Stop - idle timer shutdown	\$1,062.00 \$220.00	X		=	\$0.00 \$0.00
Single L.E.D. engine compartment light	\$328.00	X		=	\$0.00
Dual L.E.D. engine compartment light Road speed governor - preset for 65mph or 75 mph (Special Order Chassis, V	\$350.00	X		=	\$0.00
Stainless steel wheel inserts - set of 4	\$641.00	X		=	\$0.00
Brake Max - uses engine to assist in braking	\$1,565.00	X		=	\$0.00
		X		=	\$0.00
Park Crank Only - prohibits staring in neutral	\$297.00 \$83.00	X	1	=	\$83.00
Valve stem extensions - DRW chassis only	\$420.00	X	<u></u>	=	\$0.00
Helms chassis service manual - CD (complete, all systems)	Φ420.00	^		_	φ0.00
Suspension Options					
Super Spring helper suspension	\$1,275.00	Χ		=	\$0.00
Mor-Ryde RS Suspension	\$1,790.00	Χ		=	\$0.00
Body Options					
Additional Emergency Exit windows - per 2 windows	\$129.00	Х		=	\$0.00
Sealed edges of plywood subfloor	\$153.00	X		=	\$0.00
Cove floor rubber (not available with RCA floor rubber)	\$757.00	X		=	\$0.00
Upholstered ceiling - light gray hull liner	\$746.00	X		=	\$0.00
Upholstered wall - hull liner ceiling to base of window	\$613.00	X		=	\$0.00
Carpeted side wall - base of window to floor	\$466.00	X		=	\$0.00
Epoxy - Internal Structure Corrosion Protection	\$1,302.00	X	1	=	\$1,302.00
Altro transit flooring	\$1,302.00	X		=	\$0.00
		X		=	\$0.00
"Watch Your Step" imbedded into flooring of the top step, in yellow print (Altro Floor Only)	\$392.00 \$1,524.00			=	\$0.00
Window black out - sides		X X		=	\$0.00
Window black out - sides & rear	\$2,114.00				
Full body paint - one color	\$7,800.00	X		=	\$0.00
Transition panel stone guards	\$155.00	X		=	\$0.00
Double out wheelchair lift doors with windows	\$390.00	X		=	\$0.00
Loop hold open device for lift door / panel	\$85.00	Χ		=	\$0.00
Driver Convenience Accomo	dations				
Passenger Entrance Door Key Fob (Opens/Closes Door From Fob)	\$242.00	Χ		=	\$0.00
Driver coat hook	\$29.00	Χ	1	=	\$29.00
Recaro LXS ergonomic driver seat: lumbar & head rest ILO OEM	\$2,825.00	Χ		=	\$0.00
Recover OEM Ford driver seat to match interior seats	\$422.00	Χ		=	\$0.00
Roadside or Curbside Cross View mirror - price per side	\$370.00	Χ		=	\$0.00
Heating/Cooling Option	ne				
Branch guard for roof top condensers	\$1,008.00	Х		=	\$0.00
Additional heater 35K BTU	\$476.00	X		=	\$0.00
Additional heater 45K BTU	\$635.00	Χ		=	\$0.00
Auxiliary in line heater pump	\$554.00	Χ	1	=	\$554.00
Silicon heater hose	\$183.00	Χ		=	\$0.00
AC condensor winter cover kit	\$176.00	Χ		=	\$0.00
AC condensor winter cover kit - Any roof-top system	\$116.00	Χ		=	\$0.00

Radio Options					
AM/FM/CD/PA/Clock radio w/4 speakers in body + 1 Exteior Speaker	\$1,617.00	Χ		=	\$0.00
2-way radio pre-wire - power, antenna hatch & pull cord	\$335.00	Χ	1	=	\$335.00
Manual body circuit breakers ILO fuses	\$200.00	Χ	1	=	\$200.00
Dedicated fused power lead with rocker switch (per lead)	\$175.00	Χ		=	\$0.00
Amber turn signals	\$262.00	Χ		=	\$0.00
Thin line LED 3rd brake light in lieu of 4" round light LED 3rd Brake Light	\$217.00	X		=	\$0.00
Flashing 4" amber LED lights in front - operates with lift	\$343.00	X		=	\$0.00
Flashing 4" amber LED lights on rear - operates with lift	\$399.00	X		=	\$0.00
riadining i ambor EED lights of roal operated warring	φοσσ.σσ	^			Ψ0.00
Safety Equipment					
Emergency window ajar buzzers (Per Window)	\$151.00	Χ		=	\$0.00
Padded stanchions - gray (Lift)	\$112.00	Χ		=	\$0.00
Padded stanchions - optic yellow (Lift)	\$150.00	Χ		=	\$0.00
Body fluid cleanup kit	\$61.00	Χ		=	\$0.00
25 unit First Aid kit ILO standard 10 unit kit	\$100.00	Χ		=	\$0.00
5# ABC fire extinguisher ILO 2.5# extinguisher	\$221.00	Χ	1	=	\$221.00
Chock blocks	\$119.00	Χ		=	\$0.00
Ondok blocke	Ψ110.00	^			Ψ0.00
Passenger Safety Accommo	dations				
Granny bar - vertical grab rail Yellow Dura-diamond	\$302.00	Χ		=	\$0.00
Wall mounted handhold at fixed seat location 6" BLACK- (Cost is Per Handle)	\$18.00	Χ		=	\$0.00
Standee Line - defines maximum forward standing location	\$42.00	Χ	1	=	\$42.00
Lexan "SEE THRU" lift barrier for better rear visibility	\$337.00	Χ		=	\$0.00
·					
Lift and Wheelchair Securement Op	otion Upgrades				
Braun retractable belt for lift platform	\$168.00	Χ		=	\$0.00
Q One - Q' Straint (stand alone position)	\$5,715.00	Χ		=	\$0.00
Q One - Q' Straint (replacing existing positon)	\$4,230.00	Χ		=	\$0.00
Farebox/Donation Bo		.,			
Model NV	\$2,310.00	Χ		=	\$0.00
Luggage Racks	* 4.050.00	.,			
Overhead luggage rack/section (per side)	\$1,252.00	Х		=	\$0.00
Interior luggage rack w/two shelves 60"w x 26"deep	\$2,981.00	Χ	1	=	\$2,981.00
Customer Specific Special	Ontions				
CNG GGE Chassis Prep and Transportation	\$36,920.00	Х	1	=	\$36,920.00
Aisle Facing Seat Adapters	\$30.00	X	11	=	\$330.00
Defueling Port and Valve (Defueling Hose Not Included) No Extra Charge	\$0.00	X	1	=	\$0.00
Credit for Seat Delete	-\$485.00	X	2	=	-\$970.00
	,				
Aisle Facing Citiseat Handflip	\$2,750.00	X	1	=	\$2,750.00
40" Passenger Door	\$0.00	X X	1	=	\$0.00
Tait TM9300 Mobile Radio	\$1,742.65		1	=	\$1,742.65
	\$0.00	Χ		=	\$0.00

Total Cost of All Non-Contract Optional Equipment

\$46,519.65

LOT G BUSES: Dual Rear Wheel Cutaway 16 Passenger (14A/2WC) New York STATE OGS Group 40523 Award Number: 23170 Contract Number: PC69530 SB

ORDER DATE: 8/18/2		JSE TAB BUTTON TO ADVANCE TO N	EXT REQUIRED CELL			
PURCHASE ORDER #:	Purchase Orders To Be Made Out To Coach a	and Equipment Bus Sales				
NAME OF AGENCY:	Albany Airport					
		DELIVERY ADDRESS				
ADDRESS:	130 Sickler Road	DELIVERY ADDRESS (If different):				<u> </u>
CITY:	Latham	CITY:				
STATE:	NY	STATE:				
ZIP CODE:	12110	ZIP CODE:				
CONTACT:	Chris Pasquini	CONTACT:				
PHONE:	518-242-2379	PHONE:				
FAX:						
	cpasquini@albanyairport.com	EMAIL ADDRESS:				· · · · · · · · · · · · · · · · · · ·
	ice 14 Passengers and 2 Wheel Chairs able directly under NYS Contract IFB ace		\$102,449.68 X \$0.00 X	1	=	\$102,449.68 \$0.00
Hybrid Propulsion System Additional Wheel Chair Rest Optional Wheel Chair Restra	traint System		\$34,715.72 X -\$380.77 X -\$134.39 X		= = =	\$0.00 \$0.00 \$0.00
Continuous "L" Track Additional 3 Step Fold-away	•		\$412.76 X \$1.475.09 X		=	\$0.00 \$0.00
Change Auxillary A/C To Ro	of Mounted Condensor Package (Front Side Electronic Dest. Signs, Interior/Exte	erior PA System, Stop Request System,	\$929.52 X \$7,145.04 X	1	=	\$929.52 \$0.00
6 Camera Seon System			\$4,714.84 X	11	=	\$4,714.84
Fiberglass Seats in Lieu of S Farebox Manual	Standard Seats		-\$839.93 X \$1,423.88 X	1	=	-\$839.93 \$0.00
Bike Rack			\$1,947.05 X		Ξ	\$0.00
Reverse Camera Spare Tire and Rim (Spare	Tire And Rim Not Able to Be Stored on bus during opera	ation)	\$479.97 X \$351.98 X	1	=	\$0.00 \$351.98
Driver's Side Running Board			\$361.57 X	1	Ξ	\$361.57
Alternate Transit Flooring			\$1,575.88 X	1	=	\$1,575.88
TOTAL VEHICLE QUANTIT	Υ		=	4		
States's 80% Portion Grantee's 20% Portion			= =	\$87,634 \$21,908		
NYS Contract Options Total Total Grant Vehicle Base Pr	ice Plus State Contract Options (Per Bus)		=======================================	\$7,093 \$109,543		
	Equipment (Requires a separate agency purchase order	er, NOT COVERED BY NYS GRANTS) P		\$46,519		
Per Bus Grand Total 4 busi	es			\$624,252	2.76	
0 5 100 0071		at a section of the B				

AGENDA ITEM NO. 10.4 Intentionally Left Blank

AGENDA ITEM NO. 10.5

Lease Amendment: License Agreement – License No. L-21-1093: 845 Watervliet Shaker Road with United Parcel Service, Inc.

AGENDA ITEM NO: 10.5 MEETING DATE: September 18, 2023

ALBANY COUNTY AIRPORT AUTHORITY REQUEST FOR AUTHORIZATION

DEPARTMENT:	Legal Department						
Contact Person:	Person: Christine C. Quinn, Authority Counsel						
PURPOSE OF REQUE	EST:						
Lease Amendment	: License Agreement – License No. L-21 Road with United Parcel Service, Inc.	-1093: 845 Watervliet Shaker					
CONTRACT AMOUN	<u>T:</u>						
N/A							
BUDGET INFORMAT	ΓΙΟΝ:						
Anticipated in Cur	rent Budget: YesNoNA						
FISCAL IMPACT - FU	UNDING (Dollars or Percentages)						
Federal	State Airport _	NA					
JUSTIFICATION:							
	quested for a License Agreement with Unker Road, approximately 2.6 acres. Rentree months.						
CHIEF EXECUTIVE	OFFICER'S RECOMMENDATION:						
Recommend approv	val.						
FINAL AGREEMENT	SUBJECT TO APPROVAL BY COU	NSEL: YES / NA					
BACK-UP MATERIA	<u>L:</u>						
1) Locator Map							

EXHIBIT A

License Area



AGENDA ITEM NO. 10.6

Request approval of Memorandum of Agreement with the FAA for Navigational Aids (NAVAIDS) located at the Albany International Airport.

AGENDA ITEM NO: <u>10.6</u> MEETING DATE: September 18, 2023

ALBANY COUNTY AIRPORT AUTHORITY REQUEST FOR AUTHORIZATION

DEPARTMENT:	Legal Departmen	nt			
Contact Person:	Christine C. Quinn, Authority Counsel				
PURPOSE OF REQU	EST:				
Request approval o (NAVAIDS) located	f Memorandum of A d at the Albany Inte			or Navigation	al Aids
CONTRACT AMOUN	<u>VT:</u>				
Base Amount:	N/A				
BUDGET INFORMA	ΓΙΟΝ:				
Anticipated in Cur	rent Budget: Yes	No	NA		
FISCAL IMPACT - F	<u>UNDING</u> (Dollars o	or Percenta	ges)		
Federal	State		Airport	NA	
JUSTIFICATION:					
The FAA has reque 1, 2004. This Mem	ested renewing the lorandum of Agreen				ced October
CHIEF EXECUTIVE	OFFICER'S REC	OMMENDA	ATION:		
Recommend appro	val.				
FINAL AGREEMENT	Γ SUBJECT TO AI	PPROVAL	BY COUNSEI	<u>_:</u> YES <u></u>	NA
PROCUREMENT DE	PARTMENT APP	ROVAL:			
Procurement comp has approved. Yes			t Guidelines ar	nd Chief Find	incial Officer
BACK-UP MATERIA	<u>L:</u>				
 Memorandum Master Lease A 	of Agreement Agreement Approved	d by the Boa	rd on May 2, 2	005	

ON-AIRPORT MEMORANDUM OF AGREEMENT (MOA)

Between

THE UNITED STATES OF AMERICA DEPARTMENT OF TRANSPORTATION FEDERAL AVIATION ADMINISTRATION

And ALBANY COUNTY AIRPORT AUTHORITY

FAA CONTRACT NO: 69435Z-24-L-00003 ATID/FACILITY TYPE: ALB/MOA LOCATION: ALBANY, NEW YORK

- 1. **Preamble (09/2021) 6.1.1** This Memorandum of Agreement (MOA) for real property is hereby entered into by and between Albany County Airport Authority, hereinafter referred to as the Lessor and the United States of America, acting by and through the Federal Aviation Administration, hereinafter referred to as the FAA.
- 2. **Definitions (09/2021) 6.1.1-1** For purposes of this document, the following definitions apply:

Contract- refers to this legal instrument used to acquire an interest in real property for the direct benefit or use by the FAA. As used herein, contract denotes the document (for example- lease, easement, memorandum of agreement, or other legally binding agreement) used to implement an agreement between a customer (buyer) and a seller (supplier).

Contractor- refers to the party(ies) receiving a direct procurement contract from the FAA and who is(are) responsible for performance of contract requirements. For purposes of this document, the contractor may also be called the Lessor, Permittor, Licensor, Grantor, Airport, or Offeror depending on the type of contract or the provision within the contract.

Government- refers to the United States of America acting by and through the Federal Aviation Administration (FAA). For purposes of this document, Government and FAA are interchangeable.

Real Estate Contracting Officer (RECO) - is a trained and warranted official who contracts for real property on behalf of the FAA. For purposes of this agreement, RECO is interchangeable with Contracting Officer (CO).

- 3. Succeeding Contract (09/2021) 6.1.2 This contract succeeds DTFAEA-05-L-00052 and all other previous agreements between the parties for the property described in this document.
- 4. **Witnesseth (MOA) (09/2021) 6.1.3-1** Whereas, the parties listed above have entered into an Airport Improvement Grant Agreement; and

Whereas, the parties listed above have entered into an agreement providing for the construction, operation, and maintenance of FAA owned navigation, communication and weather aids for the support of Air Traffic Operations; and

Whereas, both parties agree the establishment, operation, and maintenance of systems for air traffic

control, navigation, communication, and weather reporting is in the primary interest of safety and direct support of the ongoing operation of the Albany International Airport; and

Whereas, the parties consider it desirable to work in cooperation with each other in the technical installation and operation of air navigational aids.

Now, therefore, the parties mutually agree as follows:

- 5. **Purpose (09/2021) 6.1.5** It is understood and agreed that the use of the herein described premises shall be related to FAA's activities in support of the National Airspace System (NAS).
- 6. **Legal Authority (09/2021) 6.2.1** This contract is entered into under the authority of 49 U.S.C. 106(1)(6) and (n), which authorizes the Administrator of the FAA to enter into contracts, acquisitions of interests in real property, agreements, and other transactions on such terms and conditions as the Administrator determines necessary.
- 7. **Term (No Cost) (07/2022) 6.2.3-1** To have and to hold, for the term commencing on October 1, 2024 and continuing through September 30, 2044.
- 8. Consideration (No Cost) (09/2021) 6.2.4-4 The Government shall pay the contractor no monetary consideration. It is mutually agreed that the rights extended to the Government herein are in consideration of the obligations assumed by the Government in its establishment, operation and maintenance of facilities upon the premises.
- 9. **Termination (01/2023) 6.2.5** The Government may terminate this contract at any time, in whole or in part, if the Real Estate Contracting Officer (RECO) determines that a termination is in the best interest of the Government. The RECO shall terminate this contract by delivering a written notice specifying the effective date of the termination. The termination notice shall be delivered at least 30 days before the effective termination date. No costs shall accrue as of the effective date of termination.
- 10. **Binding Effect (09/2021) 6.2.6** The provisions of this contract and the conditions herein shall be binding upon, and for the benefit of, the parties and their successors and assigns. In the event of any sale or transfer of ownership of the property or any portion thereof, the Government will be deemed to have attorned to any purchaser, successor, assign, or transferee. The succeeding owner will be deemed to have assumed all rights and obligations of the contractor under this contract establishing direct privity of estate and contract between the Government and said succeeding owner, with the same force, effect, and relative priority in time and right as if the contract had initially been entered into between such succeeding owner and the Government.
- 11. **FAA Facilities for MOA** (09/2021) 6.2.7 The Airport will allow the FAA to construct, operate, and maintain FAA owned navigation, communication and weather aid facilities in areas on the Airport that have been mutually determined and agreed upon. The FAA facilities covered by this agreement are identified on the most current approved Airport Layout Plan (ALP) and/or other pertinent drawings that are made part of this Agreement by reference and shown on the attached FAA "List of Facilities."

- A. Together with a right-of-way for ingress to and egress from the premises; a right-of-way for establishing and maintaining pole lines or underground lines for extending electrical power and/or telecommunications lines to the premises; including a right-of-way for subsurface power, communication and/or water lines to the premises; all rights-of-way to be over the area referred to as Albany International Airport, to be routed reasonably determined to be the most convenient to the FAA and as not to interfere with Airport operations. The Airport shall have the right to review and comment on plans covering access and utility rights-of-way under this paragraph.
- B. This contract includes the right to grading, conditioning, and installing drainage facilities, seeding the soil of the premises, and removing all obstructions from the premises that may constitute a hindrance to the establishment and maintenance of navigational aid systems. The Airport shall have the right to review and comment on plans covering work permitted under this paragraph.
- C. The Government shall have the rights to make alterations, attach fixtures, and erect additions, structures or signs, in direct support of the Airport. The Airport shall have the right to review and comment on plans covering work permitted under this paragraph.
- D. The Government shall also have the right to park, without cost, all official and privately owned vehicles used for the maintenance and operation of the air navigational facilities. Parking shall be provided adjacent to the navigational aid facility or as near as possible without interfering with the operation of the Airport.
- 12. **RE Clauses Incorporated by Reference (09/2021) 6.3.0** This solicitation or contract, as applicable, incorporates by reference the provisions or clauses listed below with the same force and effect as if they were given in full text. Upon request, the RECO will make the full text available, or the full text may be obtained via internet at https://fast.faa.gov/RPF_Real_Property_Clauses.cfm.
 - A. Officials Not To Benefit (09/2021) 6.3.0-2
 - B. Contracting Officer's Representative (09/2021) 6.3.0-4
 - C. Contingent Fees (09/2021) 6.3.0-5
 - D. Anti-Kickback Procedures (09/2021) 6.3.0-6
- 13. **Title to Improvements (09/2021) 6.3.5** Title to the improvements constructed for use by the Government during the life of this Agreement shall be in the name of the Government.
- 14. Funding Responsibility for FAA Facilities (09/2021) 6.3.6 The Contractor agrees that all Contractor requested relocation(s), replacement(s), or modification(s) of any existing or future FAA navigational aid or communication system(s) necessitated by Contractor improvements or changes will be at the expense of the Contractor. In the event that the Contractor requested changes or improvements interferes with the technical and/or operational characteristics of the FAA's facility, the Contractor will immediately correct the interference issues at the Contractor's expense. Any FAA requested relocation, replacement, or modifications shall be at the FAA's expense. In the event such relocations, replacements, or modifications are necessary due to causes not attributable to either the Contractor or the FAA, funding responsibility shall be determined by mutual agreement between the parties, and memorialized in a Supplemental Agreement.

- 15. Changes, Modifications (01/2022) 6.3.8-1 The RECO may at any time, by written order via Supplemental Agreement, make changes to this contract. The modification shall cite the subject contract, and shall state the exact nature of the modification. No oral statement by any person shall be interpreted as modifying or otherwise affecting the terms of this contract.
- 16. **No Waiver (09/2021) 6.3.17** No failure by the Government to insist upon strict performance of any provision of this Contract or failure to exercise any right, or remedy consequent to a breach thereof, will constitute a waiver of any such breach in the future.
- 17. **Non-Restoration (09/2021) 6.3.18** It is hereby agreed between the parties that, upon termination of its occupancy, including any holdover period, the Government shall have no obligation to restore and/or rehabilitate, either wholly or partially, the property that is the subject of this contract. It is further agreed that the Government may abandon in place any or all of the structures and equipment installed in or located upon said property by the Government during its tenure. Such abandoned equipment shall become the property of the contractor.
- 18. **Quiet Enjoyment (09/2021) 6.3.25** The Contractor warrants that they have good and valid title to the premises, and rights of ingress and egress, and warrants and covenants to defend the Government's use and enjoyment of said premises against third party claims.
- 19. Damage by Fire or Other Casualty or Environmental Hazards (09/2021) 6.3.26-1 If the premises is partially or totally destroyed or damaged by fire or other casualty or if environmentally hazardous conditions are found to exist so that the premises is untenantable as determined by the Government, the Government may agree to allow restoration/reconstruction, or may elect to terminate the contract, in whole or in part, immediately by giving written notice to the contractor.
- 20. Interference with FAA Operations (09/2021) 6.3.28-2 The Airport agrees not to erect or allow to be erected any structure or obstruction of any kind or to allow any natural growth that the Government determines would interfere with the proper operations of Government facilities. The Airport agrees to keep areas around the Government's navigational aids mowed at all times to a height so that weeds and vegetation will not be an obstruction to such operation or maintenance of these facilities.
- 21. **Hold Harmless (09/2021) 6.3.30** In accordance with and subject to the conditions, limitations and exceptions set forth in the Federal Tort Claims Act, 28 U.S.C. Ch. 17, the Government will be liable to persons damaged by any personal injury, death or injury to or loss of property, which is caused by a negligent or wrongful act or omission of an employee of the Government while acting within the scope of his office or employment under circumstances where a private person would be liable in accordance with the law of the place where the act or omission occurred. The foregoing shall not be deemed to extend the Government's liability beyond that existing under the Act at the time of such act or omission or to preclude the Government from using any defense available in law or equity.
- 22. Compliance with Applicable Laws (01/2023) 6.3.31-1 This Contract shall be governed by federal law. The Contractor shall comply with all applicable federal, state, and local laws. The Government will comply with all federal, state, and local laws applicable to and enforceable against it, provided

that nothing in this lease shall be construed as a waiver of the sovereign immunity of the Government.

- 23. Notification of Change in Ownership or Control of Land (10/2022) 6.3.34 If the Contractor sells, dies or becomes incapacitated, or otherwise conveys to another party or parties any interest in the aforesaid land, rights of way thereto, and any areas affecting the premises, the Government shall be notified in writing, of any such transfer or conveyance within 30 calendar days after completion of the change in property rights. Concurrent with the written notification, the Contractor or Contractor's heirs, representatives, assignees, or trustees shall provide the Government copies of the associated legal document(s) (acceptable to local authorities) for transferring and/or conveying the property rights.
- 24. **Integrated Agreement (09/2021) 6.3.36** This Contract, upon execution, contains the entire agreement of the parties, and no prior written or oral agreement, express or implied shall be admissible to contradict the provisions of this Contract.
- 25. Unauthorized Negotiating (09/2021) 6.3.37 In no event shall the Contractor enter into negotiations concerning the premises with anyone other than the RECO or his/her designee.
- 26. **Disputes** (01/2022) 6.3.39-1 Where possible, disputes will be resolved by informal discussion between the parties. In the event the parties are unable to resolve any disagreement through good faith negotiations, the dispute will be resolved upon joint agreement of management representatives from both parties. The decision is final unless it is timely appealed to the FAA Administrator, whose decision is not subject to further administrative review and, to the extent permitted by law, is final and binding.
- 27. Hazardous Substance Contamination (09/2021) 6.8.1 The FAA agrees to remediate, at its sole cost, all hazardous substance contamination on the FAA facility premises that is found to have occurred as a direct result of the installation, operation, relocation and/or maintenance of the FAA's facilities covered by this contract. The Contractor agrees to remediate at its sole cost, all other hazardous substance contamination found on the FAA facility premises. The Contractor also agrees to hold the FAA harmless for all costs, liabilities and/or claims by third parties that arise out of hazardous contamination found on the FAA facility premises that are not directly attributable to the installation, operation and/or maintenance of the facilities.
- 28. **Notices (09/2021) 6.10.1** All notices/correspondence must be in writing, reference the Contract number, and be addressed as follows:

TO THE AIRPORT: Albany County Airport Authority Attention: Chairman 737 Albany Shaker Road Albany, New York 12211-1001

TO THE GOVERNMENT:

Federal Aviation Administration Real Estate & Utilities Group, AAQ-910 1701 Columbia Avenue College Park, Georgia 30337-2714

29. **Signature Block (09/2021) 6.10.3** This Contract shall become binding when it is fully executed by both parties. In witness whereof, the parties hereto have subscribed their names as of the date shown below.

ALBANY COUNTY AIRPORT AUTHORITY

By:
Philip Calderone
Title: CEO of Albany International Airport
Date:
UNITED STATES OF AMERICA
DEPARTMENT OF TRANSPORTATION
FEDERAL AVIATION ADMINISTRATION
By:
Shirley A. Williams
Title: Real Estate Contracting Officer
Date:

ATTACHMENTS/EXHIBITS:

Number	Title	Date	Number of Pages
1	LIST OF FACILITIES	10/01/2024	1
2	PUBLIC AUTHORIZATION CERTIFICATE	10/01/2024	1
3			
4			

DATED OCTOBER 1, 2024 LIST OF FACILITIES MEMORANDUM OF AGREEMENT 69435Z-24-L-00003 ALBANY INTERNATIONAL AIRPORT

Number	<u>Facility</u>	R/W (ATID)	GSA Control Number	Comments
		<u>Number</u>		
				Facility site, equipment shelter,
				restricted critical area, access
1	MALSR	01 (DEJ)	36681	road
				Antenna site, equipment
				shelter, restricted critical area,
_				access road; co-located with
2	LOC/DME	01 (DEJ)	36275	DME
				Facility equipment shelter site,
3	GS	01 (DEJ)	36335	restricted critical area
				Facility site (centerline and
4	RVR	01 (DEJ)	36008	touchdown point)
				Facility site, equipment shelter,
				restricted critical area, access
5	MALSR	19 (ALB)	36002	road
				Antenna site, equipment
				shelter, restricted critical area,
6	LOC	19 (ALB)	36006	access road
				Facility equipment shelter site,
7	GS	19 (ALB)	36005	restricted critical area
8	REIL	10 (ALB)	36681	Facility site
				Facility site, restricted critical
9	VORTAC	(ALB)	36687	area, access road
10	SWS	(ALB)	36681	Facility site

PUBLIC AUTHORIZATION CERTIFICATE

On this day of	, 20, I
•	[insert name]
certify that I am the	ert title] of the
[insert name of State, County, Municipality, or other Public	
[insert name of person who signed the agreement]	who signed said agreement on behalf of the
[insert name of State, County, Municipality, or o	is
linsert name of State, County, Municipanty, or o	ther Public Authority]
[insert title of person who signed the agree	ment] of said
[insert name of State, County, Municipality, or other Public	; and that said agreement was duly signed
for and on behalf of	by authority of ty, Municipality, or other Public Authority]
its governing body, and is within the scope of	of its powers.
	Signed

AGENDA ITEM NO. 10.7

Professional Services Contract: Award Contract No. 23-1146-I Construction Inspection Services for the Airport Access gate, Gate Operators and Power Controls Replacement with C & S Companies.

AGENDA ITEM NO: 10.7 MEETING DATE: September 18, 2023

ALBANY COUNTY AIRPORT AUTHORITY REQUEST FOR AUTHORIZATION

DEPARTMENT:

Contact Person: John LaClair, P.E. Chief Engineer

PURPOSE OF REQUEST:

Professional Services Contract - Construction Inspection:

Award Contract No. 23-1146-I (Construction Inspection Services) for the Airport Access gate, Gate Operators and Power Controls Replacement with C & S Companies.

CONTRACT AMOUNT:

Base Amount: \$170,000.00

BUDGET INFORMATION:

Anticipated in Current ALB Capital Plan: Yes_/_ No___NA

Funding Account No.: N/A

AWARD CONDITIONS MET:

Apprenticeship <u>N/A</u> DBE Y MWBE <u>N/A</u>

Service Disable Veteran Owned Business (SDVOB) N/A

FISCAL IMPACT - FUNDING (Dollars or Percentages)

Federal <u>TBD</u> State <u>N/A</u> Airport <u>TBD</u> NA

Term of Funding: 2023-2025

JUSTIFICATION:

Authorization is requested to award the Professional Services Contract 23-1146-I Construction Inspection Services programmed for the Airport Access Gate, Gate Operators and Power Controls Replacement project. The C & S Companies did the initial evaluation of the gates and produced the bid documents for the contract to be put out for bid. The engineering firm of C & S of Syracuse, New York has all the information needed to review material submittals and inspect the work done for compliance with the plans and specifications developed per TSA and FAA guidelines.

AGENDA ITEM NO: 10.7 MEETING DATE: September 18, 2023

CHIEF EXECUTIVE OFFICER'S RECOMMENDATION:

Recommend approval.

FINAL AGREEMENT SUBJECT TO APPROVAL BY COUNSEL: YES ✓ NA

PROCUREMENT DEPARTMENT APPROVAL:

Procurement complies with Authority Procurement Guidelines and Chief Financial Officer has approved. YES J NO ...

BACK-UP MATERIAL: Scope and Fee schedule.



SCOPE OF SERVICES

Project Title: Airport Access Gate, Gate Operator, Power and Controls Replacement

Airport Name: Albany International Airport

Sponsor: Albany International Airport Authority

Services Provided: Part-Time Construction Administration and Observation Services

PROJECT DESCRIPTION:

The CONSULTANT shall provide required construction administration and part time observation services for the Airport Access Gate, Gate Operator, Power and Controls Replacement project (the "Project"). The Project will be performed and constructed by the Albany International Airport Authority with grant assistance from the Federal Aviation Administration (FAA) Airport Improvement Program (AIP), NYSDOT and/or Airport funding.

The proposed project generally includes removal and replacement of existing airfield security fence access gates, mechanical gate operators, electrical power and access control. Approximately 33 gates of various size and type will be removed and replaced. Approximately 22 mechanical gate operators with HID/key pad access control will be removed and replaced including power and control cables in underground conduit.

ANTICIPATED CONSTRUCTION SCHEDULE

Contract Execution July 2023
Construction Notice to Proceed June 20, 2023
Construction Closeout Complete December 2023

Estimated construction duration = 120 calendar days.

TASK 1- PROJECT MANAGEMENT

1.1 Project Management

The CONSULTANT will manage and direct its staff and subconsultants for the duration of the construction project and required closeout period. The Project Manager will serve as the point of contact with Sponsor and/or Sponsor's designated representative and the Consultant Team and provide timely dissemination of information, direction and reporting to and from Sponsor, FAA and others as directed by Sponsor for the successful production, technical quality and schedule performance of this scope of services. Perform project management duties such as project planning, budget evaluation, invoice preparation, and schedule coordination.



1.1.1 Communication with Sponsor

Communicate with SPONSOR regularly. Assume (2) hours weekly for 18 weeks of Project Manager communication by email, phone, video, and/or conference calls using live file sharing.

1.1.2 Monthly Invoice Preparation

Perform invoice preparation monthly (6 months).

1.1.3 Schedule Coordination

Provide continued coordination so that Project schedules are met by the CONSULTANT team.

1.2 Progress Reports

The CONSULTANT will provide the following reports at the frequency stated;

1.2.1 FAA Form 5370-1 Construction Progress and Inspection Report

Weekly (18 Total) FAA Form 5370-1 Construction Progress and Inspection Reports will be completed and submitted to the SPONSOR.

1.2.2 Project Status Reports

Monthly (6 months) progress reporting in writing to SPONSOR outlining the status of the work effort relative to the scope, schedule and budget. Issues affecting the progress and corrective actions necessary will be identified and implemented as appropriate.

1.3 Document Management and Record Keeping

The CONSULTANT will utilize electronic construction applications for document management and project record keeping. The CONSULTANT will provide software training for Sponsor's project manager and other staff who need to utilize the "e" construction applications.

1.3.1 Document Management

All project documents relating to Reporting, Design Directives, Submittals and Shop Drawings, Requests for Information, Test Results and Payrolls will be posted and stored on Doc Express, a web-based document management application. And will be made available to appropriate Sponsor staff.

1.3.2 Item Administration

Daily Construction Record Keeping will be conducted on Appia pr Procore, a web-based Construction Administration Application. Appia or Procore will be the location where Engineer's Diaries, Daily Inspection Reports, Change Orders, Progress Payments are developed and Material Certifications are stored.



1.3.3 Photo Management

All project photos documenting daily construction activities shall be taken by construction observation staff will be uploaded to Appia or Procore and be made available to appropriate Sponsor staff.

1.3.4 Licensing

The CONSULTANT will provide all licenses and any necessary training for use of Doc Express, Procore, Appia, and SmartVid.IO to all stakeholders.

1.3.5 Document Storage Locations

	S	tored Loca	ation
	Doc	Appia/	
Item	Express	Procore	
Meeting Minutes	•		
Weekly Progress Reports	•		
Project Schedule	•		
Weekly FAA Reports	•		
Shop Drawings	•		
Change Directives and Updated Plans	•		
Subcontracts	•		
Material Testing Reports	•		
Subcontractor Payment Forms	•		
Certified Payrolls	•		
Wage Rate Interviews	•		
Project Closeout	•		
RPR Daily Diary		•	
Inspectors Daily Reports with Field		•	
Measurements			
Material Certifications		•	
Project Payments		•	
Change Orders		•	
Progress Photos	•		
Record Plans and O & M Manuals	•		



Meetings

The following meetings with anticipated attendance are included. Meetings are anticipated as follows:

	# of Mtgs	Est Mtg.		in. ng.	RI	PR IV
Meeting		Time	V	Р	V	Р
Preconstruction				•	•	•
Preconstruction	1	2 hrs		Х		Х
Construction						
Progress	18	1 hr.	Х			Х
Post Construction						
Final Inspection	1	4 hrs.		Х		Х

- V. Consultant shall attend the meeting virtually
- P. Consultant shall attend meeting in person.

When appropriate, meetings will be held at a location acceptable by the SPONSOR. In addition, the CONSULTANT will schedule all meetings on Zoom to allow for online attendance. The CONSULTANT will prepare and distribute minutes to all meeting attendees.

TASK 2- CONSTRUCTION ADMINISTRATION

Construction Contract Administration includes the following services:

- 2.1 Provide consultation and advice to SPONSOR during construction including matters related to FAA compliance and regulations. The CONSULTANT will Support SPONSOR in conversations with the ADO.
- 2.2 Review, approve, or take other appropriate action on Contractor-required shop drawings, product data, catalog cuts, and samples. Consultant will prepare a shop drawing/submittal log and responsibility matrix that defines primary and secondary responsibility for review of submittals by the design team. Shop Drawings and responses to be uploaded to Doc Express
- 2.3 Review alternative construction methods proposed by the Contractor and advise the SPONSOR of the impact of these methods and provide a recommendation on the schedule and quality of the Project.



- **2.4** Prepare supplemental drawings and change orders necessary to execute the work properly within the intended scope. Assist SPONSOR in resolving contractor claims and disputes.
- **2.5** Provide interpretation of the Contract Document requirements and advise the Contractor of these on behalf of Sponsor when necessary.
- **2.6** Review and respond to Contractor submittals and upload responses on Doc Express.
- 2.7 Review operations and maintenance (O&M) manuals submitted by the Contractor. Manuals will be reviewed for completeness before turning over to the SPONSOR.
- **2.8** Furnish the SPONSOR one reproducible set of the record drawings in PDF format for the completed Project taken from the annotated record drawings prepared by the Resident Project Representative (RPR) based upon Contractor-provided information.
- **2.9** Conduct final inspections of the completed Project with SPONSOR personnel, the FAA, and the Contractor. Develop and distribute a punch-list for each pre-final and final inspection.
- **2.10** Conduct 1-year construction warranty inspection of the completed Project with SPONSOR personnel and the Contractor. Document items that require corrective action by the Contractor.

TASK 3- PART-TIME CONSTRUCTION OBSERVATION

The CONSULTANT will provide the necessary qualified part-time for the duration of the construction project and closeout to:

- **3.1** Maintain project records utilizing the e-Construction applications as listed in Task-1 PROJECT MANAGEMENT. No labor hours are included for this task in the fee proposal as this work is included in the daily observation time task 3.5.
- 3.2 Observe the work to determine general conformity with the Contract Documents and to ascertain the need for correction or rejection of the Work. The activities of the Resident Project Representative (RPR) staff or the presence of any of them at a construction/Project site shall not relieve Contractor nor make Consultant responsible for, Contractor's obligations, duties, and responsibilities, including, but not limited to, construction means, methods, sequences, techniques, or procedures necessary for performing, superintending, or coordinating the Work in accordance with the Contract Documents and any health or safety precautions or measures required by regulatory agencies.

Anticipated days on site for RPR staff is provided in the tables below for each year of construction. It is anticipated that the Contractor will conduct operations Five (5) days per week, ten (10) hours per day.



<u>This agreement will allow for two 10-hour days on-site each week of construction inclusive</u> of travel time.

2023		Days on Site										
Title	J	J F M A M J J A S O N D										
RPR IV						2	8	8	8	8	2	

Roundtrip Travel – Roundtrips between Managing Office and Project Site. Time is included in the on-site time above.

2023		Roundtrip Travel Each										
Title	J	J F M A M J J A S O N D										
RPR IV						1	4	4	4	4	1	

3.3 Arrange for, conduct, or witness field, laboratory, or shop tests of construction materials as required by the plans and specifications for the Project; monitor the suitability of materials on the Project site or brought to the Project site to be used in construction; interpret the contract plans and specifications and check the construction activities for general compliance with the design intent; measure, compute, or check quantities of Work performed and quantities of materials in-place for partial and final payments to the Contractor.

Prepare and submit inspection reports of construction activity and problems encountered as required by SPONSOR and the FAA.

- **3.4** Prepare, review, and approve monthly Progress Payments and Final Payments to Contractor.
- 3.5 Perform an orderly closeout of the Project as required by the SPONSOR and the FAA. This shall include the project test record book, test summary, project photo summary, FAA monthly project reports and archiving of project records.

ASSUMPTIONS

- 1) Construction will progress in the phases defined in the Construction Safety and Phasing Plan.
- 2) The Construction start and end dates are consistent with dates shown in this scope of services.
- 3) The Consultant will provide on-site observation for two 10-hour days per week of construction.
- 4) Third party construction materials testing and survey are not included.
- 5) FAA AIP grant administration is not included.
- 6) DBE plan development, monitoring and reporting is not included.

END OF SCOPE OF SERVICES



C&S ENGINEERS, INC. ARCHITECTURAL/ENGINEERING **WORK SUMMARY**

PROJECT: Airport Access Gate, Gate Operator, Power and Controls Replacement

SERVICES: Part-Time Construction Observation & Administration

CLIENT: Albany County Airport Authority
CLIENT LEA Mr. John LaClair, PE

Date: 6/23/23

Service Group Mgr:

Client Relations Manager: Chris Brubach Project Manager:

Project Number: Q23.012.001

		SERV					SR				SR								CONS							SEN				TOTAL
CONT PHASE		GROUP	DEPT	PRIN	MAN	CHIEF	PROJ	PROJ		STAFF			SR		DES	PRIN	SEN		PRIN	CONST	CONST	RPR	RPR	RPR	RPR	TECH	DIRECT	SERVICES BY		HOURS
NO. NO.	TASK	MGR	MAN	ENG	ENG	ENG	ENG	ENG	ENG	ENG	DES	DES	DES	DES	TECH	CONS	CONS	CONS	ENG	SUP	SUP	4	3	2	1	ADMIN	COSTS	OTHERS	TOTALS	PER TASK
400	PROJECT MGMT/GENERAL SUPERVISION			40																									\$9,640.00	40
1	B MEETINGS/SITE VISITS			60																		24							\$18,972.00	84
1	SHOP DRAWING REVIEWS			4	40			48					40																\$17,428.00	92
1	5 RECORD DRAWINGS D CONSTRUCTION ADMINISTRATION			20	20			40					40		40							16 40				120			\$11,928.00 \$39,740.00	96 240
510) INSPECTION) DIRECT EXPENSES (ALL)			20	20			40														340				120			\$63,920.00	340
600	Direct Expenses Direct Expenses																										\$8,372.00		\$8,372.00	
	Service By Others																													
<u> </u>		•		124	60			88	•				40		40				<u> </u>	•	•	420				120	\$8,372.00	<u> </u>	\$170,000.00	892

AGENDA ITEM NO. 10.8

Issue Purchase Order for Purchase and Installation of a Hydraulic Jack Replacement to Kone, Inc.

AGENDA ITEM NO: 10.8
MEETING DATE: September 18, 2023

ALBANY COUNTY AIRPORT AUTHORITY REQUEST FOR AUTHORIZATION

DEPARTMENT:
Contact Person: John LaClair, P.E. Chief Engineer
PURPOSE OF REQUEST:
Issue Purchase Order for Purchase and Installation of a Hydraulic Jack Replacement to Kone, Inc.
CONTRACT AMOUNT:
Total Contract Amount: \$107,718.00
BUDGET INFORMATION:
Federal Airport Improvement Program Anticipated in Current ALB Capital Plan: Yes ✓ No NA Funding Account No.: N/A
FISCAL IMPACT – FUNDING
Federal N/A State N/A Airport 100% NA Term of Funding: 2023 Grant No. : N/A State PIN: N/A
JUSTIFICATION:
Request is made to approve the purchase and installation of a new Hydraulic jack Replacement for \$107,718.00 from Kone, Inc. The existing elevator #3 in the North Parking garage is currently not working. Elevators #2 &3 will become the primary use elevators in the garage when the rotunda demolition begins. The hydraulic jack needs to be replaced and then Kone can use parts from Elevators #4 &5 to complete the repairs. The work will be done under the Airport's current maintenance contract. There is up to a 6 week lead time for this part.
CHIEF EXECUTIVE OFFICER'S RECOMMENDATION:
Recommend approval.
FINAL AGREEMENT SUBJECT TO APPROVAL BY COUNSEL: YES / NA

	AGENDA ITEM NO: 10.8 MEETING DATE: September 18, 2023
PROCUREMENT DEPARTMENT APPROVAL:	
Procurement complies with Authority Procureme approved. YES J NO	ent Guidelines and Chief Financial Officer has
BACK-UP MATERIAL:	
Please refer to attached Proposal from Kone, Inc.	



August 22, 2023

Albany County Airport Authority 737 Albany Shaker Road Albany, New York 12211

ATTN: John LaClair

RE: Hydraulic Jack Replacement – #3 Elevator – Proposal – (NOT-TO-EXCEED)

KONE Inc. 25 Post Road Tel 518.464.0002 Fax 518.464.0014 www.kone.com andrew.dinovo@kone.com

Description of Work

We propose to furnish and install the labor, materials, tools and supervision to perform the following work on one (1) Hydraulic Passenger Elevator, #3 Parking Garage, located at the Albany International Airport, Albany, New York.

Furnish and Install New Hydraulic Jack Assembly

The cylinder shall be of a double bottom design constructed of steel pipe of sufficient thickness and suitable for the operating pressure as prescribed by the latest revision of the ASNE A17.1 or CAN3-B44 codes. The top of the cylinder shall be equipped with the existing cylinder head with a drip ring to collect any oil seepage, as well as and internal guide ring and self-adjusting packing. The hydraulic jack will be wrapped with waterproof tape.

Installation

The new plunger shall be installed plumb and shall operate freely with minimum friction.

Removal of Equipment and Hole Preparation

KONE will construct scaffolding in order to weld two (2) steel beams as per the structural engineer's site survey and plan KONE will then raise the cab to a convenient point in the hoistway and "hang the car". We will then pull the piston out of the cylinder head and drain all fluid from the system. We will disconnect the oil line and prepare the pit for cylinder removal. We will drain all oil from the hydraulic tank and line. At this time we will move the existing concrete form around the existing cylinder. We will then proceed with extraction of the existing cylinder. After the cylinder is removed, we will determine if there is a casing in the ground (if not we will notify you immediately). A casing is generally installed on new construction prior to cylinder installation in order to prevent the hole from caving in. Once we have the cylinder removed we will then clean out the existing cylinder hole, removing old sand and normal debris. In the event that the existing hole is not large enough to install the new jack assembly, a quote will be provided for re-drilling the hole. BECAUSE OF THE ENVIRONMENTAL CONCERN OVER CONTAMINATED WASTE, THE CYLINDER HOLE DEBRIS WILL BE COMPLETELY DISPOSED OF BY KONE INC. PER STATE, FEDERAL, AND LOCAL CODE AND LAW. ANY RECORDS CONCERNING THIS ISSUE WILL BE KEPT BY KONE, INC.

Note: the term "normal debris" translates to the usual amount of material encountered during a cylinder digout operation. Should and unforeseen event such as a hole cave-in, water table difficulties, uneven hole alignment, finding non-removable debris in hole, etc. occur, which would extend our time on the job beyond our estimate, additional dollars would be required to cover our cost. You will be notified immediately if, by any chance, this situation should occur, and would be billed on a time and material basis.

Pricing is based on encountering in soil free from rocks, boulder, concrete and other building members, sand,

water, quicksand, under ground caves or any other obstructions or unusual conditions. During excavation, should such obstructions or unusual conditions be encountered (including major cave-ins) requiring additional excavation equipment, KONE's contract price will be increased by the amount of any additional labor required at our standard billing rates. Pleased note that should we experience problems removing the cylinder from the ground, KONE Inc. will submit a price for the additional work. Any additional material required and KONE Inc., will bill additional incidental expense incurred at our cost plus 15%.

We will install the new cylinder. We will then flush and clean the entire system. We will fill the system with new hydraulic fluid. We will then pressure the system and connect the piston to the car sling.

We will then test, adjust and perform an inspection with the local inspector to ensure that the car is operating properly.

Work NOT Included in the Elevator Contract

When needed, we will provide protection form floors, walls and elevator entrances for normal activities associated with this work. If special drilling or excavation of contaminant material equipment is required, the owner will be responsible for all building protection and alterations need to bring this equipment in use and take of the premises.

To complete this installation, the following items must be preformed or furnished by the owners or their agent according to governing codes. The price and installation schedule of the elevator contractor is based on the following conditions prevailing at the beginning and during installation of the elevator equipment and include the following:

Provide electric power for light, tools, hoists, welding, drilling rig (if necessary), etc. required for the duration of this project.

Owner will provide full access to the work area for the contractor's workers and their agents at all times during the agreed upon work hours for the duration of the project.

The owner will provide all necessary permits for welding, gas, burning and cutting in the elevator hoistway.

The owner is responsible for deactivation and reactivation all fire, smoke and/or combustion sensors inn the work area that may be activated by the effects of the operations required to complete this work.

Material: \$46,742.00

Labor: \$60,976.00 (\$381.10 Special Billing Rate x 160 Hrs.)

Hole Clean-out**

**Due to the existing water conditions in the elevator pit, our hole clean out vendor cannot determine the length of time required due to the underground flooding. There is a \$10,000.00 allowance in this quote. In the event the clean out vendor determines more time is required to seal the elevator pit form underground water, a change order proposal will be proposed for the difference.

Price

Our total price to perform the above-mentioned work amounts to: \$107,718.00 (One Hundred Seven Thousand Seven Hundred Eighteen and 00/100), plus applicable taxes.

KONE Inc. Repair Proposal

Our price includes applicable labor, material and permit fees. Pricing is subject to the Terms and Conditions for tendered repairs between SUNY Albany and KONE and is valid until 30 days after the above stated proposal date.

During the course of our work, should deficiencies, code violations, or other issues be discovered, we will promptly notify Purchaser and provide a separate quotation to correct these issues. KONE will provide a 90-day labor / material warranty on the work provided within this proposal.

Schedules and coordination will be provided upon approval. Lead time from the manufacturer of the hydraulic jack system is approximately 4-6 weeks from date of final approved drawings.

Down Payment

The below quoted price is based on a down payment in the amount of \$53,859.00 (Fifty Three Thousand Eight Hundred Fifty Nine and 00/100 Dollars).

Down payment is due before commencement of proposed labor and material. Work shall not commence until applicable down payment is received.

Down Payment Receipt

The below will serve as a receipt for the Down Payment provided.

Total Price:	\$107,718.00
Down Payment Amount Due:	\$53,859.00
Down Payment Amount Received	\$
Down Payment Check #	
Received By (KONE Representative):	
Date Received:	

ACCEPTANCE: The foregoing Agreement is hereby signed and accepted in duplicate on behalf of Albany County Airport Authority	Respectfully submitted by, KONE Inc.
(Signature)	Andrew DiNovo, Sr. Sales Executive
(Print Name)	(Approved By) Authorized Representative

KONE Inc. Repair Proposal

(Print Title)	Title
Date: / /	Date: / /
TERMS AND CONDITIONS	

This proposal is subject to the following terms and conditions, all of which are hereby agreed to:

It is expressly understood and agreed all prior agreements written or verbal regarding the subject matter herein are void and the acceptance of this Agreement shall constitute the contract for the material and work specified in this Agreement. Any changes to this Agreement must be made in writing and signed by both parties.

Unless otherwise agreed it is understood the work shall be performed during regular working hours of regular working days of the elevator trade. If overtime work is mutually agreed upon and performed, the additional price, at KONE's usual rates for such work, shall be added to the contract price herein named.

Purchaser agrees to pay, as an addition to the price herein quoted, the amount of any tax based upon the transfer, use, ownership or possession of the equipment, imposed by any law enacted after the date of this proposal or imposed upon Purchaser by any existing law.

Purchaser agrees to pay, deposit of the Agreement amount including any accepted options and/or alternates upon acceptance of this proposal.

KONE reserves the right to discontinue our work at any time until we have assurance, satisfactory to us, that payments will be made as agreed.

Final payment shall become due and payable upon completion of the work described in this Agreement. Failure to pay any sum due by KONE within thirty (30) days of invoice will be a material breach. A delinquent payment charge calculated at the rate of 1½ % per month, or if such rate is usurious then at the maximum rate under applicable law, shall be applied to delinquent payments. In the event of default of the payment provisions herein, Purchaser agrees to pay, in addition to any defaulted amount, all attorney fees, collection cost or court cost in connection therewith.

The machinery, implements and apparatus furnished hereunder remain KONE's personal property and KONE retains title thereto until final payment is made, with right to retake possession of the same at the cost of the Purchaser if default is made in any of the payments, irrespective of the manner of attachment to the realty, the acceptance of notes, or the sale, mortgage or lease of the premises.

The states requiring notice prior to filing a lien, this notice requirement is hereby complied with.

The completion of work or delivery of material specified in this Agreement is subject to delays caused directly or indirectly by embargoes, strikes, lockout, common carriers, accidents or by any other similar or dissimilar cause beyond KONE's control, for which KONE is to be held harmless.

Should conditions develop beyond KONE's control, making the building or premises in which KONE's personnel are working dangerous, KONE reserves the right to discontinue work until such dangerous conditions are corrected.

Should damage occur to KONE's material or work on the premises, where work is to be or is being performed, by fire, theft, or otherwise, the Purchaser is to compensate KONE therefore. Purchaser shall at all times and at Purchaser's own cost, maintain comprehensive bodily injury and property damage insurance (naming KONE Inc. as an additional insured), including bodily injury and property damage caused by the ownership, use or operation of the equipment described herein.

It is expressly understood, in consideration of KONE's performance of the service enumerated at the price stated, that the Purchaser assumes all liability for injury, including death, to any person or persons and for damage to property or loss of use thereof, on account of relating to or resulting from the performance of the work to be done hereunder, and agrees to defend, indemnify and hold harmless KONE, its officers, directors and employees from all damages, claims, suits, expenses and payments on account of or resulting from any such injury, death or damage to property, except that resulting from the sole negligence of KONE.

Neither KONE nor it affiliates, subsidiaries or divisions shall be responsible or liable for any damages, claims, suits, expenses and payments on account of or resulting from any injury, death or damage to property arising or resulting from the misuse, abuse or neglect of the equipment herein named or any other device covered by this contract.

The Purchaser does hereby agree the exclusive venue for any dispute between the parties shall be in the county of Albany, NY.

AGENDA ITEM NO. 10.9

Construction Contract: Authorization to Award Construction Contract 1157-GC for Overhead Doors & Installation to All Type Professional Door Services, Inc.

AGENDA ITEM NO: 10.9 MEETING DATE: September 18, 2023

ALBANY COUNTY AIRPORT AUTHORITY REQUEST FOR AUTHORIZATION

DEPARTMENT: Planning and Engineering

Contact Person: John LaClair, P.E., Chief Engineer

PURPOSE OF REQUEST:

Construction Contract: Authorization to Award Construction Contract 1157-GC

for Overhead Doors & Installation to All Type Professional

Door Services, Inc.

CONTRACT AMOUNT:

Base Amount \$512,500.00

BUDGET INFORMATION:

Anticipated in Current ALB Capital Plan: Yes / No NA

Funding Account No.: <u>CPN</u>

AWARD CONDITIONS MET:

Apprenticeship N/A DBE N/A MWBE N/A

Service Disable Veteran Owned Business (SDVOB) <u>N/A</u>

FISCAL IMPACT - FUNDING (Dollars or Percentages)

Federal <u>N/A</u> State <u>N/A</u> Airport <u>100%</u>

Term of Funding: 2023-2024

Grant No.: N/A STATE PIN: N/A

JUSTIFICATION:

Request to award Contract #1157-GC Overhead Doors & Installation to qualified sole bidder All Type Professional Door Service, Inc. of Albany, NY for \$512,500.00. The contract scope includes removal of the existing overhead doors at the Airfield Maintenance shop and replacing them with new doors and operators. The existing doors are over 30 years old and the annual maintenance costs for these doors has been increasing over the last 5 years, prompting this project to completely replace eleven units (28' x 20').

CHIEF EXECUTIVE OFFICER'S RECOMMENDATION:

Recommend approval.

AGENDA ITEM NO: 10.9 MEETING DATE: September 18, 2023
FINAL AGREEMENT SUBJECT TO APPROVAL BY COUNSEL: YES J NA
PROCUREMENT DEPARTMENT APPROVAL:
Procurement complies with Authority Procurement Guidelines and Chief Financial Officer has approved. YES NA
BACK-UP MATERIAL:
Please refer to the attached Contract 1157-GC Bid Tabulation and Architect's recommendation.

CONTRACT #1157-GC Overhead Doors & Installation

Company Name	All Type Professional Doors, Inc.
Addendum #1	х
Addendum #2	Х
Addendum #3	X
Lump Sum Bid	\$512,500.00
Bid Bond	5%
Bid Bolld	576
Board of Directors	х
Non-Collusion	Х
Qualification Questionaire	х
Acknowledgment	Х

Albany Airport Authority Purchasing Department

Bobbi Matthews Purchasing Agent

Notary Public 0

JENNIFER A. MUNGER
Notary Public, State of New York
No. 01MU6246332
Qualified in Schenectady County
Commission Expires Aug. 08, 20

I, Bobbi Matthews, certify that this bid tabulation is a true copy of the prices submitted by each bidder for the construction project shown above.

ARCHITECTS

September 6, 2023

John LaClair, P.E., G.G.P. Airport Engineer Albany County Airport Authority Albany International Airport Albany, NY 12211

RE: Bid Recommendation Overhead Doors & Installation Contract No: 1157-GC; General Construction Work

Dear Mr. LaClair;

I have reviewed the results of the above referenced project, bid on August 31, 2023, with respect to Bid submission data, experience and references, and offer the following recommendation:

We recommend that the low bidder, **All Type Professional Door Service, Inc.** be awarded this contract for the submitted Base Bid per the following:

Base Bid: \$512,500.00

Should you have any questions or comments please do not hesitate to contact my office.

Respectfully,

John H. Ríley

John H. Riley, Partner Hoffman + Riley Architects, LLP

AGENDA ITEM NO. 11

Authorization of Change Orders

AGENDA ITEM NO. 12

Authorization of Federal and State Grants

AGENDA ITEM NO. 13

Informational Only

Old Business

New Business

Executive Session Attorney-Client Privilege Matters