

Minutes of the Regular Meeting of the Albany County Airport Authority

May 8, 2023

ACAA APPROVED 06/12/2023

Edited 01/31/2024

Pursuant to notice duly given and posted, the regular meeting of the Albany County Airport Authority was called to order on Tuesday, May 8, 2023 @ 11:30 a.m. in the 3rd Floor Conference Room of the main terminal Million Air conference room located at the Albany International Airport by Chairman Samuel A. Fresina with the following present:

MEMBERS PRESENT

MEMBERS ABSENT

Samuel A. Fresina Kevin R. Hicks, Sr. Steven H. Heider Thomas A. Nardacci Sari M. O'Connor John-Raphael Pichardo Janet M. Thayer

STAFF

Philip F. Calderone, Esq. Christine C. Quinn Michael F. Zonsius Matt Cannon Liz Charland John LaClair Connor Haskins Helen Chadderdon Margaret Herrmann Bobbi Matthews

ATTENDEES

Ray Casey, Airport Consultant
Todd Pennington, AvPorts Airport Manager
Carmiena Brooks, Assistant Airport Manager
Fire Chief Dave Cook, AvPorts – ARFF
Captain Stephen Dorsey, AvPorts - ARFF
George Penn, Director of Operations Albany County
Jeffrey Jamison, Counsel to the Albany County Executive
Carl Stewart, Turner Construction
Rob Wagner, Turner Construction
Ray Camilli, AvPorts
Kevin Hehir, AvPorts
Jim O'Brien, AvPorts
Katie Mahoney, AvPorts
Brian King, Million Air Manager



Kelly Melaragno, CHA Consulting, Inc.
Jeremy Martelle, CHA Consulting, Inc.
Kelly Boyea, ACAA
John D'Antonio, Million Air
Jeff Lovell, Park Strategies, LLC
Gary Buchanan, VP Million Air
John Decatur, VP Alliant Insurance Services
John Panarello, VP of Operations AvPorts

Chair Fresina noted that there was a quorum.

General:

1. Chairman's Remarks

2. Approval of Minutes

Ms. Thayer moved to approve the minutes of the April 10, 2023 meeting. The motion was adopted unanimously.

Management Reports:

3. Communications and Report of Chief Executive Officer

Mr. Calderone presented the Communications and Report of the Chief Executive Officer for the month of May 2023.

4. Chief Financial Officer Report

Mr. Zonsius presented the Financial Report for the month of May 2023.

5. Project Development

Mr. LaClair presented the Project Development report for the month of May 2023.

6. Counsel

7. Concessions/Ambassador Program

Ms. Chadderdon presented the Concessions/Ambassador report for the month of May 2023.

8. Public Affairs



9. Business & Economic Development

Mr. Cannon presented an update on the Siena College Research Institute Survey. He advised the Board that Dr. Don Levy, Director of Siena College Research Institute will make a full presentation regarding the survey results at the next ACAA Capital Improvements Committee meeting on May 31, 2023.

Action Items:

10. Authorization of Contracts/Leases/Contract Negotiations/Contract Amendments

10.1 Lease Amendment: Lease Amendment No. 8 to Contract No. L-637 with Prescott Holdings, Inc.

Mr. Casey recommended approval of Lease Amendment No. 8 to Contract No. L-637 with Prescott Holdings, Inc. This Amendment builds upon the most recent Lease Amendment (No. 7 dated December 2021). Combined these two amendments will result in the total upgrade of Building No. 203 leased to Prescott Holdings, Inc. The need for the additional Lease Amendment is caused by scope revisions (i.e. add full sprinkler system and resultant connection to Latham Water District's main supply line, replacement of windows) not anticipated when the previous amendment was proposed, as well as labor and material cost increases caused by the pandemic and resultant supply chain complications.

The total project cost is projected at least \$990,000, of which the ACAA will reimburse Prescott Holdings, Inc. \$550,000 and Prescott Holdings will contribute \$440,000. The capital improvements will all permanently benefit the ACAA, and similar to past projects in this building and the adjacent building (202), this tenant's improvements far exceed standards for lease spaces at the airport and result in significant enhanced value to the ACAA holdings.

All project work completed under proposed Lease Amendment No. 8 reference the Capital Improvement Provisions of the previous Lease Amendment and will include requirements for adherence to the payment of prevailing wages. The current lease with Prescott Holdings runs to December 31, 2026 and includes a "right to renew" for two additional five year options.

Mr. Heider moved to authorize said Lease Amendment No. 8. The motion was adopted unanimously.

10.2 Services Agreement No. SC-1133 Parking Equipment Maintenance

Mr. Zonsius recommended authorization to award service contract SC-1133 for Parking Equipment Maintenance to Access Technology Integration (ATI) in the amount of \$133,423.70. ATI is a sole source



vendor and is the vendor who installed the equipment. This service is 100% airport funded from account numbers 55015-30-0000 and 54030-30-0000. The request is made to approve this Services Agreement to provide the necessary maintenance and service for the parking systems.

This service contract covers: Twice a year preventative maintenance program of all the PARCS equipment such as ticket spitters, gate control, and exit pay stations as well as the pay stations in the terminal and garages; ATI support services for the PARCS equipment on an as needed basis; Twice a year preventative maintenance program for the Park Assist Hardware which includes camera and sensors, monument signs, wiring and the Find Your Car (FYC) kiosks; Park Assist support services for the garage cameras and sensors.

Ms. O'Connor moved to approve the award of Service Contract SC-1133 for Parking Equipment Maintenance with Access Technology Integration in the amount of \$133,423.70. The motion was adopted unanimously.

10.3 Construction Contract No. 21-1082-ESC – Terminal Expansion – Elevators & Escalators

Mr. LaClair recommended authorization to award Construction Contract 21-1082-ESC for Terminal Pre-TSA Expansion (Elevators and Escalators to Kone, Inc. in the amount of \$1,775,000.00. The contract scope includes removal of the existing elevators and escalators and supply and install new elevators and escalators for the Pre-TSA Expansion. The award of this contract is contingent on FAA concurrence and compliance with the apprenticeship program. This contract is 40% federally funded and 60% state funded.

Ms. Thayer moved to approve the award of Construction Contract 21-1082-ESC for Terminal Pre-TSA Expansion (Elevators and Escalators to Kone, Inc. in the amount of \$1,775,000.00 contingent on FAA concurrence and compliance with the apprenticeship program. The motion was adopted unanimously.

10.4 Construction Contract No. 1114-GC – Air Cargo Pavement Rehabilitation

Mr. LaClair recommended authorization to award Contract # 22-1114-GC Air Cargo Pavement rehabilitation to Jersen Construction Group, LLC in the amount of \$1,415,910.00. The contract scope includes removal of the existing deteriorated concrete at the south end of the Air Cargo apron. Then full depth excavation, drainage upgrades, placement of new subbase (P-209) and placement of new concrete pavement (P-501) in accordance with FAA specifications. The award of this contract is contingent on M/WBE compliance and compliance with a NYS DOL approved apprenticeship program. This contract is 100% airport funded.



Mr. Hicks moved to approve the award of Construction Contract No. 22-1114-GC Air Cargo Pavement rehabilitation to Jersen Construction Group, LLC in the amount of \$1,415,910.00. contingent on M/WBE compliance and compliance with a NYS DOL approved apprenticeship program. The motion was adopted unanimously.

10.5 Purchase Order - State Contract No. PT68778 - North Parking Garage Video/Cameras

Ms. Quinn recommended authorization to issue a Purchase Order in the amount of \$444,584.04 to Convergint, 14 Petra Lane, Albany, New York 12205 for the purchase and installation of sixty-seven (67) security cameras in and around the north garage providing the Airport with video footage within our property. This purchase is 100% airport funded from account number 2023-00390-90-2018

Ms. O'Connor moved to approve the issuance of a Purchase Order in the amount of \$444,584.04 to Convergint, 14 Petra Lane, Albany, New York 12205 for the purchase and installation of sixty-seven (67) security cameras in and around the north garage. The motion was adopted unanimously.

10.6 Approval of Modification and Extension Management Operating Agreement for Fixed Base of Operations and Fuel Farm with REW Investments, Inc., d/b/a Million Air - Albany.

Ms. Quinn recommended authorization for the approval of Modification and Extension Management Operating Agreement for Fixed Base Operations and Fuel Farm with REW Investment, Inc., d/b/a Million Air – Albany in the estimated contract amount is \$190,000 over one year based upon total annual fixed fees of \$185,000 in the contract year ending in 2023 plus other fixed-rate fees applicable to variable activities and monthly advertising costs.

The current Management Operating Agreement (MOA) with REW Investments, Inc. d/b/a Million Air - Albany was awarded by competitive RFP in 2013 and the initial term was for three (3) years and the Authority renewed the proposal for three (3) years in 2016 and 2019. REW Investments agreed to renew the agreement for another one (1) year term ending August 31, 2023 with a \$5,000 increase in the annual Management fee in the contract year ending in 2023 which was approved by the Board on May 2, 2022. REW Investment has agreed to renew the agreement for another one (1)



year term ending August 31, 2024 with two one (1) year option renewals, with a \$5,000 increase annually.

Ms. O'Connor moved to approve the Modification and Extension Management Operating Agreement for Fixed Base Operations and Fuel Farm with REW Investment, Inc., d/b/a Million Air – Albany. in the estimated contract amount is \$190,000 over one year based upon total annual fixed fees of \$185,000 in the contract year ending in 2023 plus other fixed-rate fees applicable to variable activities and monthly advertising costs. The motion was adopted unanimously.

ADD-ON 10.7 Memo of Agreement for shared services with Albany County for Communications for the Expansion Project for the length of the project.

Mr. Nardacci recommended authorization for the Authority to negotiate a Memorandum of Agreement for shared services with Albany County for Communications for the Expansion Project for the length of the project. The motion was adopted unanimously.

ADD-ON 10.8 Contract Negotiations - Alliant Insurance Services, Inc. - Builders Risk, Pollution, General and Excess Liability Insurance

Chair Fresina moved to approve the Builders Risk, Pollution, General Liability and Excess Liability Insurance Proposal presented by John Decatur, CIC from Alliant Insurance Services, Inc. for a total premium of \$1,947,510.63. The motion was adopted unanimously.

11. Authorization of Change Orders

11.1 Change Order No. 1 – Contract No. 1047-GC Terminal Escalator #22 & #23 Replacement

Mr. LaClair Request for authorization of Change Order No. 1 for Contract 20-1047-GC for Terminal Escalator Replacement to Wainschaf Associates, Inc of Rensselear, NY in the amount of \$205,964.64 (PFC funded). He advised this project was originally awarded in 2020 to replace escalators No. 22 & 23 (to baggage claim), but was put on hold when the Grant application process for the Terminal Pre TSA Expansion was started. The new retrofit equipment had already been purchased and stored at the Airport. Escalators No. 18 & 19 (in B Concourse) have been shutdown for sometime, but as part of the NYS Grant. This Change Order No. 1 is to cover the labor escalations over three years, the work is now being done in the SIDA area and the project has to be done in two setups instead of one, requiring additional enclosure construction. The original contract was funded by PFC funds and PFC's will be sought for this additional work.



Ms. O'Connor made a motion to approve Change Order No. 1 for Contract 20-1047-GC for Terminal Escalator Replacement to Wainschaf Associates, Inc of Rensselear, NY in the amount of \$205,964.64 (PFC funded). The motion was adopted unanimously.

- 12. Authorization of Federal and State Grants
- 13. Informational Only

Old Business:

New Business:

None

Executive Session - Attorney-Client Privilege Matters

Chair Fresina made a motion to go into executive session to discuss:

- ES-1 Personnel Matter (ACTION ADD-ON Item 10.7)
- ES-2 Contract Negotiations (ACTION ADD-ON Item 10.8)

Chair Fresina made a motion to go out of executive session and return to regular session. The motion was adopted unanimously.

ES-1 Personnel Matter (Memo of Agreement for shared services with Albany County for Communications for the Expansion Project for the length of the project.)

Mr. Nardacci recommended authorization for the Authority to negotiate a Memorandum of Agreement for shared services with Albany County for Communications for the Expansion Project for the length of the project. The motion was adopted unanimously.

ES-2 Contract Negotiations - Alliant Insurance Services, Inc. - Builders Risk, Pollution, General and Excess Liability Insurance

Chair Fresina moved to approve the Builders Risk, Pollution, General Liability and Excess Liability Insurance Proposal presented by John Decatur, CIC from Alliant Insurance Services, Inc. for a total premium of \$1,947,510.63. The motion was adopted unanimously.

There being no further business, the meeting was adjourning at 1:40 p.m.



ALBANY COUNTY AIRPORT AUTHORITY

REGULAR MEETING

AGENDA

May 8, 2023

General:

- 3. Chairman's Remarks
- 4. Approval of Minutes Regular Meeting April 10, 2023
- 4. Communications and Report of Chief Executive Officer

Reports:

- 4. Chief Financial Officer
- 5. Project Development
- 6. Counsel
- 7. Concessions/Ambassador Program
- 8. Public Affairs
- 9. Business & Economic Development

Action Items:

- 10. Authorization of Contracts/Leases/Contract Negotiations/Contract Amendments
 - 10.1 Lease Amendment: Lease Amendment No. 8 to Contract No. L-637 with Prescott Holdings, Inc.
 - 10.2 Services Agreement No. SC-1133 Parking Equipment Maintenance
 - 10.3 Construction Contract No. 1082-ESC Terminal Expansion Elevators & Escalators
 - 10.4 Construction Contract No. 1114-GC Air Cargo Pavement Rehabilitation
 - 10.5 Purchase Order State Contract No. PT68778 North Parking Garage Video/Cameras



10.6 Approval of Modification and Extension Management Operating Agreement for Fixed Base of Operations and Fuel Farm with REW Investments, Inc., d/b/a Million Air - Albany.

ADD-ON 10.7 Authorize the Authority to negotiate a Memo of Agreement for shared services with Albany County for Communications for the Expansion Project for the length of the project.

ADD-ON 10.8 Contract Negotiations - Alliant Insurance Services, Inc. - Builders Risk, Pollution, General and Excess Liability Insurance

Chair Fresina moved to approve the Builders Risk, Pollution, General Liability and Excess Liability Insurance Proposal presented by John Decatur, CIC from Alliant Insurance Services, Inc. for a total premium of \$1,947,510.63. The motion was adopted unanimously.

- 11. Authorization of Change Orders
 - 11.1 Change Order No. 1 Contract No. 1047-GC Terminal Escalator #18 & #19 Replacement
- 12. Authorization of Federal and State Grants None
- 13. Informational Only

Old Business:

New Business:

Executive Session - Attorney-Client Privilege Matters

- ES-1 Personnel Matter (ACTION)
- ES-2 Contract Negotiations (ACTION)

NOTICE

ALBANY COUNTY AIRPORT AUTHORITY MEETING NOTICE

Notice is hereby given of the following regular meeting of the Albany County Airport Authority:

The Albany County Airport Authority will hold its regularly scheduled meeting on Monday, May 8, 2023 at 11:30 a.m. The meeting will be held at Million Air Albany, Albany International Airport, 16 Jetway Drive, Albany, New York in the conference room on the 2nd floor.

TU11 4246615

TIMES UNION

timesunion.com

Albany Times Union

News Plaza Box 15000 Albany, New York 12212

ALBANY INTERNATIONAL AIRPORT

737 ALBANY SHAKER RD

ADMINISTRATIVE BLDG SUITE 204

ATTN: KATIE KANE ALBANY, NY 12211 Account Number:

061026000

Order Number:

0004246615

Order Invoice Text:

MEETING NOTICE

D LaCoppola / A Bergdoll / T Duquette / A Tunstall of the city of Albany, being duly sworn, says that he/she is principal Clerk of THE TIMES UNION, a daily newspaper printed in the county of Albany, Town of Colonie, and Published in the County of Albany, Town of Colonie and the city of Albany, aforesaid and that notice of which a printed copy is annexed has been regulary published in the said ALBANY TIMES UNION on the following dates

05-03-2023

SUSAN QUINE NOTARY PUBLIC-STATE OF NEW YORK No. 01QU6396414

Qualified in Rensselaer County My Commission Expires 08-19-2023

Sworn to before me this

day of May 20 23

Notary Public Albany County



Posted. Websito Lysmam Desk/ 5/1/23

ALBANY COUNTY AIRPORT AUTHORITY MEETING NOTICE

Notice is hereby given of the following regular meeting of the Albany County Airport Authority:

Fr

Liz Charland

Sent:

Saturday, April 29, 2023 4:13 PM

To:

'TU Legals'

Subject:

Account No. 061026000

Please publish one time ASAP. Let me know if you have any questions. Thank you - Liz

ALBANY COUNTY AIRPORT AUTHORITY MEETING NOTICE

Notice is hereby given of the following regular meeting of the Albany County Airport Authority:

Fr

Liz Charland

Sent:

Saturday, April 29, 2023 4:16 PM

To: Subject: Saratogian Newspapers; The Colonie Spotlight; The Gazette; The Troy Record

ACAA Meeting Monday May 8, 2023 --- Million Air Albany 16 Jetway Drive, Albany, New York

ALBANY COUNTY AIRPORT AUTHORITY MEETING NOTICE

Notice is hereby given of the following regular meeting of the Albany County Airport Authority:

Fr(

Liz Charland

Sent:

Monday, May 1, 2023 11:29 AM

To:

Board Room; Bobbi Matthews; Brian King; Carmiena Brooks; Chris Quinn; Connor Haskin; Dave Collins; Doug Myers; Dwayne Lovely; Fire Chief Dave Cook; Helen Chadderdon; Jenn Munger; Jim O'Brien; John LaClair; Katie Kane; Katie Mahoney; Kevin Hehir; Liz Charland; Margaret Herrmann; Matt Cannon; Michael Zonsius; Phil Calderone; Ray Camilli; Todd Pennington

Subject:

ACAA Meeting May 8 2023 ---- Million Air

Note this meeting will be held at Million Air.

ALBANY COUNTY AIRPORT AUTHORITY MEETING NOTICE

Notice is hereby given of the following regular meeting of the Albany County Airport Authority:

Fr(

Liz Charland

Sent:

Monday, May 1, 2023 11:27 AM

To:

'Janet Thayer'; 'John-Raphael Pichardo'; 'John-Raphael Pichardo - IPAD'; 'Kevin R. Hicks, Sr. - IPAD'; 'Kevin R. Hicks, Sr. (Personal)'; 'Samuel A. Fresina'; 'Samuel A. Fresina - IPAD'; 'Sari

O'Connor'; Steve Heider; 'Steven H. Heider'; 'Thomas A. Nardacci'

Subject:

ACAA Meeting Notice - Monday May 8, 2023 --- Million Air Albany 16 Jetway Drive, Albany,

New York

Please advise whether or not you will be attending the meeting on May 8.

Also note this meeting will be held at Million Air.

Thank you.

Liz

ALBANY COUNTY AIRPORT AUTHORITY MEETING NOTICE

Notice is hereby given of the following regular meeting of the Albany County Airport Authority:

Fr Liz Charland

Sent: Monday, May 1, 2023 11:25 AM **To:** 'Bart Johnson'; 'Brandon Russell, Majority Counsel'; Brian King; Carl Stewart (Turner); 'County

Executive Daniel P. McCoy'; 'Dave Collins'; Fire Chief Dave Cook; 'Frank Mauriello, Albany County Minority Leader'; 'George Penn (Albany County)'; Jeremy Martelle (CHA); 'Jill Bryce'; Kelly Melaragno (CHA); Larry Rulison (Times Union); LRulison (Times Union); Lynne Lekakis Mass Transit Committee; Majority Leader Dennis Feeney; Mike DeMasi (Business Review); mmangini; 'Pete Rea (prea@dot.state.ny.us)'; Rich Amadon (CHA); Rick Karlin; Rob Wagner

(Turner); 'Spotlight News'; Todd Pennington; 'WRGB News'

Subject: ACAA Meeting Monday May 8, 2023 ---- Million Air Albany, 16 Jetway Drive, Albany New York

ALBANY COUNTY AIRPORT AUTHORITY MEETING NOTICE

Notice is hereby given of the following regular meeting of the Albany County Airport Authority:

AGENDA ITEM NO. 1

Chairman's Remarks

AGENDA ITEM NO. 2

Approval of Minutes





Minutes of the Regular Meeting of the Albany County Airport Authority

April 10, 2023

ACAA Approved 05/08/2023

Pursuant to notice duly given and posted, the regular meeting of the Albany County Airport Authority was called to order on Monday April 10, 2023 @ 11:30 a.m. in the 3rd Floor Conference Room of the main terminal located at the Albany International Airport by Chairman Samuel A. Fresina with the following present:

MEMBERS PRESENT

MEMBERS ABSENT

Samuel A. Fresina Steven H. Heider Kevin R. Hicks, Sr. John-Raphael Pichardo Janet M. Thayer Thomas A. Nardacci Sari M. O'Connor

STAFF

Philip F. Calderone, Esq. Michael F. Zonsius Matt Cannon Jenn Munger John LaClair Doug Myers Connor Haskins Helen Chadderdon Margaret Herrmann Bobbi Matthews

ATTENDEES

Todd Pennington, AvPorts Airport Manager
Carmiena Brooks, Assistant Airport Manager
Captain Stephen Dorsey, AvPorts - ARFF
Dennis Feeney, Majority Leader
George Penn, Director of Operations Albany County
Rob Wagner, Turner Construction
Ray Camilli, AvPorts
Kevin Hehir, AvPorts
Jim O'Brien, AvPorts
Kelly Melaragno, CHA Consulting, Inc.
Arturo Garcia-Alonso, Chief Operating Officer, AvPorts

Chair Fresina noted that there was a quorum.



General:

1. Chairman's Remarks

2. Approval of Minutes

Mr. Pichardo moved to approve the minutes of the March 28, 2023 meeting. The motion was adopted unanimously.

Management Reports:

3. Communications and Report of Chief Executive Officer

Mr. Calderone presented the Communications and Report of the Chief Executive Officer for the month of April 2023.

4. Chief Financial Officer Report

No report.

5. Project Development

Mr. LaClair presented the Project Development report for the month of April 2023.

6. Counsel

7. Concessions/Ambassador Program

Ms. Chadderdon presented the Concessions/Ambassador report for the month of April 2023.

8. Public Affairs

Mr. Myers presented the Public Affairs report for the month of April 2023.

9. Business & Economic Development

Mr. Cannon presented an update on the following:

Siena College Research Institute Survey



Action Items:

- 10. Authorization of Contracts/Leases/Contract Negotiations/Contract Amendments - None
- 11. Authorization of Change Orders None
- 12. Authorization of Federal and State Grants None
- 13. Informational Only None

Old Business:

None

New Business:

None

Executive Session - Attorney-Client Privilege Matters

Chair Fresina made a motion to go into executive session to discuss:

ES-1 Contract Negotiations

There being no further business, the meeting was adjourned at 12:45 p.m.



ALBANY COUNTY AIRPORT AUTHORITY **REGULAR MEETING AGENDA** April 10, 2023

Old Business:

New Business:

Ge	eneral:
1.	Chairman's Remarks
2.	Approval of Minutes - Regular Meeting - March 28, 2023
3.	Communications and Report of Chief Executive Officer
Re	eports:
4.	Chief Financial Officer
5.	Project Development
6.	Counsel
7.	Concessions/Ambassador Program
8.	Public Affairs
9.	Business & Economic Development
Ac	ction Items:
10	Authorization of Contracts/Leases/Contract Negotiations/Contract Amendments
	NONE
11	. Authorization of Change Orders
	NONE
12	2. Authorization of Federal and State Grants
	NONE
13	3. Informational Only

Executive Session - Attorney-Client Privilege Matter

AGENDA ITEM NO. 3

Communications and Report of Chief Executive Officer



MEMO: May 8, 2023

TO: Albany County Airport Authority Board Members

FROM: Philip F. Calderone, Esq., Chief Executive Officer

• Operations, Enplanements and Finances

AGENDA ITEM NO. 4

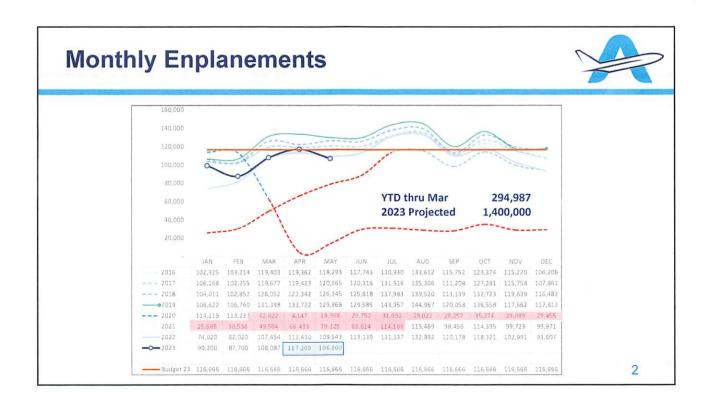
Financials

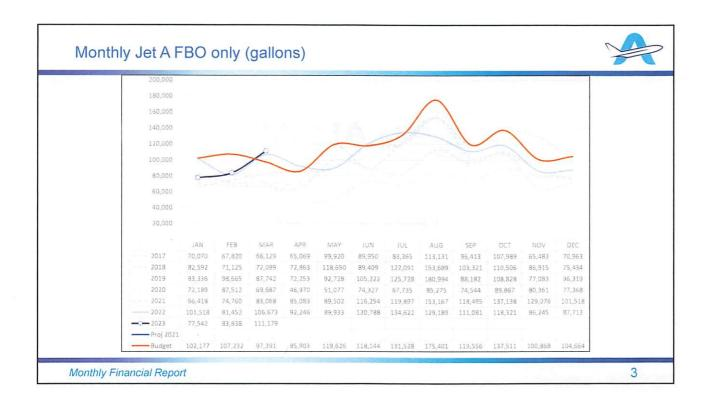


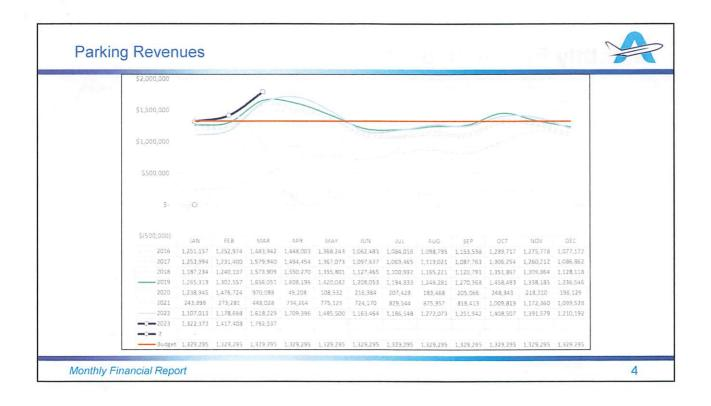
FINANCIAL REPORT

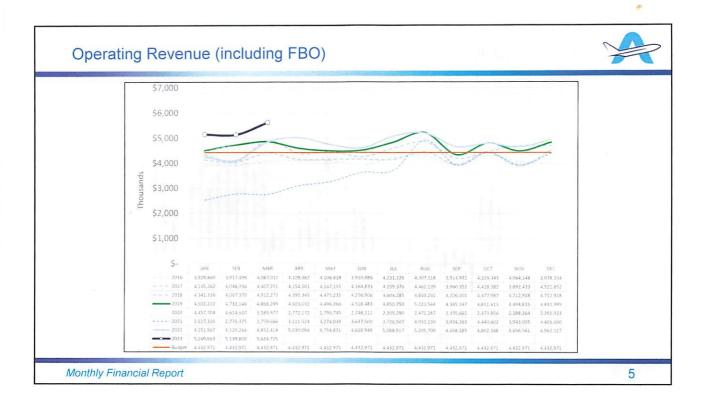
March 2023

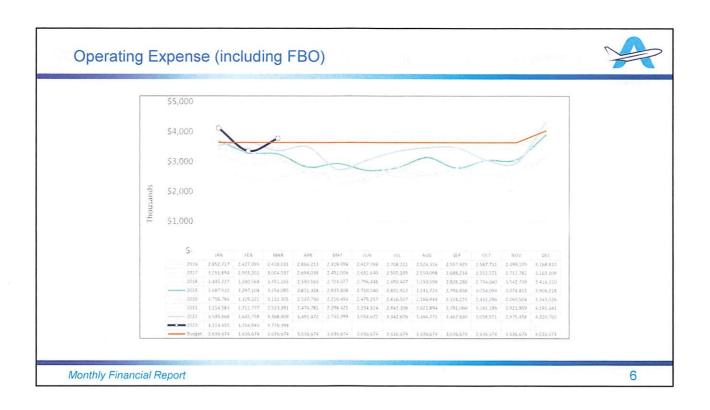
May 8, 2023

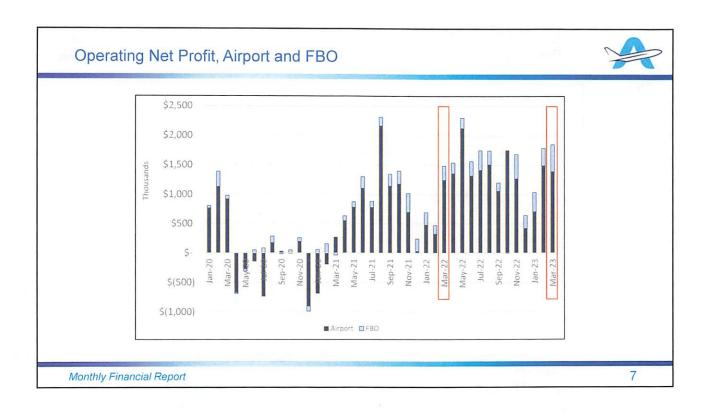


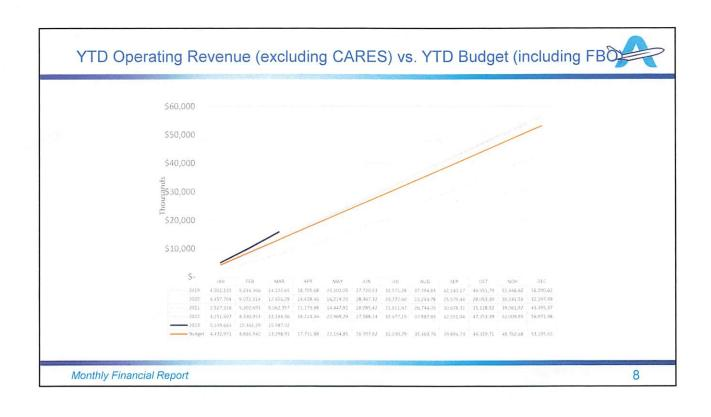


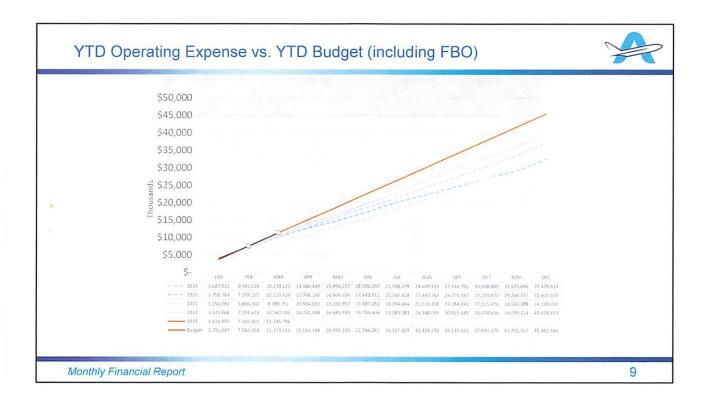






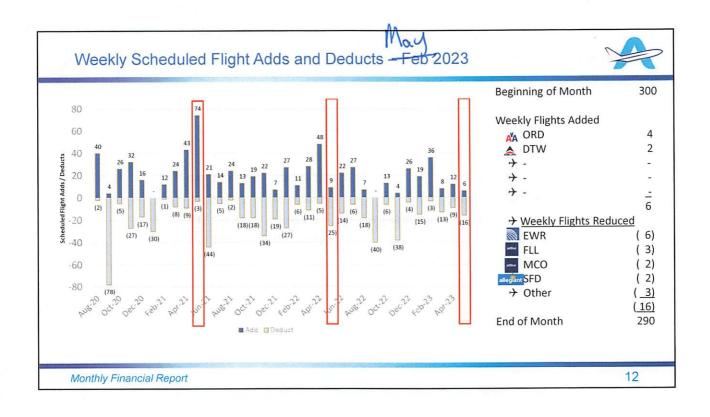


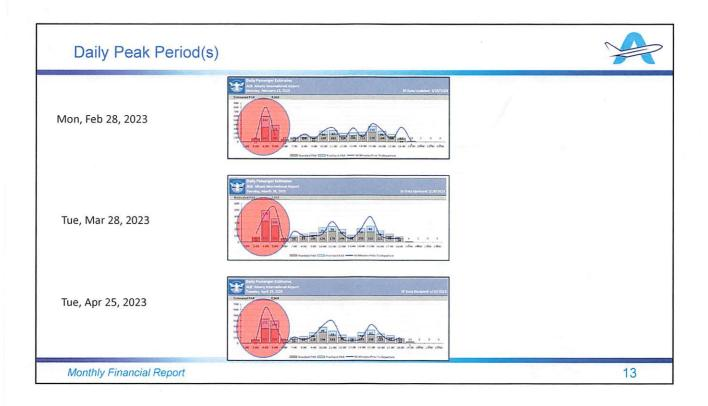


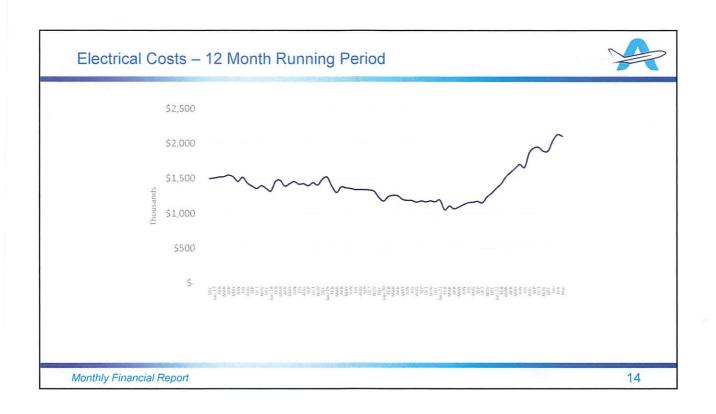


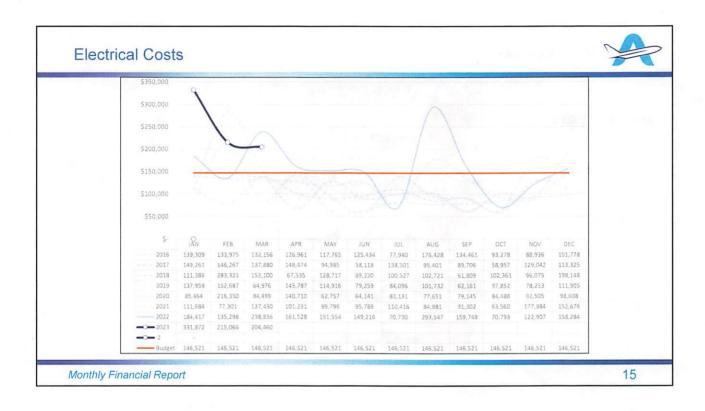
Cash and Cash Equivalents - Operating		-3/	
Unrestricted Restricted – Capital	2022 \$22,818,359 18,074,717	2023 \$28,671,104 19,819,070	
Restricted - Reserves & Debt Service	\$55,914,022	\$66,947,821	
Monthly Financial Report			10


	Airlines	Non-Stop Destination Airports	Non-Stop Destination Cities	Non-Stop Scheduled Flights	Average Flights per Day	Monthly Seats Available	Monthly Landed Weight	
Jan20	7	17	13	1,391	44.9	141,803	147,829K	
Jan22	7	18	13	1,066	34.4	111,340	107,377K	
Mar22	. 7	18	12	1,175	37.9	121,434	116,508K	
Apr22	7	19	- 13	1,275	42.5	130,529	125,315K	
May22	2 7	21	15	1,282	41.4	133,592	129,745K	
Jun22	7	22	15	1,274	42.5	139,005	131,609K	
Jul22	7	22	13	1,394	45.0	154,418	148,924K	
Aug22	7	20	14	1,372	44.3	152,326	150,210K	
Sep22	7	20	14	1,208	40.3	132,256	123,038K	
Oct22	6	21	11	1,218	39.4	131,673	122,245K	
Nov22	6	21	15	1,145	38.2	120,716	116,088K	
Dec22	6	21	15	1,165	37.6	124,744	122,715	
Jan23	6	19	13	1,140	36.8	120,608	116,740	
Feb23	6	20	14	1,141	36.8	120,072	116,999	
Mar23	6	20	14	1,321	42.6	140,331	136,110	













Monthly Financial Report

March 2023

(dated April 23, 2023)

Table of Contents

Transmittal Letter	1
Financial Report	
Statement of Net Position	4
Summary of Revenues, Expenses and Net Results	5
Schedule of Operating Revenues	6
FBO Summary of Revenues, Expenses and Net Results	7
YTD Budget vs. Actual High/Low Revenue – Airport	8
YTD Budget vs. Actual High/Low Revenue – FBO	9
YTD Budget vs. Actual High/Low Expense – Airport	10
YTD Budget vs. Actual High/Low Expense – FBO	13
Notes to Financial Statements	15
Schedule of Statistics	16
Schedule of Scheduled Passenger Airline Services	17



April 23, 2023

ACAA Members Philip F. Calderone, Esq.

INTRODUCTION

Enplanement, Cargo and Operations continue to trend positively from the prior year, as shown below:

	20	2023 Current Year versus				
	2023	2022	2022	2022		
	Month	Month	YTD	Prev.		
	Budget	Actual		12 Mo.		
Enplanements	(7.4%)	0.6%	13.6%	17.0%		
Cargo	(4.3)	(2.0)	(6.2)	(8.1)		
Operations	2.1	1.6	4.5	7.9		

	1	Month
	Mar22	Mar23
Destination Airports	18	20
Scheduled Monthly Flight	1,175	1,321
Average Daily Flights	37.9	42.6
Pax Lift (Pax Seats)	121,434	140,331
Enplanements	107,454	108,087

FINANCIAL INFORMATION

<u>Cash Position – Unrestricted (Operating)</u>

The Airport continues to maintain a strong cash position. The Statements of Net Position provided on Page 4 reports unrestricted cash of \$28,671,104 and equates to approximately 9.59 months of operating reserves (Notes to Financial Statements #2, Page 8).

Cash Position – Restricted

Restricted cash available for capital purposes is as follows:

Projects	\$ 9,340,719
Projects – PFC	9,105,592
Projects – Other	1,372,759
-	440.040.070
	\$19.819.070

Accounts Receivable

The Accounts Receivable balance is approximately 2.71 of average day total operating revenues.

Equity – YTD Earnings

The Summary of Revenues, Expenses and Net results is provided on Page 5. The Airport recorded a change in net positon for the month and year-to-date shown as follows:

	Month	YTD
Airport Operating	\$ 1,387,178	\$ 3,652,799
FBO Profit	461,153	1,088,427
	1,848,331	4,741,226
Other Rev/Exp (d.ser.)	180,094	(578,697)
Capital Contributions	57,636	714,603
Airline Incnt. Payts.	(<u>32,334</u>)	(<u>88,491)</u>
	205,396	<u>47,415</u>
	\$ 2,053,727	\$ 4,788,641*

^{*}Please note, depreciation is not recorded on the monthly financial statements.

Operating Revenues

Monthly operating revenues increased approximately \$441K from the same month the prior year. YTD operating revenues increased approximately \$1,784K over the same time period the prior year.

Airport Operating Expenses

Monthly operating expenses were approximately \$2,862K and \$2,564K for 2023 and 2022, respectively. YTD operating expenses were \$8,161K and \$8,152K for 2023 and 2022, respectively.

AIRPORT OPERATING BUDGET

Monthly airport operating revenues were favorable by approximately \$768K, due in large part to the increase in parking revenues and terminal space rentals. Monthly airport operating expenses compared to budget were favorable by approximately \$81K.

YTD airport operating revenues were favorable by approximately \$1,369K. YTD airport operating expense were favorable by approximately \$669K.

<u>Please see Budget vs. Actual High/Low by Category Reports, pages 10 – 12, for further details.</u> High/Low by Category Report may not reconcile with the Summary of Revenues, Expenses and Net Results as some accounts need to be reflected in former.

MILLION AIR FBO OPERATIONS

Revenues derived from the sale of JetA and AvGas fuels is the largest contributor of FBO revenue. Below are the fuel sold in gallons for both JetA and AvGas:

	2023 Current Year versus			
	2023	2022	2022	2022
	Budget	Month	YTD	Prev.
			1	2 Mo.
JetA (gals) AvGas (gals)	(4.7%) (25.0)	4.2% (22.7)		(7.2%) 28.8

FBO Summary of Revenues, Expenses and Net results are shown on Page 7.

The FBO had operating profits of \$461K and \$1,088K, for the month and year-to-date, respectively, both favorable as compared to the budget.

Monthly FBO operating revenues were favorable to budget by approximately \$424K, due in large part to JetA fuel sales. Monthly FBO COGS (cost of goods sold-fuel) compared to budget were unfavorable by approximately \$112K. Monthly FBO operating expenses compared to budget were favorable by approximately \$45K.

YTD FBO operating revenues were favorable to budget by approximately \$1,319K, due in large part to JetA fuel sales. YTD FBO COGS (cost of goods sold-fuel) compared to budget were unfavorable by approximately \$652K. YTD FBO operating expenses compared to budget were favorable by approximately \$110K.

PASSENGER AIRLINE SCHEDULES

Weekly Passenger Airline schedule flight changes over the past months are as follows:

		Begin	+	-	End
Jan21	(week #21-03)	172	-	(30)	142
Feb21	(week #21-08)	131	12	(1)	142
Mar21	(week #21-12)	142	24	(8)	158
Apr21	(week #21-16)	158	43	(9)	192
May21	(week #21-21)	192	74	(3)	263
Jun21	(week #21-25)	263	21	(44)	240
Jul21	(week #21-29)	240	14	(5)	249
Aug21	(week #21-34)	249	24	(2)	271
Sep21	(week #21-38)	271	13	(18)	266
Oct21	(week #21-42)	266	19	(18)	267
Nov21	(week#21-46)	267	22	(34)	255
Dec21	(week#21-50)	255	7	(19)	243
Jan22	(week#22-04)	243	27	(27)	243
Feb22	(week#22-08)	243	11	(6)	248
Mar22	(week#22-13)	248	28	(11)	265
Apr22	(week#22-17)	265	48	(5)	308
May22	(week#22-21)	308	9	(25)	292
Jun22	(week#22-26)	288	22	(14)	300
Jul22	(week#22-31)	300	27	(6)	321
Aug22	(week#22-35)	321	7	(18)	310
Sep22	(week#22-39)	310	-	(40)	270
Oct22	(week#22-44)	270	13	(6)	277
Nov22	(week#22-48)	277	4	(38)	243
Dec22	(week#22-52)	243	26	(4)	265
Jan23	(week#23-04	265	19	(15)	269
Feb23	(week#2308)	269	36	(3)	302
Mar23	(week#2312)	302	8	(13)	297
Apr23	(week#2316)	297	12	(9)	300
May23	(week#2321)	300	6	(16)	290

PROJECTIONS

2022 and 2023 enplanement projections are as follows:

	2023	2024
Jan 2023	1,400,000	1,450,000
Feb2023	1,400,000	1,450,000
Mar 2023	1,400,000	1,450,000
Apr 2023	-	-
May2023	-	-
Jun 2023	-	-
Jul 2023	-	-
Aug 2023	-	-
Sep 2023	-	-
Oct 2023	-	-
Nov 2023	-	-
Dec2023	-	-

BOND RATINGS

Apr21	Moody's	A3	Stable
Mar20 Apr21 Aug22	S&P Global Ra S&P Global Ra S&P Global Ra	atings A-	Negative Stable Stable
	Fitch	Not Rated	

FULL TIME FILLED POSITIONS

Workforce consists of the following Full-Time Filled positions:

	Begin	+	-	End
Mar 2022	173	2	(5)	170
Apr 2022	170	3	(2)	171
May 2022	171	7	(3)	175
Jun 2022	175	4	(2)	177
Jul 2022	173	-	(3)*	174
Aug 2022	174	8	(1)	181
Sep 2022	181	5	(3)	183
Oct 2022	187 ⁽¹⁾	6	(10)	184
Thru Week 50	184	-	(3)	181
Thru Week 23-02	181	-	(2)	179
Thru Week 23-06	179	-	-	181
Thru Week 23-10	181	4	(1)	184

^{(1) 4} position adjustment

COMPARISON WITH NATIONAL

Comparison of enplanement and cargo levels with the North American (NAM) amounts as provided by ACI-NA are as follows:

Enplanements

	Mont	h YOY%	YTD	YOY%	<u>12YE</u>	<u> YOY%</u>
	NAM	ALB	NAM	ALB	NAM	ALB
Mar21	7.4	(20.9)	(45.8)	(63.5)	(66.5)	(77.1)
Apr21	*	*	(20.6)	(41.5)	(58.0)	(70.2)
May21	*	*	5.2	(18.4)	(47.7)	(62.0)
Jun21	*	*	27.6	0.6	(36.0)	(53.3)
Jul21	*	*	44.7	23.1	(22.3)	(39.9)
Aug21	*	*	55.2	43.1	(7.5)	(22.3)
Sep21	*	*	61.2	56.7	6.8	(4.6)
Oct21	*	*	66.2	69.5	25.2	20.6
Nov21	*	*	71.4	79.8	46.9	49.8
Dec21	*	*	75.1	87.7	75.1	87.7
Jan22	90.6	188.4	90.6	188.4	104.6	137.3
Feb22	104.2	168.6	95.5	177.6	142.3	208.4
Mar22	65.5	117.1	81.9	149.3	148.5	237.6
Apr22	46.8	70.7	69.8	119.0	122.9	196.6
May22	31.8	38.4	59.9	93.6	101.2	161.5
Jun22	18.1	21.7	49.6	43.3	82.2	136.7
Jul22	7.8	15.1	40.3	61.0	65.5	107.1
Aug22	12.4	15.1	35.6	51.7	54.5	83.7
Sep22	18.5	10.6	33.4	31.4	47.4	21.8
Oct22	13.8	4.9	30.9	39.8	40.0	53.1
Nov22	8.4	3.3	28.5	35.7	32.8	41.6
Dec22	5.8	(0.4)	26.2	32.2	26.2	32.2

^{*} Percentage reflects a meaningless amount due to the reduced number of enplanements in April 2020.

	Month YOY%	YTD YOY%	12YE YOY%
	NAM ALB	NAM ALB	NAM ALB
Cargo (NAM ALB	NAM ALB	NAM ALB
Mar21	16.2 24.9	12.6 16.2	10.1 10.1
Apr21*	16.2 34.7 5.2 12.3	13.5 21.0 11.7 19.0	11.1 12.4 11.5 13.2
May21 Jun21	2.3 2.6	9.7 15.9	10.5 13.2
Jul21	(0.8) 1.9	8.2 13.6	9.5 11.2
Aug21	4.4 (1.3)	7.5 11.6	9.4 10.9
Sep21	3.8 (6.6)	7.1 9.3	8.4 8.5
Oct21	(0.5) (10.6)	6.4 7.0	7.6 6.6
Nov21	4.1 0.7	6.6 6.5	7.5 6.2
Dec21	0.4 (2.1)	5.8 5.5	5.8 5.5
Jan22	(7.3) (14.3)	(7.3) (14.3)	4.1 3.3
Feb22	3.3 (0.3)	(2.5) (8.0)	4.0 2.6
Mar22	(0.8) (8.5)	(1.8) (8.2)	2.6 0.1
Apr22	(6.7) (24.2)	(3.3) (12.8)	0.5 (4.6)
May22	(6.3) (18.7)	(3.9) (14.1)	(0.4) (7.1)
Jun22	(3.1) (6.8)	(3.7) (14.6)	(0.8) (7.8)
Jul22	(5.5) (14.5)	(4.0) (13.0)	(1.3) (9.1)
Aug22	(1.1) (0.1)	(3.7) (11.5)	(1.7) (9.0)
Sep22	(2.5) (2.3)	(3.5) (11.7)	(2.3) (9.5)
Oct22 Nov22	(5.7) (5.6) (3.4) (0.8)	(3.9) (10.0) (3.8) (9.2)	(2.8) (8.3) (3.4) (8.4)
Dec22	(9.2) (3.0)	(4.2) (8.5)	(4.2) (8.5)
DCCL	(3.2) (3.0)	(, (0.5)	(, (0.5)

^{*} adjusted

^{*}adjustment

Albany County Airport Authority Statements of Net Position

	Unaudited March 31, 2022	Unaudited March 31, 2023
<u>ASSETS</u>		
CURRENT ASSETS		
Unrestricted Assets	400 040 050	000 074 404
Cash and cash equivalents	\$22,818,359	\$28,671,104
Accounts receivable - net Lease receivable	1,079,375	433,456
Prepaid Expenses	2,683,477 1,159,853	2,567,186 1,507,325
Total Unrestricted Assets	27,741,064	33,179,071
Total Officeations / leader		30,110,011
Restricted Assets		
Operating and Renewal Reserves	7,286,433	8,223,291
CFC Funds	449,727	456,283
Capital Funds	7,734,513	9,340,719
PFC Funds	8,987,169	9,105,592
Revenue Bond Funds	9,928,292	10,234,356
FAA Restricted Funds	203,921	206,894
Concession Improvement Funds Total Restricted Assets	699,387 35,289,442	709,582 38,276,717
Total Nestricted Assets	33,209,442	30,270,717
Total Current Assets	63,030,506	71,455,788
		· · ·
NON-CURRENT ASSETS		
Capital Assets	277,105,128	269,170,518
Lease Receivable	20,212,167	18,404,031
Prepaid Expenses	209,668	194,232
Total Non-Current Assets	297,526,963	287,768,781
Total Assets	360,557,469	359,224,569
Total Assets	300,337,409	339,224,309
DEFERRED OUTFLOWS OF RESOURCES		
Refunding	1,344,959	959,399
OPEB Expenses	391,588	1,025,989
Pension Expenses	1,136,675	1,048,107
Total Deferred Outflows of Resources	2,873,222	3,033,495
TOTAL ASSETS AND DEFERRED OUTFLOWS	363,430,691	362,258,064
LIABILITIES AND NET ASSETS		
CURRENT LIABILITIES	5 004 004	0.040.000
Payable from Unrestriced Assets	5,321,864	6,042,009
Payable from Restricted Assets Total Current Liabilities	10,324,906 15,646,770	10,357,461 16.399.470
Total Current Elabilities	13,040,770	10,399,470
NON-CURRENT LIABILITIES		
Bonds and other debt obligations	68,233,168	59,817,198
Net OPEB liability	5,735,789	6,100,782
Net pension liability - proportionate share	77,909	(269,427)
Total Non-Current Liabilities	74,046,866	65,648,553
Total Liabilities	89,693,636	82,048,023
DEFERRED INFLOWS OF RESOURCES		
Concession Improvement Funds	718,988	808,526
OPEB expenses	1,156,601	1,275,576
Pension expenses	1,093,887	1,246,137
Leases	22,400,114	20,221,742
Total Deferred Inflows of Resources	25,369,590	23,551,981
NET POSITION		
NET POSITION	200 002 020	240 500 004
Invested in Capital Assets, net of Related Debt	208,803,028	210,599,894
Restricted Unrestricted	25,679,041 13,885,396	26,922,499 19,135,667
Simodifica	10,000,000	10,100,007
Net Position	248,367,465	256,658,060
TOTAL LIABILITES, DEFERRED INFLOWS AND		
NET POSITION	\$ 363,430,691	\$ 362,258,064
		 _

Albany County Airport Authority 2023 Summary of Revenues, Expenses and Net Results For the three months ended March 31, 2023

		Current Month			Year to Date		
	2023	2022	2023	2023	2022	2023	
	Budget	Actual	Actual	Budget	Actual	Actual	
<u>AIRPORT</u> OPERATING REVENUES							
Airline	\$ 953.595	¢ 1,005,560	\$ 1,333,736	\$ 2,860,786	\$ 3,168,763	\$ 3,922,875	
Non-Airline	\$ 953,595 2,527,970	\$ 1,095,560 2,712,411	\$ 1,333,736 2,915,474	\$ 2,860,786 7,583,909	\$ 3,100,703 6,861,043	7,891,090	
Total Revenues	3,481,565	3,807,971	4,249,210	10,444,695	10,029,806	11,813,965	
Total Neventies	0,401,000	0,007,071	4,240,210	10,444,000	10,020,000	11,010,000	
OPERATING EXPENSES							
Personal Services	962,888	763,224	842,333	2,888,664	2,684,913	2,468,402	
Employee Benefits	493,446	398,777	440,645	1,480,337	1,301,780	1,354,139	
Utilities & Communications	201,463	310,780	295,686	604,388	864,590	997,682	
Purchased Services	550,841	398,449	475,888	1,652,522	1,210,612	1,357,498	
Material & Supplies	499,112	502,165	536,814	1,497,335	1,605,689	1,317,702	
Office	89,557	59,788	56,720	268,670	204,757	204,851	
Administration	82,372	84,098	90,673	247,116	232,468	263,796	
Non-Capital Equipment	63,625	47,132	123,273	190,875	47,132	197,096	
Total Expenses	2,943,304	2,564,413	2,862,032	8,829,907	8,151,941	8,161,166	
AIRPORT OPERATING RESULTS	538,261	1,243,558	1,387,178	1,614,788	1,877,865	3,652,799	
FBO OPERATING RESULTS	103,663	241,447	461,153	310,988	746,469	1,088,427	
TOTAL OPERATING RESULTS	641,924	1,485,005	1,848,331	1,925,776	2,624,334	4,741,226	
OTHER REVENUES (EXPENSES)							
Interest Earnings	117,119	4,077	128,671	351,358	11,487	349,592	
Passenger Facility Charges	374,992	303,367	303,456	1,124,974	910,101	910,368	
ACAA Debt Service	(835,222)	(835,018)	(835,222)	(2,505,653)	(2,505,054)	(2,505,666)	
Grant Income	435,871	11,780	552,489	1,307,614	34,200	574,909	
Improvement Charges		30,700	30,700		92,100	92,100	
Total Other							
Revenues(Expenses)	92,760	(485,094)	180,094	278,293	(1,457,166)	(578,697)	
INCOME/(LOSS) BEFORE CAPITAL CONTRIBUTIONS	734,684	999,911	2,028,425	2,204,069	1,167,168	4,162,529	
AIRLINE INCENTIVES	(33,333)	(20,357)	(32,334)	(100,001)	(59,052)	(88,491)	
CAPITAL CONTRIBUTIONS	-	-	57,636	-	77,722	714,603	
INCREASE (DECREASE) IN NET POSITION	\$ 701,351	\$ 979,554	\$ 2,053,727	\$ 2,104,068	1,185,838	4,788,641	
NET POSITION, BEGINNING OF PERIOD				_	247,181,627	251,869,419	
NET POSITION, END OF PERIOD				<u>_</u>	\$ 248,367,465	\$ 256,658,060	
RECONCIATION TO AIRLINE FUNDS REMAI	NING:						
NET RESULTS BEFORE RESERVES	734,684	999,911	2,028,425	2,204,069	1,167,168	4,162,529	
Less: Capital Improvements	(287,072)	(275,000)	(287,072)	(861,215)	(825,000)	(861,215)	
Less: Reserve Requirements	(71,443)	(43,789)	(71,443)	(214,328)	(131,367)	(214,328)	
NET RESULTS	376,170	681,122	1,669,911	1,128,526	210,801	3,086,986	
Revenue Sharing:	2.3,0		.,,	.,0,0_0	,	-,-50,000	
Transfer to/from Airlines (50%)	188,085	340,561	834,955	564,263	105,401	1,543,493	
Authority Share (50%)	188,085	340,561	834,955	564,263	105,401	1,543,493	
Less: Airline Incentives	(33,333)	(20,357)	(32,334)	(100,001)	(59,052)	(88,491)	
Net Authority Share	\$ 154,752	\$ 320,204	\$ 802,621	\$ 464,262	\$ 46,349	\$ 1,455,002	

Albany County Airport Authority Operating Revenues For the three months ended March 31, 2023

ARLINE REVENUES COMMERCIAL Endoged Actual Actua		Current Month			Year to Date				
AIRLINE REVENUES COMMERCIAL Landing Fees-Signatory Aritina Apron Feas Gyco Disposal Fee CARGO Landing Fees-Signatory Landing Bridges Space Remtal Space Feet Signatory Landing Bridges Space Remtal Space Space Remtal Space Space Remtal Space Space Remtal Tortal Airline Rev'ENUES AIRPIELD Tarnant Maintenance Total Airlined Tenant Maintenance 2,500 3,715 15,649 7,500 42,245 20,957 TERMINAL Uilliny Reimbursement 1,000 2,581 Tarnant Maintenance 1,000 3,715 TERMINAL Uilliny Reimbursement 1,000 2,581 Tarnant Maintenance 1,100 3,				2022				2022	
COMMERCIAL Landing Fees-Non Signatory \$467.201 \$417.300 \$525.583 \$1.401,804 \$1.096,991 \$1.473.845 Landing Fees-Non Signatory \$5.230 \$0.0 \$0.0 \$15,800 \$0.0 \$0.0 \$1.600 \$0.0 \$1.600 \$0.0 \$1.600 \$0.0 \$1.600 \$0.0 \$0.0 \$0.0 \$1.600 \$0.0 \$1.600 \$0.0 \$0.0 \$0.0 \$1.600 \$0.0		Budget		Actual	Actu	al	Budget	Actual	Actual
Landing Fees Non Signatory	AIRLINE REVENUES								
Landing Fees-Non Signitatory 5,230 0 0 15,690 0 20,207 CARCIO Clayosal Fee 25,120 33,670 62,756 75,359 157,444 229,425 CARGO Landing Fees-Signatory 0 50,549 60,038 0 138,714 168,452 Landing Fees-Non Signitatory 0 3,949 60,038 0 138,714 168,452 Landing Fees-Non Signitatory 0 3,949 3,448 0 10,201 178,168 Space Rental 32,2979 473,853 562,108 968,937 1,421,559 1,666,325 Non-Signatory Per Turn Fee 750 2,787 783 2,250 3,488 787,370 77,814 77,816 77									
Alrine Apron Fees (72,926) 65,412 69,381 218,778 196,227 208,082 CARGO (Stycol Disposal Fee (25,120) 33,670 62,756 75,359 157,444 2294,255 CARGO Landing Fees-Non Signatory (. ,		,	\$ 52	- ,		. , ,	
Carpo Disposal Fee 25,120 33,670 62,756 75,359 157,444 229,425 CARGO Landing Fees-Signatory 0 3,949 3,448 0 10,201 9,795 TERMINAL Loading Bridges 59,389 48,040 59,389 178,168 144,120 178,168 Space Rental 322,979 473,853 552,108 99,937 142,1559 1,658,325 1,759,168							,		
CARGO Landing Fees-Non Signatory Landing Fees-Non Signatory TERMINAL Loading Bridges Space Rental Space Renta	•			,		,	,	,	,
Landing Feses-Signatory	•	20, 1,	20	33,070	· ·	2,730	75,559	157,444	229,425
Landing Fises-Non Signatory			0	50 549	6	0 308	0	138 714	166 452
TERMINAL Loading Bridges	0 0 ,			,					,
Space Rentar Name			-	2,212		-,	_		2,122
Non-Signatory Per Tum Fee 750 2,787 783 2,250 3,498 783 783 770	Loading Bridges	59,3	89	48,040	5	9,389	178,168	144,120	178,168
NON-ARLINE REVENUES 953,595	Space Rental	322,9	79	473,853	55	2,108	968,937	1,421,559	1,656,325
Non-AIRLINE REVENUES AIRCHELD Tenant Maintenance 2,500 3,715 15,649 7,500 42,245 20,957 Total Airfield 2,500 3,715 15,649 7,500 42,245 20,957 Total Airfield 2,500 3,715 15,649 7,500 42,245 20,957 TERMINAL Utility Reimbursement 2,000 2,581 3,759 6,000 7,573 9,377 Tenant Maintenance 1,713 0 550 5,140 0 0 2,180 Space Rent - Non Airline 73,160 69,634 18,851 219,479 209,267 57,1510 Space Rent - Fixed Non Airline 0 0 47,130 0 0 141,338 Food & Beverage 83,125 94,900 108,797 249,375 234,937 209,267 57,1510 249,375 234,937 209,267 37,1510 249,375 249,375 234,937 209,267 27,150 249,375 234,937 209,267 27,150 249,375 234,937 209,267 27,150 249,375 234,937 209,267 27,150 249,375 234,937 209,267 27,150 249,375 234,937 209,267 27,150 249,375 249,						783	2,250	3,498	783
AIRTEILD	TOTAL AIRLINE REVENUES	953,59	95	1,095,560	1,33	3,736	2,860,786	3,168,763	3,922,875
Tenart Maintenance									
Total Airfield		2.50	00	3 715	1	5.649	7 500	42 245	20 957
TERMINAL Utility Reimbursement									
Utility Reimbursement		_,•		-,0			.,	_,0	-,
Tenant Maintenance	TERMINAL								
Space Rent - Non Airline 73,160 69,634 18,851 219,479 209,267 57,161 Food & Beverage 83,125 94,900 108,797 249,375 234,937 298,424 Retail 73,625 113,153 86,734 220,875 171,600 217,150 Adwertising 9,050 18,100 0 27,150 28,107 0 ATM 1,650 (1,112) 1,744 4,950 2,168 4,965 Operating Permits 18,300 8,155 38,663 5,4900 37,555 90,110 Vending Machines 2,328 1,713 1,666 6,983 5,099 4,515 Baggage Carr Rentals 1,306 1,163 1,031 3,919 2,964 2,928 GROUND TRANSPORTATION 1,329,295 1,618,229 1,792,587 3,987,885 3,906,610 4,532,388 Rental Cars 427,500 303,810 273,430 1,282,500 792,269 998,179 Access Fees 17,136 18,725 </td <td>Utility Reimbursement</td> <td>2,00</td> <td>00</td> <td>2,581</td> <td></td> <td>3,759</td> <td>6,000</td> <td>7,573</td> <td>9,377</td>	Utility Reimbursement	2,00	00	2,581		3,759	6,000	7,573	9,377
Space Rent - Fixed Non Airline 0 0 47,130 0 0 141,389 Food & Beverage 83,125 94,900 108,797 249,375 234,937 296,424 Retail 73,625 113,153 86,734 220,875 171,600 217,150 Advortining 217,150 240,77 0 0 27,150 28,107 0 0 ATM 4,965 0,1112 1,744 4,950 2,168 4,965 0 0 2,168 4,965 0 0,933 5,099 4,515 5 3,683 5,990 37,555 90,110 Vending Machines 2,328 1,713 1,666 6,983 5,099 4,515 5 3,687 3,097 826,199 798,770 699,270 826,199 1,011 1,130 1,391 2,984 2,928 708,770 699,270 826,199 1,141,389 1,618,229 1,792,587 3,987,885 3,906,610 4,532,388 Rental Cars 427,500 303,810 273,430 1,282,500									,
Food & Beverage R3.125 94.900 108.797 249.375 234.937 296.424 Retail 73.625 113.153 86.734 220.875 71.1600 217.150 Advertising 9.050 18.100 0 0 27.150 28.107 0 ATM 1.650 (1.112) 1.744 4.950 2.68 4.965 Operating Permits 18.300 8.155 38.663 54.900 37.555 90.110 Vending Machines 2.328 1.713 1.666 6.983 5.099 4.515 Baggage Cart Rentals 1.306 1.163 1.031 3.919 2.964 2.928 Total Terminal 266.257 308.287 308.925 798.770 699.270 826.199 32.000 32.000 32.000 3.907.	•	73,10		,		,	,	,	,
Retail 73,625 113,153 86,734 220,875 171,600 217,150 Advertising 9,050 18,100 0 27,150 28,107 0 ATM 1,650 (1,112) 1,744 4,950 2,168 4,965 Operating Permits 18,300 8,155 38,663 54,900 37,555 90,110 Vending Machines 2,328 1,713 1,666 6,983 5,099 4,515 Baggage Cart Rentals 1,306 1,163 1,031 3,919 2,964 2,928 Total Terminal 266,257 308,287 308,925 798,770 699,270 826,199 GROUND TRANSPORTATION Parking 1,329,295 1,618,229 1,792,587 3,987,885 3,906,610 4,532,388 Rental Cars 427,500 303,810 273,430 1,282,500 792,659 998,179 Access Fees 17,136 18,725 40,202 5,407 57,960 71,201 TNCs 20,188 22,75	•					,			
Advertising 9,050 18,100 0 27,150 28,107 0 ATM 1,650 (1,112) 1,744 4,950 2,168 4,965 Operating Permits 18,300 8,155 38,663 54,900 37,555 90,110 Vending Machines 2,328 1,713 1,666 6,983 5,099 4,515 Baggage Cart Rentals 1,306 1,613 1,031 3,919 2,984 2,298 Total Terminal 266,257 308,287 308,925 798,770 699,270 826,199 GROUND TRANSPORTATION Parking 1,329,295 1,618,229 1,792,587 3,987,885 3,906,610 4,532,388 Rental Cars 427,500 303,810 275,827 3,987,885 3,906,610 4,532,388 Rental Cars 427,500 303,810 275,827 3,987,885 3,906,610 4,532,388 Rental Cars 427,500 303,810 275,287 40,002 51,407 57,960 71,201 TNCs </td <td>9</td> <td></td> <td></td> <td>,</td> <td></td> <td>,</td> <td>,</td> <td>- ,</td> <td></td>	9			,		,	,	- ,	
ATM					8	,			,
Operating Permits 18,300 8,155 38,663 54,900 37,555 90,110 Vending Machines 2,328 1,713 1,666 6,983 5,099 4,515 Baggage Cart Rentals 1,306 1,163 1,031 3,919 2,964 2,928 Total Terminal 266,257 308,287 308,925 798,770 699,270 826,199 GROUND TRANSPORTATION Parking 1,329,295 1,618,229 1,792,587 3,987,885 3,906,610 4,532,368 Rental Cars 427,500 303,810 273,430 1,282,500 792,659 998,179 Access Fees 17,136 18,725 40,202 51,407 57,960 71,201 TNCs 20,188 22,752 28,478 60,563 52,766 72,272 Garage Space Rent 8,376 8,445 6,911 25,129 25,336 20,733 Garage Klosk Rent 0 0 1,800 0 0 0 5,407,483 4,835,331 </td <td>9</td> <td></td> <td></td> <td></td> <td></td> <td></td> <td></td> <td>,</td> <td></td>	9							,	
Vending Machines 2,328 1,713 1,666 6,983 5,099 4,515 Baggage Cart Rentals 1,306 1,163 1,031 3,919 2,964 2,928 Total Terminal 266,257 308,287 308,925 798,770 699,270 826,199 GROUND TRANSPORTATION Parking 1,329,295 1,618,229 1,792,587 3,987,885 3,906,610 4,532,368 Rental Cars 427,500 303,810 273,430 1,282,500 792,659 998,179 Access Fees 17,136 18,725 40,202 51,407 57,960 71,201 TNCs 20,188 22,752 28,478 60,563 52,766 72,272 Garage Space Rent 8,376 8,445 6,911 25,129 25,336 20,733 Garage Kiosk Rent 0 0 1,800 0 5,407,483 4,835,331 5,700,153 OTHER AIRPORT Telephone System - Tenants 3,496 4,487 4,434 10,487						,			,
Baggage Cart Rentals	. •			,					,
Total Terminal	•			,					
Parking 1,329,295 1,618,229 1,792,587 3,987,885 3,906,610 4,532,368 Rental Cars 427,500 303,810 273,430 1,282,500 792,6559 998,179 Access Fees 17,136 18,725 40,202 61,407 57,966 72,272 Garage Space Rent 8,376 8,445 6,911 25,129 25,336 20,733 Garage Klosk Rent 0 0 0,1800 0 0 0 5,407 Total Ground Transportation 1,802,494 1,971,961 2,143,409 5,407,483 4,835,331 5,700,153 OTHER AIRPORT Telephone System - Tenants 3,496 4,487 4,434 10,487 13,441 13,282 Building Rental 11,686 11,367 11,643 35,059 34,090 34,919 Control Tower Rental 67,983 55,481 64,595 203,950 166,444 193,786 Air Cargo Facility 43,750 40,695 44,080 131,250 119,718<	00 0			308,287	30	8,925			
Parking 1,329,295 1,618,229 1,792,587 3,987,885 3,906,610 4,532,368 Rental Cars 427,500 303,810 273,430 1,282,500 792,6559 998,179 Access Fees 17,136 18,725 40,202 61,407 57,966 72,272 Garage Space Rent 8,376 8,445 6,911 25,129 25,336 20,733 Garage Klosk Rent 0 0 0,1800 0 0 0 5,407 Total Ground Transportation 1,802,494 1,971,961 2,143,409 5,407,483 4,835,331 5,700,153 OTHER AIRPORT Telephone System - Tenants 3,496 4,487 4,434 10,487 13,441 13,282 Building Rental 11,686 11,367 11,643 35,059 34,090 34,919 Control Tower Rental 67,983 55,481 64,595 203,950 166,444 193,786 Air Cargo Facility 43,750 40,695 44,080 131,250 119,718<	GROUND TRANSPORTATION								
Rental Cars 427,500 303,810 273,430 1,282,500 792,659 998,179 Access Fees 17,136 18,725 40,202 51,407 57,960 71,201 TNCs 20,188 22,752 28,478 60,563 52,766 72,201 Garage Space Rent 8,376 8,445 6,911 25,129 25,336 20,733 Garage Kiosk Rent 0 0 1,800 0 0 0 5,400 Total Ground Transportation 1,802,494 1,971,961 2,143,409 5,407,483 4,835,331 5,700,153 OTHER AIRPORT Telephone System - Tenants 3,496 4,487 4,434 10,487 13,441 13,282 Building Rental 11,686 11,367 11,643 35,059 34,090 34,919 Control Tower Rental 67,983 55,481 64,595 203,950 166,444 193,786 Air Cargo Facility 43,750 40,695 44,080 131,255 119,718		1,329,29	95	1,618,229	1,79	2,587	3,987,885	3,906,610	4,532,368
TNCs	Rental Cars								
Garage Space Rent Garage Kiosk Rent 8,376 8,445 6,911 25,129 25,336 20,733 Total Ground Transportation 1,802,494 1,971,961 2,143,409 5,407,483 4,835,331 5,700,153 OTHER AIRPORT Telephone System - Tenants 3,496 4,487 4,434 10,487 13,441 13,282 Building Rental 11,686 11,367 11,643 35,059 34,090 34,919 Control Tower Rental 67,983 55,481 64,595 203,950 166,444 193,786 Air Cargo Facility 43,750 40,6995 44,080 131,250 119,718 130,135 State Executive Hangar 103,924 103,924 103,924 311,771 311,771 311,771 311,771 311,771 11,717 T 11,71 11,71 11,71 11,71 11,71 11,71 11,71 11,71 11,71 11,71 11,71 11,71 11,71 11,71 11,771 311,771 311,771 311,771 311,771	Access Fees	17,13	36	18,725	4	0,202	51,407	57,960	71,201
Garage Kiosk Rent 0 0 1,800 0 0 5,400 Total Ground Transportation 1,802,494 1,971,961 2,143,409 5,407,483 4,835,331 5,700,153 OTHER AIRPORT Telephone System - Tenants 3,496 4,487 4,434 10,487 13,441 13,282 Building Rental 11,686 11,367 11,643 35,059 34,090 34,919 Control Tower Rental 67,983 55,481 64,595 203,950 166,444 193,786 Air Cargo Facility 43,750 40,695 44,080 131,250 119,718 130,135 State Executive Hangar 103,924 103,924 103,924 311,771	TNCs	20,18	88	22,752	2	8,478	60,563	52,766	72,272
Total Ground Transportation 1,802,494 1,971,961 2,143,409 5,407,483 4,835,331 5,700,153 OTHER AIRPORT		8,3							
OTHER AIRPORT Telephone System - Tenants 3,496 4,487 4,434 10,487 13,441 13,282 Building Rental 11,686 11,367 11,643 35,059 34,090 34,919 Control Tower Rental 67,983 55,481 64,595 203,950 166,444 193,786 Air Cargo Facility 43,750 40,695 44,080 131,250 119,718 130,135 State Executive Hangar 103,924 103,924 311,771	•								
Telephone System - Tenants 3,496 4,487 4,434 10,487 13,441 13,282 Building Rental 11,686 11,367 11,643 35,059 34,090 34,919 Control Tower Rental 67,983 55,481 64,595 203,950 166,444 193,786 Air Cargo Facility 43,750 40,695 44,080 131,250 119,718 130,135 State Executive Hangar 103,924 103,924 103,924 311,771 31	Total Ground Transportation	1,802,49	94	1,971,961	2,14	3,409	5,407,483	4,835,331	5,700,153
Building Rental 11,686 11,367 11,643 35,059 34,090 34,919 Control Tower Rental 67,983 55,481 64,595 203,950 166,444 193,786 Air Cargo Facility 43,750 40,695 44,080 131,250 119,718 130,135 State Executive Hangar 103,924 103,924 311,771 312,712 32,812 34,044<	OTHER AIRPORT								
Control Tower Rental 67,983 55,481 64,595 203,950 166,444 193,786 Air Cargo Facility 43,750 40,695 44,080 131,250 119,718 130,135 State Executive Hangar 103,924 103,924 103,924 311,771 31	Telephone System - Tenants	3,49	96	4,487		4,434	10,487	13,441	13,282
Air Cargo Facility 43,750 40,695 44,080 131,250 119,718 130,135 State Executive Hangar 103,924 103,924 103,924 311,771 311,771 311,771 T Hangars 10,937 11,316 11,844 32,812 34,044 40,360 Tie Downs 241 248 252 723 745 756 AV Gas Fuel Sales 0 0 0 0 140 0 Industrial Park 44,617 45,119 47,478 133,850 142,799 127,742 Land Rental 36,640 52,322 40,656 109,920 143,466 124,986 Eclipse Hangar 25,141 25,141 26,157 75,424 75,424 78,471 Hangar Rental 82,332 46,275 48,954 246,996 138,824 146,863 Antenna Space Rental 0 0 6,827 0 0 20,481 Internet and Cable Access 775 275 275 2,325 <td>Building Rental</td> <td>11,68</td> <td>86</td> <td>11,367</td> <td></td> <td></td> <td>35,059</td> <td></td> <td>34,919</td>	Building Rental	11,68	86	11,367			35,059		34,919
State Executive Hangar 103,924 103,924 103,924 311,771 311,771 311,771 T Hangars 10,937 11,316 11,844 32,812 34,044 40,360 Tie Downs 241 248 252 723 745 756 AV Gas Fuel Sales 0 0 0 0 140 0 Industrial Park 44,617 45,119 47,478 133,850 142,799 127,742 Land Rental 36,640 52,322 40,656 109,920 143,466 124,986 Eclipse Hangar 25,141 25,141 26,157 75,424 75,424 78,471 Hangar Rental 82,332 46,275 48,954 246,996 138,824 146,863 Antenna Space Rental 0 0 6,827 0 0 20,481 Internet and Cable Access 775 275 275 2,325 1,325 1,325 Fingerprinting 2,083 4,561 3,628 6,250 <t< td=""><td></td><td></td><td></td><td></td><td></td><td></td><td></td><td>,</td><td></td></t<>								,	
T Hangars 10,937 11,316 11,844 32,812 34,044 40,360 Tie Downs 241 248 252 723 745 756 AV Gas Fuel Sales 0 0 0 0 140 0 Industrial Park 44,617 45,119 47,478 133,850 142,799 127,742 Land Rental 36,640 52,322 40,656 109,920 143,466 124,986 Eclipse Hangar 25,141 25,141 26,157 75,424 75,424 78,471 Hangar Rental 82,332 46,275 48,954 246,996 138,824 146,863 Antenna Space Rental 0 0 6,827 0 0 20,481 Internet and Cable Access 775 275 2,325 1,325 1,325 Fingerprinting 2,083 4,561 3,628 6,250 8,430 7,591 Tenant Maintenance 167 0 0 500 0 0									
Tie Downs 241 248 252 723 745 756 AV Gas Fuel Sales 0 0 0 0 140 0 Industrial Park 44,617 45,119 47,478 133,850 142,799 127,742 Land Rental 36,640 52,322 40,656 109,920 143,466 124,986 Eclipse Hangar 25,141 25,141 26,157 75,424 75,424 78,471 Hangar Rental 82,332 46,275 48,954 246,996 138,824 146,863 Antenna Space Rental 0 0 6,827 0 0 20,481 Internet and Cable Access 775 275 2,325 1,325 1,325 Fingerprinting 2,083 4,561 3,628 6,250 8,430 7,591 Tenant Maintenance 167 0 0 500 0 0 Ebay/Scrap/Equipment Sales 417 854 272 1,250 1,265 917									,
AV Gas Fuel Sales 0 0 0 0 0 140 0 0 140 0 1 140 1 1 1 1 1					1				
Industrial Park 44,617 45,119 47,478 133,850 142,799 127,742 Land Rental 36,640 52,322 40,656 109,920 143,466 124,986 Eclipse Hangar 25,141 25,141 26,157 75,424 75,424 78,471 Hangar Rental 82,332 46,275 48,954 246,996 138,824 146,863 Antenna Space Rental 0 0 6,827 0 0 20,481 Internet and Cable Access 775 275 275 2,325 1,325 1,325 Fingerprinting 2,083 4,561 3,628 6,250 8,430 7,591 Tenant Maintenance 167 0 0 500 0 0 Ebay/Scrap/Equipment Sales 417 854 272 1,250 1,265 917 Utility Reimbursement 13,750 25,919 32,934 41,250 72,865 81,256 Reimb of Property Taxes 2,113 0 0 6,33		2.							
Land Rental 36,640 52,322 40,656 109,920 143,466 124,986 Eclipse Hangar 25,141 25,141 26,157 75,424 75,424 78,471 Hangar Rental 82,332 46,275 48,954 246,996 138,824 146,863 Antenna Space Rental 0 0 6,827 0 0 20,481 Internet and Cable Access 775 275 275 2,325 1,325 1,325 Fingerprinting 2,083 4,561 3,628 6,250 8,430 7,591 Tenant Maintenance 167 0 0 500 0 0 0 Ebay/Scrap/Equipment Sales 417 854 272 1,250 1,265 917 Utility Reimbursement 13,750 25,919 32,934 41,250 72,865 81,256 Reimb of Property Taxes 2,113 0 0 6,339 14,339 26,819 Other 6,667 464 (464) 20,0		44.6			4				
Eclipse Hangar 25,141 25,141 26,157 75,424 75,424 78,471 Hangar Rental 82,332 46,275 48,954 246,996 138,824 146,863 Antenna Space Rental 0 0 6,827 0 0 20,481 Internet and Cable Access 775 275 275 2,325 1,325 1,325 Fingerprinting 2,083 4,561 3,628 6,250 8,430 7,591 Tenant Maintenance 167 0 0 500 0 0 0 Ebay/Scrap/Equipment Sales 417 854 272 1,250 1,265 917 Utility Reimbursement 13,750 25,919 32,934 41,250 72,865 81,256 Reimb of Property Taxes 2,113 0 0 6,339 14,339 26,819 Other 6,667 464 (464) 20,000 5,067 2,320 Total Other Airport 456,718 428,447 447,491 <t< td=""><td></td><td></td><td></td><td></td><td></td><td>,</td><td></td><td></td><td></td></t<>						,			
Hangar Rental 82,332 46,275 48,954 246,996 138,824 146,863 Antenna Space Rental 0 0 6,827 0 0 20,481 Internet and Cable Access 775 275 275 2,325 1,325 1,325 Fingerprinting 2,083 4,561 3,628 6,250 8,430 7,591 Tenant Maintenance 167 0 0 500 0 0 Ebay/Scrap/Equipment Sales 417 854 272 1,250 1,265 917 Utility Reimbursement 13,750 25,919 32,934 41,250 72,865 81,256 Reimb of Property Taxes 2,113 0 0 6,339 14,339 26,819 Other 6,667 464 (464) 20,000 5,067 2,320 Total Other Airport 456,718 428,447 447,491 1,370,155 1,284,197 1,343,782						,			
Internet and Cable Access 775 275 275 2,325 1,325 1,325 Fingerprinting 2,083 4,561 3,628 6,250 8,430 7,591 Tenant Maintenance 167 0 0 500 0 0 Ebay/Scrap/Equipment Sales 417 854 272 1,250 1,265 917 Utility Reimbursement 13,750 25,919 32,934 41,250 72,865 81,256 Reimb of Property Taxes 2,113 0 0 6,339 14,339 26,819 Other 6,667 464 (464) 20,000 5,067 2,320 Total Other Airport 456,718 428,447 447,491 1,370,155 1,284,197 1,343,782 TOTAL NON AIRLINE REVENUES 2,527,970 2,712,411 2,915,474 7,583,909 6,861,043 7,891,090	Hangar Rental								146,863
Fingerprinting 2,083 4,561 3,628 6,250 8,430 7,591 Tenant Maintenance 167 0 0 500 0 0 Ebay/Scrap/Equipment Sales 417 854 272 1,250 1,265 917 Utility Reimbursement 13,750 25,919 32,934 41,250 72,865 81,256 Reimb of Property Taxes 2,113 0 0 6,339 14,339 26,819 Other 6,667 464 (464) 20,000 5,067 2,320 Total Other Airport 456,718 428,447 447,491 1,370,155 1,284,197 1,343,782 TOTAL NON AIRLINE REVENUES 2,527,970 2,712,411 2,915,474 7,583,909 6,861,043 7,891,090	Antenna Space Rental		0	0		6,827	0	0	20,481
Tenant Maintenance 167 0 0 500 0 0 Ebay/Scrap/Equipment Sales 417 854 272 1,250 1,265 917 Utility Reimbursement 13,750 25,919 32,934 41,250 72,865 81,256 Reimb of Property Taxes 2,113 0 0 6,339 14,339 26,819 Other 6,667 464 (464) 20,000 5,067 2,320 Total Other Airport 456,718 428,447 447,491 1,370,155 1,284,197 1,343,782 TOTAL NON AIRLINE REVENUES 2,527,970 2,712,411 2,915,474 7,583,909 6,861,043 7,891,090									1,325
Ebay/Scrap/Equipment Sales 417 854 272 1,250 1,265 917 Utility Reimbursement 13,750 25,919 32,934 41,250 72,865 81,256 Reimb of Property Taxes 2,113 0 0 6,339 14,339 26,819 Other 6,667 464 (464) 20,000 5,067 2,320 Total Other Airport 456,718 428,447 447,491 1,370,155 1,284,197 1,343,782 TOTAL NON AIRLINE REVENUES 2,527,970 2,712,411 2,915,474 7,583,909 6,861,043 7,891,090	· · ·								
Utility Reimbursement 13,750 25,919 32,934 41,250 72,865 81,256 Reimb of Property Taxes 2,113 0 0 6,339 14,339 26,819 Other 6,667 464 (464) 20,000 5,067 2,320 Total Other Airport 456,718 428,447 447,491 1,370,155 1,284,197 1,343,782 TOTAL NON AIRLINE REVENUES 2,527,970 2,712,411 2,915,474 7,583,909 6,861,043 7,891,090									
Reimb of Property Taxes 2,113 0 0 6,339 14,339 26,819 Other 6,667 464 (464) 20,000 5,067 2,320 Total Other Airport 456,718 428,447 447,491 1,370,155 1,284,197 1,343,782 TOTAL NON AIRLINE REVENUES 2,527,970 2,712,411 2,915,474 7,583,909 6,861,043 7,891,090					_				
Other 6,667 464 (464) 20,000 5,067 2,320 Total Other Airport 456,718 428,447 447,491 1,370,155 1,284,197 1,343,782 TOTAL NON AIRLINE REVENUES 2,527,970 2,712,411 2,915,474 7,583,909 6,861,043 7,891,090					3				
Total Other Airport 456,718 428,447 447,491 1,370,155 1,284,197 1,343,782 TOTAL NON AIRLINE REVENUES 2,527,970 2,712,411 2,915,474 7,583,909 6,861,043 7,891,090									
TOTAL NON AIRLINE REVENUES 2,527,970 2,712,411 2,915,474 7,583,909 6,861,043 7,891,090					44	<u>, , , </u>			
	•	/-		, .			, ,,,,,	, ,	, -, -
TOTAL REVENUES \$ 3,481,565 \$ 3,807,971 \$ 4,249,210 \$ 10,444,695 \$ 10,029,806 \$ 11,813,966									
	TOTAL REVENUES	\$ 3,481,50	65 \$	3,807,971	\$ 4,24	9,210	\$ 10,444,695	\$ 10,029,806	\$ 11,813,966

Albany County Airport Authority FBO Results For the three months ended March 31, 2023

	Current Month				Year to Date			
	2023	2022	2023	2023	2022	2023		
DEVENUES.	Budget	Actual	Actual	Budget	Actual	Actual		
REVENUES								
Retail Fuel Salas	ф <u>БОБ 000</u>	ф Г 40 7 00	ф 474.200	Ф 4 545 000	ф 4.270.000	ф 4.20E.022		
Jet A Fuel Sales	\$ 505,000			\$ 1,515,000				
AvGas Fuel Sales	21,233	27,336		63,700	63,551	59,493		
Commercial AvGas Fuel Sales	1,750	2,588		5,250	5,211	2,460		
Auto & Diesel Fuel Sales	19,583	27,322		58,750	97,973	92,205		
Retail Fuel Sales	547,567	568,036	521,405	1,642,700	1,545,628	1,539,191		
Into Plane Fees	45,000	60,300		135,000	159,130	177,305		
Fuel Farm Fees	57,625	74,887	77,156	172,875	196,503	202,693		
General Aviation Landing Fees	25,000	25,294	41,632	75,000	64,537	91,752		
Aircraft Parking Fees	42,298	55,732	60,876	126,893	111,150	128,584		
Deicing Services	180,254	210,014	526,555	540,762	945,437	1,867,067		
FBO Properties	44,913	31,043	37,947	134,739	95,996	104,044		
FBO Services	8,750	20,136	46,688	26,250	36,181	62,420		
TOTAL REVENUES	951,406	1,045,443	1,375,515	2,854,219	3,154,561	4,173,057		
COST OF SALES								
Fuel Costs - Jet A	274,167	219,010	214,162	822,500	638,685	757,078		
Fuel Discounts - Jet A	33,333	17,933	14,182	100,000	68,454	39,988		
Fuel Costs - SAF	0	0	0	0	0	0		
Fuel Costs - AvGas	15,102	18,965	15,875	45,305	44,318	48,102		
Fuel Discounts - AvGas	370	624		1,109	1,584	1,780		
Fuel Costs - Commercial AvGas	1,250	2,000	1,046	3,750	4,108	3,073		
Fuel Costs - Auto & Diesel	10,000	21,532	23,428	30,000	73,685	72,023		
Total Fuel Costs	334,221	280,064		1,002,664	830,834	922,045		
Deicing Costs - Type I & IV	153,998	134,503	331,444	461,994	642,231	1,195,522		
Catering, Oil & Other	375	0		1,125	0	0		
Total Cost of Sales	488,594	414,567		1,465,783	1,473,065	2,117,567		
Net Operating	462,812	630,876		1,388,436	1,681,496	2,055,490		
CATEGORY								
Personal Services								
Salaries	151,014	131,877	119,822	453,043	306,278	383,440		
Overtime	17,116	15,483	•	51,349	41,059	64,843		
Total Personal Services	168,131	147,361		504,392	347,337	448,283		
Employee Benefits	59,282	44,945		177,846	121,595	134,922		
Utilities & Communications	6,782	15,292		20,347	38,894	36,300		
Purchased Services	51,764	36,210		155,292	108,114	112,611		
Materials & Supplies	2.,	,	,	,	,	,		
Buildings	9,384	58,677	10,577	28,152	98,641	43,955		
Grounds	3,167	688	•	9,500	688	1,055		
Vehicles	39,058	46,719		117,173	113,926	94,960		
Total Materials & Supplies	51,608	106,083		154,824	213,254	139,971		
Admistrative Expenses	13,497	39,539		40,492	97,299	94,977		
Non-Capital Equipment	8,085	0	· ·	24,254	8,533	0		
TOTAL EXPENSES	359,149	389,429		1,077,448	935,027	967,063		
FBO Net Direct Cost	\$ 103,663	\$ 241,447	\$ 461,153	\$ 310,988	\$ 746,469	\$ 1,088,427		
	, ,,,,,,,,,,,,,,,,,,,,,,,,,,,,,,,,,,,,,	,	,	, 1,1,100		, ,,		

						Cumulative
			Budget	Actual	Variance	Variance
Airpo	ort Opera	ating Revenue	Zuugot	, 10100		
•	nues	g				
31	03013	Economy Parking	(712,500)	(298,282)	(414,218)	(414,218)
31	02051	Rental Car Concession	(1,282,500)	(998,179)	(284,321)	(698,539)
31	02020	Non-Airline Space Rental	(219,479)	(57,161)	(162,318)	(860,858)
31	01070	Hanger Rental NYS Executive Hang	(527,766)	(427,634)	(100,132)	(960,990)
31	01010	Landing Fees - Commercial/Signato	(1,567,500)	(1,473,845)	(93,655)	(1,054,645)
31	02054	Advertising	(27,150)	(, -,,	(27,150)	(1,081,795)
31	09005	Miscelleneous Income	(20,000)	(2,320)	(17,680)	(1,099,475)
31	01011	Landing Fees - Commercial/Non-Sig	(15,690)	(=,===)	(15,690)	(1,115,165)
31	01021	Apron Parking Fees - Commercial	(218,778)	(208,082)	(10,697)	(1,125,861)
31	01055	Control Tower Rental	(203,950)	(193,786)	(10,165)	(1,136,026)
31	03020	Contract Taxi	(8,556)	(253)	(8,303)	(1,144,329)
31	03300	Industrial Park	(133,850)	(127,742)	(6,108)	(1,150,437)
31	03040	Garage Space Rent	(25,129)	(20,733)	(4,395)	(1,154,832)
31	02053	Retail Concession	(220,875)	(217,150)	(3,725)	(1,158,557)
31	02056	Vending Machine Concession	(6,983)	(4,515)	(2,467)	(1,161,024)
31	02030	Non Signatory Per Turn Fee	(2,250)	(783)	(1,467)	(1,162,491)
31	01065	NE Quad Cargo Facility	(131,250)	(130,135)	(1,115)	(1,163,606)
31	02063	Internet & Cable Access	(2,325)	(1,325)	(1,000)	(1,164,606)
31	02057	Baggage Cart Concession	(3,919)	(2,928)	(991)	(1,165,597)
31	09008	Ebay/Scrap/Equipment Sales	(1,250)	(917)	(333)	(1,165,929)
31	01060	Building Rental	(35,059)	(34,919)	(140)	(1,166,069)
31	02011	Rental of Boarding Bridges	(178,168)	(178,168)	O O	(1,166,069)
31	02012	Baggage Claim Room	(418,280)	(418,280)	0	(1,166,069)
31	01071	Hangar Maintenance NYS Executive	(31,000)	(31,000)	0	(1,166,069)
31	02115	Payphones - Concessions	0	(- ,,	0	(1,166,069)
31	03023	Off-Airport Rental Cars	0		0	(1,166,069)
31	03280	Fuel Sales - AV Gas	0		0	(1,166,069)
31	02064	ATM Income	(4,950)	(4,965)	15	(1,166,054)
31	03200	Tie Downs	(723)	(756)	34	(1,166,021)
31	02105	Telephone - Monthly Usage	` o´	(489)	489	(1,165,532)
31	09001	Fingerprinting	(6,250)	(7,591)	1,341	(1,164,191)
31	03021	Limousines	(2,351)	(3,850)	1,499	(1,162,692)
31	02100	Telephone - Monthly Service	(10,487)	(12,794)	2,307	(1,160,385)
31	01075	Eclipse Hangar Rental	(75,424)	(78,471)	3,047	(1,157,338)
31	02025	Utility Reimbursement	(6,000)	(9,377)	3,377	(1,153,960)
31	03100	T-Hangar Rentals	(32,812)	(40,360)	7,548	(1,146,412)
31	03500	Tenant Maintenance	(13,140)	(23,137)	9,997	(1,136,415)
31	03027	TNCs	(60,563)	(72,272)	11,710	(1,124,706)
31	03022	Hotels	(4,875)	(16,900)	12,025	(1,112,681)
31	03024	Off-Airport Parking Facilities	(35,625)	(50,198)	14,573	(1,098,108)
31	01050	Land Rental	(109,920)	(124,986)	15,065	(1,083,042)
31	03010	Short Term Parking	(277,875)	(294,269)	16,394	(1,066,648)
31	03410	Reimbursement of Property Taxes	(6,339)	(26,819)	20,480	(1,046,169)
31	02010	Airline Space Rental	(1,214,244)	(1,238,046)	23,802	(1,022,366)
31	02062	Operating Permits	(54,900)	(90,110)	35,210	(987,157)
31	03405	Utility Reimbursements	(41,250)	(81,256)	40,006	(947,150)
31	02052	Food & Beverage Concession	(249,375)	(296,424)	47,049	(900,101)
31	01035	Glycol Disposal Fee	(75,359)	(229,425)	154,066	(746,035)
31	01012	Airfield Revenue Sharing	165,896		165,896	(580, 139)
31	03014	Employee Parking	(22,822)	(206,289)	183,467	(396,672)
31	02013	Terminal Revenue Sharing	663,586		663,586	266,914
31	03011	Long Term Parking	(2,974,688)	(3,733,465)	758,778	1,025,692
			(10,444,695)	(11,470,387)	1,025,692	
			. , , ,	,		

			Decelored	A -41	\/i	Cumulative
		_	Budget	Actual	Variance	Variance
FBO	Operatir	ng Revenue				
Reve	nues					
31	01510	Jet A Fuel Sales	(1,515,000)	(1,385,033)	(129,967)	(129,967)
31	01545	Properties	(134,739)	(104,044)	(30,695)	(160,662)
31	01511	AvGas Fuel Sales	(63,700)	(59,493)	(4,207)	(164,869)
31	01514	AvGas Fuel Sales-Commercial	(5,250)	(2,460)	(2,790)	(167,659)
31	01535	GA Parking Fees	(126,893)	(128,584)	1,691	(165,968)
31	01512	Auto Gas Fuel Sales	(21,250)	(26,499)	5,249	(160,720)
31	01530	GA Landing Fees	(75,000)	(91,752)	16,752	(143,968)
31	01513	Diesel Fuel Sales	(37,500)	(65,706)	28,206	(115,762)
31	01521	Fuel Farm Revenues	(172,875)	(202,693)	29,818	(85,943)
31	01550	Customer Services	(26,250)	(62,420)	36,170	(49,773)
31	01520	Into Plane Revenues	(135,000)	(177,305)	42,305	(7,468)
31	01543	Deicing Type IV - Consortium	(42,338)	(109,366)	67,029	59,561
31	01542	Deicing Type IV - Sprayed	(20,987)	(98,473)	77,486	137,047
31	01541	Deicing Type I - Consortium	(183,263)	(527,372)	344,110	481,157
31	01540	Deicing Type I - Sprayed	(294,175)	(1,131,855)	837,680	1,318,837
			(2,854,219)	(4,173,057)	1,318,837	

						Cumulative
			Budget	Actual	Variance	Variance
Air	port C	perating Expenses				
Salaı	ries Expe	ense				
34	12010	Overtime 1.5	160,140	208,357	(48,217)	(48,217)
34 34	12020 13000	Overtime 2.0 Temporary Help	10,233 625	26,497	(16,264) 625	(64,481) (63,856)
34	11005	Part Time/Seasaonal Salaries	100,862	19,715	81,146	17,290
34	11000	Salaries	2,616,804	2,212,905	403,899	421,189
		_	2,888,664	2,467,475	421,189	
Othe 35		yee Expenses Disability Insurance	30,823	40,472	(9,648)	(9,648)
35	29000	NYS Retirement	80,327	89,131	(8,804)	(18,452)
35	29001	TBI Retirement	66,033	69,564	(3,531)	(21,984)
35 35	22300 24010	Health Insurance - Vision Employee EAP Program	1,730 242	2,514 613	(784) (371)	(22,768) (23,138)
35		Other Post Employment Benefits (O	43,649	43,649	(371)	(23,138)
35	23000	Health Insurance - AFLAC	1,625	1,521	104	(23,034)
35	24015	Smoking Cessation Class	300	7.007	300	(22,734)
35 35	25005 26020	Uniform Purchases Unemployment Insurance	9,779 45,207	7,087 42,058	2,692 3,149	(20,042) (16,893)
35	24000	Medical Exams/Abstracts	5,525	2,235	3,290	(13,603)
35	25000	Uniforms & Laundry	15,728	7,205	8,523	(5,081)
35	22000	Health Insurance	773,572	753,752	19,820	14,739
35 35	21000 22200	Social Security Dental Insurance	211,297 38,672	184,950 10,735	26,347 27,937	41,086 69,024
35	26030	Workers Compensation	155,827	98,654	57,174	126,198
		·	1,480,337	1,354,139	126,198	
Utilit 36	31000	Electric	439,562	751,398	(311,836)	(311,836)
36	33000	Natural Gas	60,842	119,409	(58,567)	(370,403)
36	35000	Water	17,388	55,435	(38,048)	(408,451)
36 36	34000 36015	Sewer Telephones-Monthly Service	22,875 3,709	38,429 4,206	(15,554) (497)	(424,005) (424,502)
36	36017	Payphones Annual & Monthly Service	0,709	4,200	(497)	(424,502)
36	36012	Telephone - Sheriff	1,025	1,014	11	(424,491)
36	36018	Payphones - Monthly Usage	38	040	38	(424,454)
36 36	36011 36016	Telephone Charges-Long Distance Telephones-Monthly Usage	972 750	249 1	723 749	(423,731) (422,981)
36	36060	Cable Television	1,840	703	1,137	(421,844)
36	36010	Telephone Charges-Local	4,339	2,773	1,566	(420,279)
36	36032	Internet Access	18,525	14,448	4,077	(416,202)
36 36	36030 36020	Telephone-Cellular Telephone Repairs	17,640 14,884	6,954 2,332	10,686 12,552	(405,516) (392,964)
00	00020	relephone repairs	604,388	997,352	(392,964)	(002,004)
	hased So				,	(55.400)
37 37	44005 49040	Perimeter Security Professional Management	54,446 106,250	109,568 118,750	(55,122) (12,500)	(55,122) (67,622)
37	49015	Consultant	12,000	21,844	(9,844)	(77,466)
37	44030	Employee Shuttle Service	3,125	12,500	(9,375)	(86,840)
37	45010 42093	Refuse Removal Services	20,454	23,314	(2,861)	(89,701)
37 37	42093	Agency Fee Automotive Insurance	11,250 19,682	13,364 19,996	(2,114) (314)	(91,814) (92,128)
37	44010	Armored Car Service	1,089	1,193	(104)	(92,232)
37	42065	Crime Insurance	2,020	2,038	(18)	(92,250)
37 37	41020	Rates & Charges	0 0		0	(92,250)
37	44020 49010	Parking Valet Service Architectural Services	0		0	(92,250) (92,250)
37	42075	Violent and Malicious Acts	4,232	3,993	240	(92,010)
37	42095	Insurance Claims	3,875	3,585	290	(91,721)
37 37	42090 42070	Fiduciary Liability Public Official Liability	465 11,311	0 10,763	465 549	(91,256)
37 37	42070	Cyber Liability Insurance	13,292	12,509	783	(90,707) (89,924)
37	42060	Property Insurance	74,256	73,472	783	(89,141)
37	47000	Special Studies	11,250	10,000	1,250	(87,891)
37 37	42041	Environmental Liability GIS Services	11,858 6,000	8,888 2,684	2,971 3,316	(84,920)
37 37	47010 46020	Passenger Info Booth	6,000 37,782	2,684 32,093	3,316 5,689	(81,604) (75,915)
		-	•	•	•	/

Air	port C	Operating Expenses	Budget	Actual	Variance	Cumulative Variance
	<u>- </u>	· · · · · · · · · · · · · · · · · · ·				
37	hased Se 49005	ervices Appraisal	6,250		6,250	(69,665)
37	43000	Legal Services	12,500	4,977	7,523	(62,143)
37	46010	Public Relations	25,875	17,271	8,604	(53,539)
37	41010	Financial Services	50,000	40,435	9,565	(43,973)
37		Artistic Exhibits	25,419	12,140	13,279	(30,695)
37	49070		25,000	450 500	25,000	(5,695)
37 37	45000	Janitorial Services	183,542 37,500	150,590	32,952	27,258
37		Advertising Public Safety	722,635	679,337	37,500 43,298	64,758 108,056
37	49020	Engineering Services	61,250	1,589	59,661	167,717
37	49060	Code Enforcement	29,050	(35,211)	64,261	231,978
37	42010	Airport Liability Insurance	68,864	925	67,939	299,917
			1,652,522	1,352,605	299,917	
	erial & Su		04.500	470 400	(04.000)	(04.000)
38 38		Snow Removal Services Snow Equipment Repair & Maintena	94,500	176,199	(81,699)	(81,699)
38	54050 51019	• •	22,500 102,496	81,297 151,677	(58,797) (49,180)	(140,495) (189,676)
38	51013		25,000	65,607	(40,607)	(230,283)
38	53048	Snow Removal Supplies	15,250	51,387	(36,137)	(266,421)
38	54011	Diesel Fuel	40,000	71,039	(31,039)	(297,459)
38	54070	Vehicle Shop Tools & Supplies	11,250	26,468	(15,218)	(312,677)
38	53090	T-Hangar Maintenance	2,375	17,540	(15,165)	(327,842)
38		Landscaping	32,125	46,577	(14,452)	(342,294)
38 38		Vehicle/Equipment Tires Gasoline	7,250	21,259	(14,009) (11,100)	(356,302)
38	51017		20,000 5,625	31,100 11,751	(6,126)	(367,403) (373,529)
38	54012		5,875	11,454	(5,579)	(379,108)
38	52020		11,250	12,310	(1,060)	(380,167)
38	52031		63,812	64,841	(1,029)	(381,196)
38	51011	Airfield Lighting	25,000	25,694	(694)	(381,890)
38	54030	General Equipment Repair & Mainte	20,000	20,405	(405)	(382,295)
38	54022		1,600	1,879	(279)	(382,574)
38 38	52059 53085	Storage Space Rental Land Lease	1,875	2,122	(247) 0	(382,822) (382,822)
38	54040	Heavy Equipment Maintenance	3,859 15,000	3,859 14,795	205	(382,617)
38	53020	Fencing	225	14,700	225	(382,392)
38	51057	•	50,000	49,747	253	(382,139)
38	52041	Fire Equipment Testing	1,231	907	324	(381,815)
38	54060	Mower Repair & Maintenance	3,500	3,089	411	(381,404)
38	52040	Fire Equipment Services	2,162	1,711	451	(380,953)
38	51055	Water District Charges	6,250	5,398	852	(380,101)
38 38	53078 51032	Liquid Waste Disposal Hazardous Material Supplies	900 1,250	239	900 1,011	(379,201) (378,190)
38	54045	ARFF Vehicle Repair & Maintenanc	4,500	3,244	1,256	(376,934)
38	52080	Sign Expense	1,625	225	1,400	(375,535)
38	53070	Hazardous Waste Management	1,400		1,400	(374,135)
38	51014	Pavement Repairs	1,500		1,500	(372,635)
38	52071	ID Tags	9,000	7,499	1,502	(371,133)
38	51052	Wastewater Conveyance	1,875	0.40	1,875	(369,258)
38	53041	Traffice Light Repairs	3,000	840	2,160	(367,098)
38 38	51010 53060	Fencing Dump Fees - Landfill	2,250 2,995	65 635	2,185 2,360	(364,913) (362,553)
38	52034	Roof	6,250	3,823	2,427	(360,127)
38	52036	Automatic Door Repairs & Supplies	3,000	458	2,542	(357,585)
38	51054	Sewer District Charges	7,875	5,000	2,875	(354,710)
38	51030	EMS Supplies	5,200	2,186	3,014	(351,695)
38	53040	Sign Expense	3,500	125	3,375	(348,320)
38	54015	CNG Fuel	5,750	2,336	3,414	(344,906)
38	52014	Key Access System	4,125	11 647	4,125	(340,781)
38 38	52037 53045	Pest Control Catch Basin Maintenance	16,613 5,000	11,647	4,967 5,000	(335,815) (330,815)
38	53045	NYS Police Hangar Maintenance	31,250	25,082	6,168	(324,647)
38	52032	Elevator Repairs & Supplies	29,000	22,457	6,543	(318,104)
38	53071	Wildlife Hazard Management	9,500	2,317	7,183	(310,921)
38	52010	Alarm & PA Systems	20,875	13,549	7,326	(303,595)

						Cumulative
			Budget	Actual	Variance	Variance
Air	port C	perating Expenses				
	rial & Su					
38		Pavement Repairs	25,000	16,951	8,049	(295,545)
38	51015	Apron Maintenance	14,750	5,219	9,531	(286,014)
38	51033	ARFF Foam	10,508	4 407	10,508	(275,506)
38		US Customs	12,150	1,497	10,653	(264,853)
38 38		Flight Information Displays CCTV Repair	10,963	266	10,697	(254,156)
38		Runway Painting	15,000 11,250	4,113	10,887 11,250	(243,270) (232,020)
38		Vehicle Repair & Maintenance	21,000	5,837	15,163	(216,857)
38		ARFF Supplies	22,390	6,845	15,545	(201,312)
38		Window Washing	28,050	11,099	16,951	(184,361)
38		Rubber Removal	20,000	11,000	20,000	(164,361)
38		Plumbing Repairs & Supplies	41,000	19,433	21,567	(142,794)
38		Card Access System	36,500	11,550	24,950	(117,843)
38		HVAC	67,875	36,350	31,525	(86,319)
38	52062	Janitorial Supplies	64,906	30,652	34,254	(52,065)
38	52051	Control Tower Maintenance	139,000	49,000	90,000	37,936
38	52060	Building Maintenance	188,750	40,842	147,908	185,843
		·	1,497,335	1,311,492	185,843	
Offic		istration	, - ,	,- , -	,	
39	66000	Dues & Subscriptions	13,769	34,142	(20,373)	(20,373)
39	66061	EZ Pass Fees	30,000	41,972	(11,972)	(32,345)
39		Credit Card Service Charges	137,500	143,479	(5,979)	(38,325)
39		Advertising - Public Meetings	5,500	9,007	(3,507)	(41,832)
39		Bank & Paying Agent Fees	1,750	4,000	(2,250)	(44,082)
39		Property Taxes	9,500	11,089	(1,589)	(45,671)
39	55060	Office Supplies	7,591	8,283	(691)	(46,362)
39		Reference Materials	425	970	(545)	(46,907)
39	55010	Office Equipment Rental	3,570	3,722	(152)	(47,059)
39	66011	Authority Board Travel & Education	125		125	(46,934)
39		AAAE	163		163	(46,772)
39	55011	Copy Machine Use	250	40.050	250	(46,522)
39		Payroll Services	10,625	10,350	275	(46,247)
39		Office Equipment Service Agreemer	2,350	1,920	430	(45,817)
39 39		Authority Management Travel & Edu	5,900	5,420	480 625	(45,337)
39	66020	Tuition Reimbursement Licenses & Permits	625 962		962	(44,712)
39		Postage	2,250	1,157	1,093	(43,750) (42,657)
39		Outside Functions	1,250	1,137	1,250	(41,407)
39		Function Refreshments	3,750	2,313	1,437	(39,969)
39	55031	Parking Ticket Stock	1,750	2,010	1,750	(38,219)
39		Printed Forms / Letterhead	2,087	147	1,940	(36,279)
39	55032	Printing Outside Services	5,000	2,292	2,708	(33,571)
39	55016	Computer Equipment	56,777	48,609	8,167	(25,404)
39	55020	Office Furniture & Fixtures	9,162	969	8,194	(17,210)
39	55014	Computer Systems	16,525	1,532	14,993	(2,217)
39	66010	Training / Travel	36,322	12,332	23,990	21,773
39	55015		150,308	124,323	25,985	47,758
			515,786	468,028	47,758	
Non-		Equipment	•	•		
41	83000	Equipment	190,875	147,410	43,465	43,465
			190,875	147,410	43,465	
			8,829,907	8,098,501	731,406	

			Budget	Actual	Variance	Cumulative Variance
FB(О Оре	erating Expenses				
Cost	of Good	Sold (FBO)				
32	51111	Deicing Type I - Constortium	183,263	557,379	(374,116)	(374,116)
32	51110	Deicing Type I - Sprayed	220,730	443,576	(222,846)	(596,963)
32 32	51112 51113	Deicing Type IV - Sprayed Deicing Type IV - Consortium	15,665 42,338	84,894	(69,230)	(666,192)
32	51113	Fuel Costs - Auto Gas	42,336	109,673 22,872	(67,335) (22,872)	(733,527) (756,400)
32	51107	Fuel Costs - Diesel	30,000	49,151	(19,151)	(775,550)
32	51103	Fuel Costs - AvGas	45,305	48,102	(2,797)	(778,348)
32	51104	AvGas Discounts	1,109	1,780	(671)	(779,019)
32 32	51126 51125	TKS Oil	500 625		500 625	(778,519)
32	51123	Fuel Costs-AvGas Commercial	3,750	3,073	677	(777,894) (777,217)
32	51102	Jet A Discounts	100,000	39,988	60,012	(717,206)
32	51101	Fuel Costs - Jet A	822,500	757,078	65,422	(651,784)
			1,465,783	2,117,567	(651,784)	
	ries Expe		E4 240	04.040	(40,404)	(40.404)
34 34	12010 11000	Overtime 1.5 Salaries	51,349 453,043	64,843 383,440	(13,494) 69,603	(13,494) 56,109
J -1	11000	Galaries	504,392	448,283	56,109	30,103
Othe	r Employ	yee Expenses	304,332	440,200	50,105	
35		Uniform Purchases	2,875	9,269	(6,394)	(6,394)
35		Unemployment Insurance	7,192	8,688	(1,496)	(7,890)
35		NYS Disability	1,055	928	126	(7,764)
35 35	29001 24000	Retirement Medical Exams	4,190 375	3,869	320 375	(7,443) (7,068)
35		Dental Insurance	494		494	(6,575)
35		Uniforms & Laundry	1,663	783	880	(5,695)
35	21000	Social Security	38,272	33,807	4,465	(1,230)
35	22000	Health	121,733	77,578	44,154	42,924
			177,846	134,922	42,924	
Utiliti 36	33000	Natural Gas	6,700	14,959	(8,259)	(8,259)
36	31000	Electric	10,575	16,604	(6,029)	(14,288)
36	35000	Water	500	1,824	(1,324)	(15,612)
36	36035	Radio Communications	101	426	(325)	(15,936)
36	36033	Wireless	714	856	(142)	(16,078)
36 36	36011 36010	Telephone Charges-Long Distance Telephone Charges-Local	49 55		49 55	(16,029)
36	36060	Cable Television	1,652		1,652	(15,974) (14,322)
00	00000	Cable Televicien	20,347	34,669	(14,322)	(11,022)
Purc	hased So	ervices	_0,0	0.,000	,	
37		Refuse Removal Services	662	909	(247)	(247)
37	46010	Public Relations	10,500	10,500	0	(247)
37 37	42041 42095	Environmental Liability Insurance Claims	11,858 5,000	11,431	427 5,000	180 5,180
37	49040	Professional Management	66,350	57,650	8,700	13,880
37	42060	Property Insurance	15,750	5,786	9,964	23,844
37	42010	Airport Liability	45,171	0	45,171	69,015
		-	155,292	86,277	69,015	
Mate 38	rial & Su 54011	pplies Diesel Fuel	17,500	25,503	(8,003)	(8 003)
38	54040	Heavy Equipment Maintenance	30,375	38,107	(7,732)	(8,003) (15,735)
38	52031	Electrical Repairs & Supplies	2,925	9,037	(6,112)	(21,847)
38	52060	Building Maintenance	10,210	16,234	(6,024)	(27,871)
38	52033	HVAC	6,750	9,085	(2,335)	(30,206)
38	52035	Plumbing Repairs & Supplies	1,375	3,191	(1,816)	(32,022)
38 38	52062 52032	Janitorial Supplies Elevator Repairs & Supplies	2,250 875	2,757 1,297	(507) (422)	(32,529) (32,950)
38	52032	Roof	875	1,297 847	(422) 28	(32,950)
38	54022	Vehicle Communications Equipmen	250	0	250	(32,672)
38	52036	Automatic Door Repairs & Supplies	500		500	(32,172)
38	52063	Window Washing	517		517	(31,656)
38	54021	Vehicle Repair & Maintenance	625		625	(31,031)
38 38	54070 54013	Vehicle Shop Tools & Supplies Vehicle/Equipment Tires	625 3,250	2,341	625 909	(30,406) (29,496)
55	0-7010	volucio, Equipinont Tilos	0,200	۷,04۱	303	(20,400)

FB	О Оре	erating Expenses	Budget	Actual	Variance	Cumulative Variance
Mate	rial & Su	pplies				
38		Gasoline	3,000	2.058	942	(28,555)
38	52010	Alarm & PA Systems	1,875	200	1,675	(26,880)
38	54031	Quality Control Equipment	1,750		1,750	(25,130)
38	54030	General Equipment Repair/Maint	18,854	12,334	6,520	(18,610)
38	53078	Liquid Waste Disposal	9,500	775	8,725	(9,885)
38	54075	Fuel Truck Lease	40,944	14,244	26,700	16,815
		•	154,824	138,009	16,815	
Offic	e/Admin	istration	•	•		
39	66060	Credit Card Service Charges	16,000	52,880	(36,880)	(36,880)
39	66000	Dues & Subscriptions	4,675	15,690	(11,015)	(47,895)
39	66015	Incentives	7,500	12,547	(5,047)	(52,942)
39	66010	Training/Travel	1,125	4,039	(2,914)	(55,856)
39	55070	Payroll Services	4,750	5,814	(1,064)	(56,920)
39	55030	Printed Forms/Letterhead	50	311	(261)	(57,181)
39	55010	Office Equipment Rental	350	436	(86)	(57,267)
39	55012	Office Equipment Service Agreemer	125	156	(31)	(57,299)
39	55032	Printing Outside Services	75		75	(57,224)
39	55014	Computer Systems	250		250	(56,974)
39	55060	Office Supplies	1,250	715	535	(56,438)
39	55015	Hardware/Software Maint Agreemer	3,317	2,326	991	(55,447)
39	55016	Computer Equipment	1,025		1,025	(54,422)
			40,492	94,914	(54,422)	
Non-	Capital E	Equipment				
41	83000	Equipment	24,254		24,254	24,254
			24,254		24,254	
			2,543,231	3,054,641	(511,409)	

Notes to Financial Statements

1. Accounting Basis

This financial information is presented for the purposes of comparing budget to actual results and for indicating generally how revenues and expenses have compared to budgeted revenues and expenses through on a monthly basis. The financial information presented herewith is prepared on the Albany County Airport Authority's budgetary basis of accounting.

This report includes preliminary operating and performance statistics, and financial forecasts based upon the budgetary basis of accounting estimates that involve uncertainties that could result in actual financial results differing materially from preliminary estimates.

2. Cash Reserves

2023 Operating Budget - Airport	\$35,719,629
2023 Operating Budget – FBO	10,172,924
	\$45,892,553

(\$45,892,553/12) Monthly Operating Outflow \$3,824,379

Months Operating Reserves Unrestricted \$28,671,104/\$3,824,379 ~ 7.49 months

Months Operating and Renewal Reserves \$8,223,291/\$3,824,379 ~ 2.15 months

	Unrest.	Restr	Total
Aug20 Sep20 Oct20 Nov20 Dec20 Jan21 Feb21 Mar21 Aug21 Jun21 Jul21 Aug21 Sep21 Oct21 Nov21 Dec21 Jan22 Feb Mar Apr May Jun Jul Aug Sep Oct Nov Dec Jan23 Feb23 Mar23	4.83714300263302855.5.5.5.5.5.5.5.5.5.6.6.6.5.5.7.88.8.2.2.9.8992119911128553.6.2.2.9.8.9.2.6.2.2.9.8.9.2.6.2.2.9.8.9.2.6.2.2.9.8.9.2.6.2.2.9.8.9.2.6.2.2.9.8.9.2.6.2.2.9.8.9.2.6.2.2.9.8.9.2.6.2.2.9.8.9.2.6.2.2.9.8.9.2.6.2.2.9.8.9.2.6.2.2.9.8.9.2.6.2.2.9.8.9.2.6.2.2.9.8.9.2.6.2.2.9.8.9.2.2.9.2.9	2.0 2.0 2.0 2.0 2.0 2.0 2.1 2.1 2.1 2.1 2.1 2.1 2.0 2.0 2.0 2.0 2.0 2.1 2.1 2.1 2.1 2.1 2.1 2.1 2.1 2.0 2.0 2.0 2.0 2.1 2.1 2.1 2.1 2.1 2.1 2.0 2.0 2.0 2.0 2.0 2.0 2.0 2.0 2.0 2.0	6.85 7.37 7.31 7.14 7.63 7.22 7.26 6.73 7.71 8.08 8.32 8.32 8.29 8.51 8.51 8.51 8.93 9.26 10.23 10.26 10.23 9.95 9.95 9.59

3. Accounts Receivable

The amount of accounts receivables, shown as days of average annual (2023 Budget) daily revenues, is as follows:

\$58,287,414 / 365 = \$159,691 \$433,456 / \$159,691 = 2.71

Jun21 Jul21	4.98 5.70
Aug21	14.74
Sep21 Oct21	12.92
Oct21 Nov21	19.20 17.06
Dec21	17.14
Jan22	14.98
Feb Mar	12.53 7.80
Apr	11.80
May	17.96
Jun Jul	4.60 7.26
Aug	8.34
Sep	2.86
Oct Nov	6.40 8.23
Dec	3.23
Jan23	6.96
Feb Mar	4.99 2.71
IVIGI	2./1

4. Capital Assets

The following are capital expenditures that are greater than \$50,000 and have a useful life greater than one year:

	Collected
Land	\$ 48,201,829
Buildings	247,884,827
Equipment	20,162,269
Improvements	281,299,716
•	597,548,641
Accumulated Depreciation	(<u>339,687,644</u>)
	257,860,997
Construction In Progress	<u>11,309,521</u>
_	\$269,170,518

5. COVID Relief Funding

The following are grant amounts awarded to the Authority. Revenue is recognized when expenses are submitted for reimbursement, not when they are awarded.

	Awarded	Collected	
AIP143-CARES	\$15,277,876	\$15,277,876	С
AIP144-CHRSSA		540,709	
AIP145-CHRSSA	320,510	320,510	С
AIP148-ARPA	12,113,224	-	
AIP149-Con Reli	ef 1,282,039	-	
Jobs Act of 21 ¹	28,551,945		
	\$62,639,511	\$15,277,876	

¹ Aka Bipartisan Infrastructure Law, 2022 appropriation \$5,568,244, award pending.
² Closed, March 2022

³ Must collect by March 19, 2025

Albany International Airport For the three months ended March 31, 2023

	C Budget	current Month	2023	Budget	Year to Date 2022	2023	12 Month 2022	n Running 2023
Statistics								
Enplanements	116,667 -7.4%	107,454	108,087 0.6%	350,000	263,494	299,280 13.6%	1,133,726	1,326,315 17.0%
Operations Passenger	2,187	2,440	2,497	6,560	6,350	7,067	26,022	29,831
Cargo	251	290	250	754	766	702	3,446	3,282
Charter, Corporate & Diversions	312	300	394	936	799	952	3,525	4,306
General Aviation	1,250	957	1,039	3,750	2,588	2,678	14,025	14,611
Military Total Operations	292 4,292 2.1%	325 4,312	201 4,381 1.6%	875.00 12,875	818 11,321	429 11,828 4.5%	3,267 50,285	2,203 54,233 7.9%
Landed Weight (1,000)	111,250 13.0%	118,021	125,718 6.5%	333,750	310,558	352,575 13.5%	1,236,744	1,491,479 20.6%
Cargo/Mail & Express	1,838 -4.3%	1,795	1,758 -2.0%	5,513	4,865	4,565 -6.2%	22,614	20,783 -8.1%
Jet A Gallons	116,667 -4.7%	106,673	111,179 4.2%	350,000	288,884	272,559 -5.7%	1,339,020	1,242,697 -7.2%
AvGas Gallons	4,417 -25.0%	4,285	3,313 -22.7%	13,250	10,445	9,690 -7.2%	52,420	67,494 28.8%
Deicing Consortium	6,250	6,912	9,427	18,750.00	37,468	42,076	55,771	63,315
Deicing sprayed/retail	7,092	8,943	17,956	21,275.00	35,262	60,809	54,903	90,333
Parking Revenue Revenue per enplanement Transactions Average transaction	\$ 11.39	\$ 1,618,229 \$ 15.06 47,010 \$ 34.42	50,941	\$ 3,987,885 \$ 11.39	\$ 3,906,610 \$ 14.83 111,169 \$ 35.14	130,833	\$ 11,979,136 \$ 10.57 467,393 \$ 25.63	550,389
Concession Sales Rental Cars Revenue per enplanement		\$ 3,228,951 \$ 30.05	\$ -		\$ 8,117,428 \$ 30.81	\$ -	\$ 53,103,194 \$ 46.84	\$ -
Food and Beverage Revenue per enplanement		\$ 777,917 \$ 7.24	\$ -		\$ 1,853,025 \$ 7.03	\$ -	\$ 6,821,476 \$ 6.02	\$ -
Retail Revenue per enplanement		\$ 334,500 \$ 3.11	\$ -		\$ 801,036 \$ 3.04	\$ -	\$ 3,760,946 \$ 3.32	\$ -

SCHEDULED AIRLINE PASSENGER SERVICE

Monthly Scheduled Flights are as follows:

	Airlines		Non-Stop Destination	Scheduled	Average Flights	Monthly Seats	Monthly Landed		rojected Load
		Airports	Cities ⁽¹⁾	Flights	per Day	Available	Weight (lbs.)	Enplane.	Factor
Jan2020	7	17	13	1,391	44.9	141,803	147,829,062	114,119	80.5%
Jan2021	7	15	11	622	20.6	56,129	58,693,922	25,665	45.7
Jan2022	7	18	13	1,066	34.4	111,340	107,337,992	74,020	66.5
Apr22	7	19	13	1,275	42.5	130,529	125,318,092	113,430	86.9
May22	7	21	15	1,282	41.4	133,592	129,745,040	109,543	82.0
Jun22	7	22	15	1,274	42.5	139,005	131,608,948	113,139	81.4
Jul22	7	22	15	1,394	45.0	154,418	148,924,672	131,337	85.0
Aug22	7	20	14	1,372	44.3	152,326	150,210,904	132,892	87.2
Sep22	7	20	14	1,208	40.3	132,256	123,038,424	110,210	83.3
Oct22	7	20	14	1,218	39.4	131,673	122,245,126	119,918	91.1
Nov22	6	21	15	1,145	38.2	120,716	116,088,296	102,991	85.3
Dec22	6	21	15	1,165	37.6	124,744	122,715,142	93,607	75.0
Jan23	6	19	13	1,140	36.8	120,608	116,740,592	93,882	77.8
Feb23	6	20	14	1,141	36.8	120,072	116,999,582	97,311	81.0
Mar23	6	20	14	1,321	42.6	140,331	136,110,262	108,087	77.0
Apr23	6	19	13	1,303	43.4	139,097	132,131,600	112,668	81.0E
May23	6	18	12	1,293	41.7	137,445	129,031,742	119,320	86.8E
•	-	_	_	,		,	, ,	,	

⁽¹⁾ Five (5) cities may be served by two or more airports; Chicago (ORD/MDW), New York (EWR/LGA) Orlando (MCO/SFB), Tampa (TPA/PIE/PGD), and Washington DC (DCA/IAD).

Weekly schedule flight changes are as follows:

							Year-To-Date (net)					
			Week Week			Week			Week			
			<u>#17-2023</u>	+	(-)#	21-2023	<u> </u>	#04-202	3 +	(-) :	<u> </u>	#22-2022
1	ATL	Atlanta, GA	20	-	-	20		20	1	(1)	20	21
2	BDL	Hartford, CT	-	-	-	-		-	-	-	-	-
3	BWI	Baltimore, MD	33	-	(2)	31		26	8	(3)	31	27
4	MDW	Chicago-Midway	12	-	-	12		12	-	-	12	13
5	ORD	Chicago-O'Hare	35	4	-	39		25	14	-	39	41
6	CLT	Charlotte, NC	20	-	(1)	19		20	1	(2)	19	21
7	DEN	Denver, CO	-	-	-	-		-	-	-	-	-
8	DTW	Detroit, MI	25	2	-	27		28	3	(4)	27	26
9	FLL	Fort Lauderdale, FL	7	-	(3)	4		6	3	(5)	4	7
10	RSW	Fort Myers, FL	-	-	-	-		-	-	-	-	-
11	MIA	Miami, FL	-	-	-	-		1	-	(1)	-	-
12	MSP	Minneapolis, MN	-	-	-	-		-	-	-	-	-
13	MYR	Myrtle Beach, SC	2	-	-	2		-	2	-	2	1
14	BNA	Nashville, TN	2	-	-	2		3	-	(1)	2	2
15	EWR	Newark, NJ	20	-	(6)	14		14	6	(6)	14	13
16	LGA	New York, LaGuardia	24	-	-	24		24	-	-	24	18
17	MCO	Orlando, FL	20	-	(2)	18		15	7	(4)	18	18
18	SFB	Orlando/Sanford, FL	2	-	(2)	-		2	2	(4)	-	2
19	PHL	Philadelphia, PA	21	-	-	21		20	1	-	21	25
20	RDU	Raleigh-Durham, NC	-	-	-	-		-	-	-	-	2
21	PGD	Tampa/Punta Gorda, FL	2	-	-	2		2	5	(5)	2	2
22	TPA	Tampa, FL	7	-	-	7		2	7	(2)	7	1
23	PIE	Tampa/St. Pete, FL	2	-	-	2		2	2	(2)	2	2
24	DCA	Washington DC-Reagan	25	-	-	25		26	-	(1)	25	25
25	IAD	Washington DC-Dulles	21	-	-	21		21	-	-	21	21
			300	6	(16)	290		269	62	(41)	290	288

March 2023 Monthly Financial Report

AGENDA ITEM NO. 5

Project Development



PROJECT STATUS REPORT

May 8, 2023

I. <u>AIRSIDE IMPROVEMENTS</u>

A) Rehabilitation of Concourse A (Contract S-22-1127)

Fennick McCredie Architecture will be the project designers. Fennick McCredie has done a site walk through and has begun the design. FM presented design concepts to ACAA and they scheduled geotechnical work for the apron and additional jetbridges design. FM had a drilling crew on the airfield around A Concourse, in preparation for the additional jetbridge design.

B) Air Cargo Pavement Rehabilitation (Contract S-22-1114)

Passero Associates has completed the process of investigating of the concrete pavement failure on the south end of the Air Cargo apron (leased by UPS) and completed the design for the repair and replacement of the pavement. Passero has been working with ACAA to get the project advertised and bid. Airport Operations, Passero, ACAA are working with UPS to relocate their operation during construction. The construction bid will be an action item for later in this Board meeting.

C) Airport Access Gates and Gate Controllers (Contract S-23-1146)

C & S Engineering were retained to do an evaluation of the perimeter security fence access gates. They prepared a comprehensive report, which outlined the need for repair or replacement of motorized and swing gates. C & S was then directed to prepare a set of bid documents using the information from their report. This project will be advertised for bid in mid-May.

D) Runway 10-28 Rehabilitation (Contract S-21-1100)

Callanan Industries was the low bidder and their contract was approved at the May Board meeting. Collier Engineering is the inspection firm. Callanan Ind. will remobilize in mid-May to get the centerline lights replaced. Taxiway C will be shutdown for 5 days to allow for milling and paving work to be completed. Callanan will complete striping, grooving and site restoration in accordance with the FAA funding by August.

II. LANDSIDE IMPROVEMENTS

A) Air Traffic Control Tower (Contract 1013-R & M)

The FAA as part of the lease renewal, requested some upgrades to their facility. The roof replacement project (1013-R) the roof project will be bid in mid -May 2023 when materials are more readily available. Sage Engineering worked with ACAA to complete the design for the HVAC system upgrade, which was bid as two project (Mechanical & Electrical) as multiple projects (1013 HVAC-M & 1013 HVAC-E) which will be action items for this Board Meeting.

B) Main Terminal Fire Alarm Replacement (Contract 20-1075-FP)

Hewitt & Young Electric is continuing the installation of the new Terminal Fire alarm system. The contractor is currently testing the new sensors and panels throughout the Terminal. Installation of the alarm system continues with the contractor working two shifts. All installation work and testing of the new system was completed and the contractor tied into the existing Terminal systems as required by NYS Code. Removal of the old system is currently scheduled to be completed by the end of May, 2023.

C) Terminal Pre-TSA Expansion (Contract S-21-1082)

CHA and their design team have been working to prepare design drawings for all 5 bid packages. Two of the bid packages have been advertised for. ACAA has been coordinating with CHA's design team to advance the design of the project to meet the time. Bid package #1 Elevators and Escalators will be action item on this Board meeting.

D) Main Terminal Concourse B Escalator Replacement (Contract 1047-GC)

The escalators in B concourse have been nonoperational since the ground boarding gates were taken out of service. The escalators to the Baggage Claim area were going to be replaced under this contract, but since those are getting removed as part of the Terminal Pre-TSA expansion, the project was put on hold and the new equipment was stored. Since lower B Concourse is going to have several passenger amenities and the equipment had already been purchased, the contractor has been reengaged to complete this contract replacing the two escalators in B-Concourse. Since there are some changes of conditions and labor rate escalations over 2 years, there will be a Change Order #1 for Wainschaf Associates as an action item for this Board meeting.

E) New In-Line Checked Baggage Inspection System (CBIS) (S-22-1139)

As part of the TSA's efforts to streamline their operations, the TSA is offering grants for the design of a new In-Line Checked Baggage Inspection System to replace the current individual airline baggage inspections. ACAA advertised an RFQ for the design services and a selection committee reviewed and selected VTC to be the design firm. The Board approved the contract award to VTC (pending TSA funding) and their scope and fee proposal was submitted to the TSA for approval for funding. TSA is currently reviewing the submittal.

AGENDA ITEM NO. 6

Counsel

AGENDA ITEM NO. 7

Concessions/Ambassador Program



Monday, May 8, 2023

Concessions & Ambassador Program Report

Minority Percentages in the Concessions' Workforce

Date	min/total	HMSHost	ОНМ	Paradies	Dunkin
April 2022	66/106=62%	20/43=47%	35/39=80%	7/16=44%	4/8=50%
May 2022	64/109=59%	15/38=40%	36/43=84%	9/21=43%	4/7=57%
June 2022	62/109=57%	17/42=40%	35/42=83%	7/19=39%	3/6=50%
July 2022	63/109=58%	17/41=41%	35/42=83%	7/18=38%	4/8=50%
August 2022	70/115=61%	19/41=46%	38/46= 82%	9/21=43%	4/7=57%
September 2022	65/112=58%	19/43=44%	28/40=70%	14/22=63%	4/7=57%
October 2022	68/120=56%	28/55=50%	21/33=63%	14/24=58%	5/8=62%
November 2022	74/127=58%	28/55=50%	32/42=76%	9/22=40%	5/8=62%
December 2022	70/132=53%	23/55=42%	35/48=73%	8/22=36%	4/7=57%
January 2023	64/130=49%	23/53=43%	31/47=66%	7/24=29%	3/6=50%
February 2023	61/121=50%	17/39=43%	33/53=63%	8/23=34%	3/6=50%
March 2023	65/116=56%	18/41=44%	36/47=77%	8/22=36%	3/6=50%
April 2023	76/128=59%	21/44=48%	45/58=78%	7/20=35%	3/6-50%

Starbucks remodel is underway with an opening expected in the first week of June.

Ambassador Program 2023 Totals

lan	Coh	Mar	Anr	N/Inv	lun	Lul	Λιισ	Con	Oct	Nov	Dec	YTD
Jan	Feb	Mar	Apr	May	Jun	Jul	Aug	Sep	Oct	Nov	Dec	
0	0	0	4	3								7
Canines												
3654	4009	456	4960									
												17,192
	745		1011				E					3322
774	745	792	1011				-					3322
Guests S	erved				0							
Guests S 4417	served 5677	7843	6134		0							24,071
Guests S 4417		7843	6134		0	-						24,071
4417			6134		0							24,071
4417	5677		6134		0							24,071 980
4417 Ambass	5677 ador Shif	ts			0							
4417 Ambass	5677 ador Shif	ts										
4417 Ambass	5677 ador Shif 226	ts										

AGENDA ITEM NO. 8

Public Affairs



Public Affairs Report May 2023

Paul Vandenburgh

WGDJ radio talk show host Paul Vandenburgh broadcast live from the terminal on April 13. Airport CEO Phil Calderone was a guest on the program and brought listeners up-to-date on Airport expansion plans, airline and passenger activity.



Patriot Flight

The Albany Patriot Flight organization sponsored a flight to the Washington War Memorials on April 21. The Southwest flight departed Albany at 5:15 am. The usual Airport send-off ceremony in baggage claim was shortened considerably. Representatives of the TSA assisted the veterans make their way through the security checkpoint.



Honor Flight

The Montgomery County based Leatherstocking Honor Flight sponsored a Southwest Airlines flight to Washington D.C. on April 29. The departure ceremony at the Airport took place on Saturday afternoon. ARFF provided a water cannon salute upon departure. The group remained in Washington overnight.



Fear of Flying

Public Affairs is preparing to resume our popular Fear of Flying Program. The program will consist of a 2-hour evening session lead by a specialist in anxiety disorders and retired Southwest Airlines pilot.



а



<u>Media</u>

The TSA and the Airport Authority will hold a joint news conference on May 25. The purpose will be to announce both agencies' plans for summer travel.



AGENDA ITEM NO. 9

Business & Economic Development

AGENDA ITEM NO. 10

Authorization of Contracts/Leases/Contract Negotiations/Contract Amendments

AGENDA ITEM NO. 10.1

Lease Amendment: Lease Amendment No. 8 to Contract No. L-637 with Prescott Holdings, Inc.

AGENDA ITEM NO: 10.1 MEETING DATE: May 8, 2023

ALBANY COUNTY AIRPORT AUTHORITY REQUEST FOR AUTHORIZATION

ACAA Approved 05/08/2023

DEPARTMENT:	Administration/Finance Department
Contact Person:	Christine C. Quinn, Authority Counsel Ray Casey, Sr. Project Consultant
PURPOSE OF REQUEST:	
Lease Amendment:	Lease Amendment No. 8 to Contract No. L-637 with Prescot Holdings, Inc.
BUDGET INFORMATION:	
Anticipated in Current Bud	lget: Yes/_ NoNA
FISCAL IMPACT - FUNDING	(Dollars or Percentages)
Federal Sta Funding Source: <u>Airport O</u>	te Airport

JUSTIFICATION:

The proposed Lease Amendment No. 8 to Contract Lease No. L-637 builds upon the most recent Lease Amendment (No. 7 dated December 2021). Combined these two amendments will result in the total upgrade of Building No. 203 leased to Prescott Holdings, Inc. The need for the additional Lease Amendment is caused by scope revisions (i.e. add full sprinkler system and resultant connection to Latham Water District's main supply line, replacement of windows) not anticipated when the previous amendment was proposed, as well as labor and material cost increases caused by the pandemic and resultant supply chain complications.

The total project cost is projected at at least \$990,000, of which the ACAA will reimburse Prescott Holdings \$550,000 and Prescott Holdings will contribute \$440,000. The capital improvements will all permanently benefit the ACAA, and similar to past projects in this building and the adjacent building (202), this tenant's improvements far exceed standards for lease spaces at the airport and result in significant enhanced value to the ACAA holdings.

All project work completed under proposed Lease Amendment No. 8 reference the Capital Improvement Provisions of the previous Lease Amendment and will include requirements for adherence to the payment of prevailing wages.

Note that the current lease with Prescott Holdings runs to December 31, 2026 and include a "right to renew" for two additional five year options.

AGENDA ITEM NO: 10.1 MEETING DATE: May 8, 2023

CHIEF EXECUTIVE OFFICER'S RECOMMENDATION:

Recommend approval.

FINAL AGREEMENT SUBJECT TO APPROVAL BY COUNSEL: YES _ J NA

PROCUREMENT DEPARTMENT APPROVAL:

Procurement complies with Authority Procurement Guidelines and Chief Financial Officer has approved. Yes_J__NA___

BACK-UP MATERIAL:

1) Draft Lease Amendment No. 8

LEASE AMENDMENT NO. 8 Lease Agreement Between

ALBANY COUNTY AIRPORT AUTHORITY AND

PRESCOTT HOLDINGS, INC.

AT THE ALBANY INTERNATIONAL AIRPORT Contract No. – L-637

THIS LEASE AMENDMENT is made and entered into effective the ____ day of _____, by and between the ALBANY COUNTY AIRPORT AUTHORITY (the "Authority"), and PRESCOTT HOLDINGS, INC. (formerly known as INTEGRA OPTICS, INC.), (the "Tenant"). David Prescott, as principal of Tenant, is making a certain limited guaranty as set forth below.

WHEREAS, the Authority and Tenant have entered into a Lease Agreement known as Contract No. – L-637 for the lease of space at Building 203 at the Albany International Airport and amended such Lease Agreement by Lease Amendment No. 1 effective the first day of May, 2009, Lease Amendment No. 2 effective the seventh day of December, 2009, Lease Amendment No. 3 effective the 12th day of July 2010, Lease Amendment No. 4 effective June 30, 2011, and Lease Amendment No. 5 (which among other things, added Building No. 202 to the Assigned Area) effective July 1, 2014, Lease Amendment No. 6 effective January 1, 2017, and Lease Amendment No. 7 effective December 8, 2021.

WHEREAS, the Authority and the Tenant are desirous of revising the Lease Agreement;

WHEREAS, the Board of the Authority approved the terms of this Lease Amendment No. 8 at its meeting held May 8, 2023.

NOW THEREFORE, be it resolved by the parties that:

- 1. This Lease (L-637) was last awarded in November 2021 (Amendment No. 7) that authorized for Tenant to undertake and complete in excess of \$500,000 worth of agreed upon construction improvements ("Capital Investments") to Building No. 203 in accordance with the Authority Tenant and Design Handbook. Upon completion of those improvements, the Authority agreed to reimburse the Tenant the amount of \$300,000.
- 2. Subsequent to the execution of Amendment No. 7, the COVID Pandemic caused a significant delay in the project's schedule and cost increases after initial demolition was initiated resulting in virtual stoppage of progress and related loss of the usage of the space by the Tenant. Additionally, the Authority decided that the building should have a sprinkler system installed while this major interior renovation progressed and determined to add this work to the project scope to ensure no further disruption of the building if the sprinkler work and necessary water source connection were to be accomplished at a later date.
- 3. Estimated scope enhancements including the sprinkler system and necessary separate new water supply connection to the Latham Water District's main supply line, replacement of exterior windows with commercial grade products and additional cost escalation for both labor

and building material and supply chain complications resulted in a revised total project budget of Nine Hundred Ninety Thousand Dollars (\$990,000). While Lease Amendment No. 7 projected a total project budget of at least \$500,000, Prescott Holdings, this Lease Amendment No. 8 increases the Authority's contribution by \$250,000. This amount is comprised of \$190,000 as the cost of the building sprinkler system and attendant water supply connections and \$60,000 partial abatement reimbursement for the two year period after construction demolition in the buildings two floors of administrative space began in 2021, that rendered this lease space unusable over a two year period.

- 4. All Capital Improvement Provisions of preceding Lease Amendment No. 7 will remain in force for the expanded scope and increased costs recognized in Lease Amendment No. 8. Completion date of all work covered by both Lease Amendments must be no later than December 31, 2023.
- 5. All capitalized terms from Lease Amendment No. 7 and Lease Amendment No. 8 shall have the meanings set forth in these Lease Amendments including the requirement for all contract work to be completed with prevailing rates. The balance of the terms as amended shall remain in full force and effect until the final completion of the Amendments' scope of work.

IN WITNESS WHEREOF, the parties hereto have caused this Lease Amendment to be executed the day and year first above written.

Samuel A. Fresina, Chair Or Philip F. Calderone, Esq., Chief Executive Officer

ALBANY COUNTY AIRPORT AUTHORITY

PRESCOTT HOLDINGS, INC.

By: David Prescott
Title:

DAVID PRESCOTT, Individually, as to Limited Guaranty set forth in Paragraph 5.

STATE OF NEW YO	ORK)			
COUNTY OF ALBA	NY)ss.:)			
SAMUEL A FRESI duly sworn, did depo Albany County Airp foregoing instrument	NA, to mo ose and say ort Author t; that he orsuant to	e known to be of the the resided rity, the public executed the factorial resolution additional control of the the factorial resolution and the	the persores in the (benefit coforegoing opted by	n who of County orporate instruct the All	before me personally came and appeared executed the above instrument, who, being of Albany, that he is the Chairman of the tion described in, and which executed, the ment in the name of the Albany County bany County Airport Authority on May 8,
					Notary Public
STATE OF NEW YO	ORK.)			
COUNTY OF ALBA	NY)ss.:)			
Executive Officer of and which executed, the Albany County	the Albar the forego Airport A	ny County Airpoing instrument uthority pursua	oort Author; that he on to a re	ority, the execute esolution	the County of Albany, that he is the Chief he public benefit corporation described in, ed the foregoing instrument in the name of on adopted by the Albany County Airport by like authorization.
					Notary Public
STATE OF COUNTY OF))ss.:)			
	me duly the within ment is su	sworn, did depo of PRE instrument; the ch corporate se	ose and sac SCOTT at he/she al; that it	y that l HOLD knows was af	DINGS, INC., the corporation described in, is the seal of said corporation; that the seal fixed by order to the Board of Directors of
					Notary Public

•

AGENDA ITEM NO. 10.2

Services Agreement: Services Agreement No. SC-22-1133 Parking Equipment Maintenance

> Access Technology Integration 461 Main Avenue P.O. Box 233 Wynantskill, New York 12198

AGENDA ITEM NO: 10.2 MEETING DATE: May 8, 2023

ALBANY COUNTY AIRPORT AUTHORITY REQUEST FOR AUTHORIZATION

ACAA Approved

DEPARTMENT:

Finance

05/08/2023

Contact Person:

Michael Zonsius, Chief Financial Officer Margaret Herrmann, Chief Accountant

PURPOSE OF REQUEST:

Services Agreement: Services Agreement No. SC-22-1133- Parking Equipment Maintenance

Access Technology Integration 461 Main Avenue P.O. Box 233 Wynantskill, New York 12198

CONTRACT AMOUNT: \$133,423.70

BUDGET INFORMATION:

Anticipated in Current Budget:	Yes <u>√</u>	_ No	NA

Account Nos. 55015-30-0000 and 54030-30-0000

FISCAL IMPACT - FUNDING (Dollars or Percentages)

Federal	State	Airport	100%	NA
---------	-------	---------	------	----

JUSTIFICATION:

Request is made to approve this Services Agreement to provide the necessary maintenance and service for the parking systems. This is a sole source procurement as ATI is the vendor who installed the equipment.

Review and approval of the Services Agreement for a comprehensive maintenance and service plan with Access Technology Integration, Inc. (ATI). ATI supplied the Parking Access Revenue Control System (PARCS) along with camera based parking guidance and count systems for both of the parking garages.

This contract covers:

• Twice a year preventative maintenance program of all the PARCS equipment such as ticket spitters, gate control, and exit pay stations as well as the pay stations in the terminal and garages.

AGENDA ITEM NO: 10.2 MEETING DATE: May 8, 2023

- ATI support services for the PARCS equipment on an as needed basis.
- Twice a year preventative maintenance program for the Park Assist Hardware which includes camera and sensors, monument signs, wiring and the Find Your Car (FYC) kiosks.
- Park Assist support services for the garage cameras and sensors.

CHIEF EXECUTIVE OFFICER'S RECOMMENDATION:

Recommend approval.

BACK-UP MATERIAL: Services Agreement No. SC-22-1133

SERVICES AGREEMENT BETWEEN THE

ALBANY COUNTY AIRPORT AUTHORITY AND ACCESS TECHNOLOGY INTEGRATION, INC.

FOR THE PARKING EQUIPMENT MAINTENANCE AT THE ALBANY INTERNATIONAL AIRPORT

CONTRACT NO. SC-22-1133

THIS AGREEMENT is made and entered into effective the ____ day of ______, 20___, by and between the ALBANY COUNTY AIRPORT AUTHORITY (the "Authority"), a body corporate and politic constituting a public benefit corporation established and existing pursuant to the Albany County Airport Authority Act enacted by Chapter 686 of the laws of 1993 and set forth in Title 32 of the New York Public Authorities Law, having offices at the Albany International Airport, 737 Albany Shaker Road, Main Terminal, 3rd Floor, Albany, NY, 12211 and Access Technology Integration, (the "Consultant"), a New York Corporation having its office and principal place of business at 461 Main Avenue, P.O. Box 233, Wynantskill, New York 12198.

RECITALS

- 1. The County of Albany (the "County") is the owner of the Albany International Airport (the "Airport"), located in the Town of Colonie, County of Albany, State of New York.
- 2. The County and the Authority have entered into an Airport Lease Agreement, effective as of May 16, 1996, for a term expiring December 31, 2049, whereby the AUTHORITY has the exclusive right to operate, maintain and improve the Airport and do anything else permitted by law, subject only to the restrictions and conditions stated in such Airport Lease Agreement and in accordance with applicable law.
- 3. The Consultant has heretofore submitted a proposal, dated November 14, 2022, for the project entitled Parking Equipment Maintenance.
 - 4. The Authority has negotiated a scope of work with the Consultant as described herein.
- 5. This Agreement had been duly authorized by the Albany County Airport Authority by resolution adopted on May 8, 2023.

NOW THEREFORE, in consideration of the mutual covenants contained herein, the parties hereto agree as follows:

ARTICLE I - SERVICES TO BE PERFORMED

The Consultant shall perform the services hereinafter set forth under Article II, entitled "Scope of

Work" during the period from execution of this Agreement until completion of the work, as described in Article XIV, hereof.

ARTICLE II - SCOPE OF WORK

The Authority agrees to and hereby does retain and employ the service of the Consultant because of its ability and reputation, and the Consultant agrees to perform such service of said work being particularly described in the Scope of Work, attached as SCHEDULE "A" hereto, and made a part hereof.

ARTICLE III – TERM

This contract is for a term commencing on May 1, 2023 ending on April 30, 2024. The Authority reserves the option to renew for one (1) additional year.

ARTICLE IV - FEES

In consideration of the terms and obligations of this Agreement, the Authority agrees to pay and the Consultant agrees to accept as full compensation for all services rendered under this Agreement those costs for work actually performed in accordance with the "Fee Schedule" attached as SCHEDULE "B" hereto, and made a part hereof.

Consultant's fees in the aggregate shall not exceed \$133,423.70.

ARTICLE V - AVAILABLE DATA

All technical or other data relative to the work in the possession of the Authority or in possession of the Consultant shall be made available to either party without expense.

ARTICLE VI - COOPERATION

The Consultant shall cooperate with representatives, agents and employees of the Authority and the Authority shall cooperate with the Consultant to the end that work may proceed expeditiously and economically.

ARTICLE VII- EXTRA WORK

If the Consultant is of the opinion that any work the Consultant has been directed to perform is beyond the scope of this Agreement and constitutes Extra Work, the Consultant shall promptly notify the Authority in writing of the fact. The Authority shall be the sole judge as to whether or not such work is in fact beyond the scope of this Agreement and whether or not it constitutes Extra Work. In the event that the Authority determines in writing that such work does constitute Extra Work, it shall provide extra compensation to the Consultant on a negotiated basis.

ARTICLE VIII - ACCOUNTING RECORDS

Proper and full accounting records shall be maintained by the Consultant, which records shall clearly identify the costs of the work performed under this Agreement. Such records shall be subject to periodic and final audit by the Authority upon request. Such records shall be accessible to the Authority

for a period of six (6) years following the date of final payment by the Authority to the Consultant for the performance of the work contemplated herein.

ARTICLE IX - ASSIGNMENTS

The Consultant specifically agrees as required by Section 109 of the New York General Municipal Law that the Consultant is prohibited from assigning, transferring, conveying, sub-contracting, or otherwise disposing of this Agreement, or of Consultant's right, title or interest therein without the previous consent, in writing, of the Authority.

ARTICLE X - OWNERSHIP OF MATERIALS

All rights, titles and ownership in and to all materials prepared under the provision of this Agreement shall be in the Authority including the right of republication.

ARTICLE XI - INDEPENDENT CONTRACTOR

The Consultant, in accordance with its status as an independent contractor, covenants and agrees that it will conduct itself consistent with such status, that it will neither hold itself out as, nor claim to be an agent, employee, or otherwise of the Authority by reason hereof, and that it will not, by reason hereof, make for itself, its representatives, or employees, any claim, demand or application to or for any right or privilege applicable to an agent, employee, or otherwise of the Authority, including, but not limited to Workman's Compensation coverage, Unemployment Insurance benefits, Social Security coverage, or Retirement membership or credit.

ARTICLE XII - INDEMNIFICATION

The Consultant shall indemnify and save harmless the Authority, its employees and agents, including the County of Albany, the Federal Aviation Administration, the State of New York and AFCO AvPORTS Management, LLC, from and against all claims, damages, losses and expenses (including, without limitation, reasonable attorney's fees) arising out of, or in consequence of, any negligent act or omission or intentional act of the Consultant, to the extent of their responsibility for such claims, damages, losses and expenses and to the fullest extent as possible by law.

ARTICLE XIII - INSURANCE

The CONSULTANT shall procure and maintain at its own expense and without direct expense to the AUTHORITY until final acceptance by the AUTHORITY of the services covered by this Agreement, insurance policies of the kinds and the amounts hereafter provided, issued by insurance companies licensed by New York State and having an A.M. Best rating of "A" or better, covering all operations under this Agreement, whether performed by the CONSULTANT or by sub-contractors. Before commencing the work, the CONSULTANT shall furnish the AUTHORITY a certificate or certificates, in a form satisfactory to the AUTHORITY, showing that it has complied with these requirements, which certificate or certificates shall provide that the policies shall be automatically renewed and not be materially changed or canceled until thirty (30) days' written notice has been mailed to the AUTHORITY. Certificates which contain a provision or reservation in the cancellation clause that the issuing company will "endeavor to" mail thirty (30) days' notice to the certificate holder, "but failure to mail such notice shall impose no obligation or liability of any kind upon the company, its agents or representatives," or similar conditional notice of cancellation provisions, will not be accepted by the AUTHORITY.

(a) The kinds and amounts of insurance required are as follows: (CONSULTANT'S

sub-contractors and subconsultants shall procure and maintain the same insurance as applicable.)

1. <u>Workers' Compensation and Employers Liability Insurance</u>: A policy or policies providing protection for Employees of the CONSULTANT or subcontractor in the event of job-related injuries as required by law.

Coverage A: Statutory

Coverage B: Bodily Injury by Accident \$1,000,000 each accident Bodily Injury by Disease \$1,000,000 policy limit Bodily Injury by Disease \$1,000,000 each employee

2. <u>Automobile Liability Policies</u> including coverage for any owned automobile(s), hired automobile(s) and non-owned automobile(s), shall be furnished with limits of not less than:

Liability For Bodily Injury & Property Damage Combined Single Limit

\$5,000,000

3. General Liability Insurance: Commercial General Liability (Occurrence Form) including contractual, personal injury, premises/products and completed operations liability, explosion, collapse and underground and broad form property damage and shall cover all operations and shall be furnished with limits of not less than:

Liability For Bodily Injury & Property Damage Combined Single Limit

\$5,000,000

The general liability insurance required must include contractual liability insurance applicable to CONSULTANT'S obligations under this Agreement. Provide a list of all endorsed exclusions, if any. CONSULTANT shall maintain products/completed operations coverage for the duration of this Agreement and for a minimum of three years after completion of all services covered by this Agreement

The above specified limits may be met through either primary or excess coverage policies, provided that any excess coverage is written on a following form basis and it is at least as broad as the underlying policies and that any deductible or retention amount does not exceed \$25,000 or 10% (in total), whichever is less, of the required liability limits. The AUTHORITY may accept policies with coverage, exclusions or liability limits different than those specified above when such policies, in the sole judgment of the AUTHORITY, will provide satisfactory protection to the AUTHORITY.

The policies specified above, Workers' Compensation and Disability Benefits, shall be endorsed to include the ALBANY COUNTY AIRPORT AUTHORITY AND ITS AGENTS, AFCO AVPORTS MANAGEMENT, LLC THE COUNTY OF ALBANY, THE FEDERAL AVIATION ADMINISTRATION, and THE STATE OF NEW YORK, and any other substituted or additional agents the AUTHORITY may hire, as additional insureds, as respects services performed by the CONSULTANT and all policies shall include a provision restricting the right of the insurer to cancel or materially change such coverage except upon thirty days' written notice to AUTHORITY.

Certificates evidencing the coverage of the additional insureds a copy of the General Liability declarations page and a copy of the policy endorsement that adds the requested entities as Additional Insureds, or that section of the General Liability policy that provides for automatic coverage for Additional Insureds when it is required under the terms of a written contract shall be delivered to AUTHORITY prior to performing any services under this Agreement.

- (b) The policy or policies covering the obligations of the CONSULTANT, set forth in subparagraph (a)(1) above, shall be in accordance with the provisions of any applicable Workers' Compensation or Disability Benefits Law, including for the State of New York, Chapter 41, Laws of 1914, as amended, known as the Workers' Compensation Law, and amendments thereto, and Chapter 600 of the Laws of 1949, as amended, known as the Disability Benefits Law. This Agreement shall be void and of no effect unless the CONSULTANT procures such policy or policies and maintains the same in force during the term of this Agreement.
- (c) If AUTHORITY has any objection to the coverage afforded by or other provisions of the insurance required to be purchased and maintained by CONSULTANT in accordance with paragraph (a) on the basis of its not complying with this Agreement, the AUTHORITY will notify CONSULTANT in writing thereof within thirty (30) days of the date of delivery of such certificates to the AUTHORITY. CONSULTANT will provide such additional information in respect of insurance provided by CONSULTANT as the AUTHORITY may reasonably request. Failure of AUTHORITY to give any such notice of objection within the time provided shall constitute acceptance of such insurance as carried by the CONSULTANT as complying with this Agreement.

ARTICLE XIV - TERMINATION OF CONTRACT

The Parties agree that the service set forth under Article II - "Scope of Work" of this Agreement shall commence on April 1, 2023.

The Authority shall have the right at any time to terminate this Agreement without cause, provided that thirty (30) days' written notice of such termination is given in advance by the party terminating the contract. In the event this Agreement is terminated, the Consultant shall be entitled to full compensation, as allowed for herein, for all work previously authorized and performed pursuant to this Agreement. This Agreement can be terminated on twenty four (24) hours written notice or termination for cause and compensation to Consultant will be on quantum merit less any back charges or damages sustained or to be sustained by the Authority.

Suspension or Termination of Performance

(A) Authority may at any time, and for any reason, direct architect to stop consultant's services under this agreement for a period of time. This direction must be in writing and must specify the period during which the services are to be stopped. Consultant shall resume services on the date specified in the direction, or on any other date owner subsequently specifies in writing. The period during which services are stopped is deemed to be added to the time fixed for performance. Stoppage of services under this Section shall not give rise to any claim against owner.

(B) In the event that:

- (a) For any reason or through any cause, consultant fails to complete performance within the time fixed for performance under this agreement:
- (b) Grounds for cancellation of the agreement under this section arise;
- (c) Consultant otherwise defaults under this agreement:
- (d) Authority gives consultant written notice that in its opinion, the conduct of consultant is such that the interests of owner are likely to be impaired or prejudiced, stating the facts on which the opinion is based; then authority may, on written notice to consultant, immediately terminate this agreement for cause.
- (C) Nothing in this Section is to be construed to relieve consultant from any liability and/or damages sustained by authority as a result of any breach by consultant of this agreement, and payment by authority to consultant of any monies pursuant to this section does not bar owner from any and all remedies it may otherwise have against consultant for any failure of consultant to perform its services in accordance with this agreement.
- (D) Authority is not required to pay consultant under this section until consultant has satisfactorily completed the services required to be performed to the agreed point of suspension of termination.
- (E) Payment by owner to consultant of any monies pursuant to this Section does not bar owner from any and all remedies it may otherwise have against consultant for any failure of consultant to perform its services in accordance with this agreement.

ARTICLE XV - DELIVERY OF RECORDS

In the event of the termination of this Agreement, as provided in ARTICLE XIV, hereof, all data and records pertaining to the Agreement shall be delivered within twenty (20) days to the Authority or its duly authorized representative. In case of failure of the Consultant to make such delivery on demand, then and in that event, the Consultant shall be liable to the Authority for any damages it may sustain by reason thereof.

ARTICLE XVI - DISSOLUTION

In the event of dissolution of the Consultant during the existence of this Agreement, the Consultant shall give thirty (30) days' notice in writing to the Authority in advance of such dissolution.

ARTICLE XVII - LICENSES

The Consultant shall at all times obtain and maintain all licenses required by New York State to perform the services required under this Agreement.

ARTICLE XVIII - NON-DISCRIMINATION REQUIREMENT

In accordance with Article 15 of the Executive Law (also known as the Human Rights Law) and all other State and Federal Statutory and constitutional non-discrimination provisions, the Consultant agrees that it shall not, by reason of race, creed, color, national origin, age, sex or disability: (a) discriminate in hiring against any person who is qualified and available to perform the work; or (b) discriminate against or intimidate any employee hired for the performance of work under this Agreement.

ARTICLE XIX - NON-APPROPRIATIONS CLAUSE

Notwithstanding anything contained herein to the contrary, no default shall be deemed to occur in the event no funds or insufficient funds are appropriated and budgeted by or are otherwise unavailable to the Authority for payment, the Authority will immediately notify the Consultant of such occurrence and this Agreement shall terminate on the last day of the fiscal period for which appropriations were received without penalty or expense to the Authority of any kind whatsoever, except as to those portions herein agreed upon for which funds shall have been appropriated and budgeted.

ARTICLE XX - APPLICABLE LAW

This Agreement shall be construed for all purposes under the laws of the State of New York. Any litigation pursuant to this Agreement shall be in the Supreme Court of the State of New York in the County of Albany.

ARTICLE XXI -STATE AND FEDERAL CONTRACT PROVISIONS

Contractor shall comply with those New York State and Federal Requirements set forth in Appendices A and B, attached hereto and made a part hereof.

Federal laws and regulations prescribe that certain provisions be included in certain contracts. The provisions set forth in Appendix B are attached hereto and made a part hereof.

ARTICLE XXII - NOTICE

All notices and documents required to be given or made by the Consultant pursuant to this Agreement shall be given or made to:

Albany County Airport Authority Chief Executive Officer Albany International Airport 737 Albany Shaker Road Main Terminal, 3rd Floor Albany, NY 12211

All notices and documents to be given or made by the Authority pursuant to this Agreement shall be given or made to:

Access Technology Integration, Inc. 461 Main Avenue P.O. Box 233 Wynantskill, New York 12198

ARTICLE XXIII - INVALID PROVISIONS

It is further expressly understood and agreed by and between the parties hereto that in the event any covenant, condition or provision herein contained is held to be invalid by any court or competent jurisdiction, the invalidity of such covenant, condition or provision shall in no way affect any other covenant, condition or provision herein contained; provided, however, that the invalidity of any such covenant, condition or provision does not materially prejudice either Authority or Consultant in their respective rights and obligations contained in the valid covenants, conditions or provisions in this Agreement.

IN WITNESS WHEREOF, this Agreement has been executed by the Authority, acting by and through the Chairman of the Authority, and the Consultant, by and through a duly authorized officer has executed this Agreement effective the day and year first above written. The Authority and Consultant agree to delivery by facsimile or by electronic transmission in portable document format (PDF) of an executed original of this Agreement is as effective as delivery of an originally executed Agreement.

ALBANY COUNTY AIRPORT AUTHORITY
BY:
Samuel A. Fresina
Chairman
Or
Philip F. Calderone, Esq.
Chief Executive Officer
ACCESS TECHNOLOGY INTEGRATION, INC.
BY:
NAME:
TITLE:

STATE OF NEW YOR			
COUNTY OF ALBAN) ss.: JY)		
	•		
SAMUEL A. FRESIN duly sworn, did depose Albany County Airpor foregoing instrument	e and say that he resides rt Authority, the public b in the name of the Alb	, 20, before me personally be person who executed the above instrument, with the County of Albany, that he is the Chairmonenefit corporation described in, and which exany County Airport Authority pursuant to a y on May 8, 2023; and that he signed his name	who, being man of the ecuted the resolution
		Notary Public	
STATE OF NEW YOR	5K /		
STATE OF NEW TOP) ss.:		
COUNTY OF ALBAN	IY)		
F. CALDERONE, ESC duly sworn, did depose Off8icer of the Albany executed the foregoing	Q., to me known, to be the e and say that he resides County Airport Authorics instrument in the name the Albany County Airpo	, 20, before me personally appeared be person who executed the above instrument, we in the County of Albany, that he is the Chiefty, the public benefit corporation described in, the of the Albany County Airport Authority pure rt Authority on May 8, 2023; and that he signed	who, being Executive and which suant to a
		Notary Public	
STATE OF))ss.:		
COUNTY OF)		
On this	_ day of , to me known, who b		nally came
resides in of Access Technology instrument; that he/she	y Integration, Inc., the can knows the seal of said can was affixed by order to the	County, that he corporation described in, and which executed orporation; that the seal affixed to said instrumne Board of Directors of said corporation; and	c/she is the the within ent is such
		Notary Public	

STATE OF NEW YORK			
COUNTY OF ALBANY) ss.: ')		
On this		, 20, before me personally o, being duly sworn, did depose and	
in		of	
partnership described in,	and which executed the w	ithin instrument.	
		Notary Public	-

SCHEDULE "A"

SCOPE OF WORK



Po Box 233 Wynantskill, NY 12198 Phone: 518-237-8510 Fax :518-237-8606 www.ati-accesstech.com

Appendix A Pay-for-Service

Pay-for-Service (PFS) – Services provided under this program are requested by The Albany Airport Authority at the time of incident and billed at the then current billable rate. ATI will furnish a qualified technician as schedule permits.

For service related support please contact our office at (518) 237-8510 or email ATI at Support@atiaccesscontrol.com. All service related calls will be invoiced at the following rate structure:

Regular Business Hours - Monday through Friday 8:00am to 5:00pm

Standard Rate

\$184.00 - includes travel and first hour of labor on site \$82.00 - each additional hour on site \$132.00 - phone support per hour

Prevailing Wage Rate

\$214.00 - includes travel and first hour of labor on site \$107.00 - each additional hour on site \$152.00 -phone support per hour

Non Business Hours and Holidays

Standard Rate

\$368.00 - includes travel and first hour of labor on site \$164.00 - each additional hour on site \$264.00 - phone support per hour

Prevailing Wage Rate

\$428.00 - includes travel and first hour of labor on site \$214.00 - each additional hour on site \$304.00 -phone support per hour

Note: Emergency related service requests are subject to technician availability and sole discretion of ATI.



Appendix B PARCS Preventive Maintenance

Preventive Maintenance (PM) – ATI will perform inspections, make assessments, clean, adjust and lubricate components and provide recommendations two (2) times per year to maximize equipment uptime. A full list of Preventive Maintenance Equipment is detailed in Appendix C. The chart below is a list of work performed during the PM visit. ATI shall not be liable for damage to persons, property or business earnings, goodwill or other financial loss which may be caused directly or indirectly by the inadequacy of the software and/or equipment for any particular purpose or use thereof or by defect of deficiency therein.

No action, regardless of form, arising out of any transaction under this agreement, may be brought by either party more than one year after the injured party has knowledge of the occurrences, which gives rise to the cause of such action.

Annually Billed Cost: \$17,611.50

Description	Entry Device	Exit Device	Pay Station	Central Pay
Air Clean Machine	1	✓	1	✓
Visually Inspect Core Components	1	1	1	1
REPM - Clean Sensors - Clean Print Head - Clean Rollers - Clean Roller Bearings - Clean ticket path - Check vault mechanism - Clean DTF Sensors - Check DTF Ticket Track - Check REPM Plastic Gears - Check all connections - Check the drive belts - Clean DTF cutter - Check Pulleys and Shafts - Check the ESD brush - Clean the 2D imager - Test Functionality				•
Replace IO100 battery yearly	1	1	1	1
Display; Clean & Confirm lighting	1	1	1	1
Clean Printer & check functionality	1	1	1	1
Bill Acceptor - Clean Sensors			1	



- Clean Rollers		
Bill Recycler - Clean Sensors - Clean Rollers	1	

Description	Direct Drive Gate	Belt Driven Gate
Inspect / Adjust Arm Bracket	✓	
Torque Arm Bracket	✓	
Pillow Block Bearings	1	1
Loop Detectors	√	1
Test Battery Backup	1	
Check Hood Latches	1	1
Clean Gate	4	1
Inspect Limit Switches / Position Magnet	1	1
Inspect shear pin, gear reducer and spring tension		1
Inspect belts and adjust to proper tension		✓
Test Safety functionality	1	1

Description	SharpV LPR Cameras
Clean Lenses	· ·
Check Stanchions	1
Check all cable connections	✓
Check Focus & angle	✓



Po Box 233 Wynantskill, NY 12198 Phone: 518-237-8510 Fax:518-237-8606 www.ati-accesstech.com

connectivity	heck connectivity
--------------	-------------------



Appendix C Parking Equipment Listing

North Garage

Description	Quantity
OPUS Entry Station	10
OPUS Exit Station	5
OPUS Direct Drive Barrier Gate	21
AMG Barrier Gate	1
IO100	7

South Garage

Description	Quantity
OPUS Entry Station	4
OPUS Exit Station	3
OPUS Direct Drive Barrier Gate	8
IO100	3

Commercial Lane

Description	Quantity
OPUS Direct Drive Barrier Gate	2
IO100	1

D Lot

Description	Quantity
OPUS Entry Station	1
OPUS Exit Station	1
OPUS Direct Drive Barrier Gate	3
IO100	1

Heritage Lot



Description	Quantity
AMG Barrier Gate	2
IO100	2

Economy Lot

Description	Quantity
OPUS Entry Station	3
OPUS Exit Station	4
OPUS Direct Drive Barrier Gate	7
AMG Barrier Gate	2
IO100	2

Walk up Units

Description	Quantity
OPUS Pay Stations	5
OPUS Central Pay	4

Appendix D Park Assist Hardware Maintenance

Park Assist Hardware Preventive Maintenance (PM) – ATI will perform inspections, make assessments, clean, adjust cameras and provide recommendations two (2) times per year to maximize equipment uptime. A full list of Park Assist Hardware Preventive Maintenance Equipment is detailed in Appendix E. The chart below is a list of work performed during the PM visit.

ATI shall not be liable for damage to persons, property or business earnings, goodwill or other financial loss which may be caused directly or indirectly by the inadequacy of the software and/or equipment for any particular purpose or use thereof or by defect of deficiency therein.

No action, regardless of form, arising out of any transaction under this agreement, may be brought by either party more than one year after the injured party has knowledge of the occurrences, which gives rise to the cause of such action.

As a prerequisite The Albany Airport Authority must maintain support services as it relates specifically to the Park Assist product.

ATI will provide the Park Assist reports to the customer. All requests for service outside of the Park Assist Hardware Preventive Maintenance will be invoiced at the Pay-for-Service (PFS) detailed in Appendix A.

Park Assist Hardware Maintenance Annually Billed Cost: \$45,203.20 Park Assist Support Services Semi-Annually Billed: \$10,304.50

Description	M4-100 Sensor	M4-200 Sensor	LPR Cams	Floor Cabinets	130mm Sign	200m m Sign	Kiosk	Track
Clean sensor camera lenses (per Park Assist report)	1	1	1					
Re-aim sensor camera(s) (per Park Assist report)	1	1	1					
Replace failed sensors (per Park Assist report)	1	1	1					
Visual inspection of sensor indicator functionality	1	1	1					
Inspect and confirm correct peripheral system function	1	1	>		1	1		
Inspect internal aisle signs/wiring, confirm normal function					1	1		
Inspect external and monument signs/wiring, confirm normal function			1		1	1		





Inspect channel/hangers/threaded rod		Ř					1	1
Inspect channel junctions and replace/install where necessary (damaged equipment not included)							1	1
Inspect channel end caps and replace/install where necessary (damaged equipment not included)								1
Inspect and clean-up/tuck loose sensor wiring								1
Install channel cable clips where necessary (damaged equipment not included)								1
Inspect/Cleanup/Dust out			1	1				
Inspect and confirm FYC Kiosk normal function (where applicable)	1						1	
Document and report all damaged equipment	1	1	1	1	1	1	1	1

Appendix E Park Assist Equipment Listing

Description	Quantity
M4-100	166
M4-200	566
Signs - 130mm	82
Signs - 200mm	18
Floor Cabinets	7
LPR/Loop Cabinet	2
Kiosk	2
LPR cams	4

SCHEDULE "B"

FEE SCHEDULE (with Claim Form, attached)





Schedule B Contract Annual Costs

Description	Annual Costs
Appendix A - Pay-for-Service	\$50,000.00
Appendix B - Preventive Maintenance	\$17,611.50
Appendix D - Park Assist Hardware Maintenance	\$45,203.20
Park Assist Support Services	\$20,609.00

CLAIM FORM

TAX EXEMPT TAX ID NO. 1	4-1768979				
SOLD TO: ALBANY COUNT	TY AIRPORT AUTHORITY	LEAVE	THESE SPACE	S BLANK	
		RECEIVED FOR AUDIT		AMOUNT	
CLAIMANT		ORDER	š.	EVTENCIONO	
		OKDEK		EXTENSIONS	
		CLAIM APPROVED THIS DAT	TE	AMOUNT	\neg
ADDRESS					
		SINGED:		AUDITOR	
OFFICE OR DEPARTMENT	CODE	DATE PAID:		CHECK NO.	
P.O. NO. QUANTITY	/ DESCRIPTION OF	ITEMS OR WORK PERFO	MRED	UNIT PRICE AMOL	JNT
		ALES SLIP NUMBERS IF AVAILA	ATTITUDE TO		
	The Application of the Market Control of the State				
Ļ	L				
laims must be rendered in DUPLICATI	E to head of department for which services o	r materials are furnished.		TOTAL \$	
	CERTIFICATE OF CLAI	IMANT		A STATE OF THE STA	
(Print or type name of person	n certifying, whether claimant, memb	her of firm or officer of cor	noration)	do here	by certif
at I am	r certifying, whether claimant, memi-	ber of firm of officer of corp	poracion		
dividual, leave blank, if partners	er, write "a member of the firm [named ect and that the amount claimed is de	ung the firm]"; if corporation	on, title of officer and t the services were	id name of corporation actually rendered, the) and
isbursements actually and nec	cessarily made or the supplies or eq	uipment actually delivered	and that the consi	deration has passed to	the
Ibany County Airport Authorit urchase price. Certified True a	y as stated herein; that no Federal o	or State taxes for which the	Authority is exemp	ot are included in the	
urchase price. Certilled True a	ma Correct.				
NOTICE TO INDI	VIDUAL CLAIMANTS	1			
this claim is being submitted for endered or for any reason other th	payment to an individual for services		***************************************		
	ou must supply your Fed. Tax ID No. or		CLAIM	ANT	
our Social Security No. in the spa					
Federal Tax Identification No. or	17.5	+	В'	Υ	
Social Security No.	11/2			-	
STATE OF THE PARTY			Dated	20	
					
	ARTMENT HEAD OR OFFICER THROUGH WH				
hereby certify that the service	s enumerated in this claim were act	ually rendered by the personal increases	ons named; the dis	bursements made; or t	he olite
supplies or equipment were ac	tually delivered, accepted, counted a e contract price has been earned; th	and inspected by me and a nat the services, disburser	ire satistactory and tents, supplies or e	or the quantity and qui quipment were necess	ality arv
	ed to the use of this department.		,	, ,,	57.54.1
)ated	, 20				
ev 07-15			Programme and the	HEAD OF DEPARTMENT	
Rev 07-15			CI AIM NO	HEAD OF DEPARTMENT	

SCHEDULE "C"

INSURANCE CERTIFICATE(S)

AGENDA ITEM NO. 10.3

Construction Contract: Authorization to Award Construction Contract 21-1082-ESC for Terminal Pre-TSA Expansion (elevators and Escalators) to KONE Inc.

AGENDA ITEM NO: 10.3 MEETING DATE: May 08, 2023

ALBANY COUNTY AIRPORT AUTHORITY

REQUEST FOR AUTHORIZATION ACAA Approved

DEPARTMENT:

Planning and Engineering

Contingent on FAA Concurrence and

Contact Person:

John LaClair, P.E., Chief Engineer

Compliance with the Apprenticeship Program

05/08/2023

PURPOSE OF REQUEST:

Construction Contract:

Authorization to Award Construction Contract 21-1082-ESC for

Terminal Pre-TSA Expansion (elevators and Escalators) to KONE Inc.

CONTRACT AMOUNT:

Base Amount \$1,775,000.00

BUDGET INFORMATION:

Anticipated in Current ALB Capital Plan: Yes_ / No_ NA

AWARD CONDITIONS MET:

Apprenticeship ___ DBE __ MWBE __N/A__

Service Disable Veteran Owned Business (SDVOB) _ N/A__

<u>FISCAL IMPACT - FUNDING</u> (Dollars or Percentages)

Federal <u>40%*</u>

State <u>60%*</u> Airport <u>N/A</u>

Term of Funding:

2023-2025

Grant No.: N/A

STATE PIN: N/A

JUSTIFICATION:

Request to award Contract No. 21-1082-ESC Terminal Pre-TSA Expansion (Elevators and Escalators) to qualified low bidder KONE Inc. of Albany, NY for \$1,775,000.00. The contract scope includes removal of the existing elevators and escalators and supply and install new elevators and escalators for the Pre-TSA Expansion. The award of this contract is contingent on FAA concurrence and compliance with the apprenticeship program.

CHIEF EXECUTIVE OFFICER'S RECOMMENDATION:

Recommend approval.

FINAL AGREEMENT SUBJECT TO APPROVAL BY COUNSEL: YES

✓ NA

AGENDA ITEM NO: 10.3
MEETING DATE: May 08, 2023

PROCUREMENT DEPARTMENT APPROVAL:

Procurement complies w	ith Authority	Procurement Guidelines	and Chief Financial O)fficer
has approved. YES	NA			

BACK-UP MATERIAL:

Please refer to the attached Contract 21-1082-ESC Bid Tabulation.

CONTRACT #21-1082-ESC Termainal Expansion - Elevators and Escalators

Company Name	Otis Elevator Co.	Kone
Addendum #1	x	x
Addendum #2	x	X
Addendum #3	x	x
Lump Sum Bid	\$5,500,000.00	\$1,775,000.00
Bid Bond	5%	5%
Board of Directors	x	x
Non-Collusion	x	X
Qualification Questionaire	x	X
Acknowledgment	x	x

I, Bobbi Matthews, certify that this bid tabulation is a true copy of the prices submitted by each bidder for the construction project shown above.

Albany Airport Authority Purchasing Department

Bobbi Matthews Purchasing Agent Sworn to before me this

Notary Public

JENNIFER A. MUNGER Notary Public, State of New York No. 01 MU6246332 Qualified in Schenectady County Commission Expires Aug. 08, 20

AGENDA ITEM NO. 10.4

Construction Contract: Authorization to Award Construction Contract 22-1114-GC for Air Cargo Pavement Rehabilitation to Jersen Construction Group, LLC.

AGENDA ITEM NO: 10.4 MEETING DATE: May 08, 2023

ALBANY COUNTY AIRPORT AUTHORITY

REQUEST FOR AUTHORIZATION ACAA Approved

Contingent on M/WBE

Planning and Engineering

DEPARTMENT: Planning and Engineering Compliance and

Contact Person: John LaClair, P.E., Chief Engineer Compliance with a NYS

DOL Approved

PURPOSE OF REQUEST:

Apprenticeship Program
05/08/2023

05/08/2023

Construction Contract: Authorization to Award Construction Contract 22-1114-GC for Air

Cargo Pavement Rehabilitation to Jersen Construction Group, LLC.

CONTRACT AMOUNT:

Base Amount \$1,415,910.00

BUDGET INFORMATION:

Anticipated in Current ALB Capital Plan: Yes_ J No_ NA

Funding Account No.: CPN 2001

AWARD CONDITIONS MET:

Apprenticeship ___ J DBE _N/A __ MWBE __ J

Service Disable Veteran Owned Business (SDVOB) _ N/A__

FISCAL IMPACT - FUNDING (Dollars or Percentages)

Federal N/A State N/A Airport 100%

Term of Funding: 2023-2024

Grant No.: N/A STATE PIN: N/A

JUSTIFICATION:

Request to award Contract #22-1114-GC Air Cargo Pavement rehabilitation to qualified low bidder Jersen Construction Group, LLC of Waterford, New York for \$1,415,910.00. The contract scope includes removal of the existing deteriorated concrete at the south end of the Air Cargo apron. Then full depth excavation, drainage upgrades, placement of new subbase (P-209) and placement of new concrete pavement (P-501) in accordance with FAA specifications. The award of this contract is contingent on M/WBE compliance and compliance with a NYS DOL approved apprenticeship program.

CHIEF EXECUTIVE OFFICER'S RECOMMENDATION:

Recommend approval.

AGENDA ITEM NO: 10.4 MEETING DATE: May 08, 2023				
FINAL AGREEMENT SUBJECT TO APPROVAL BY COUNSEL: YES / NA				
PROCUREMENT DEPARTMENT APPROVAL:				
Procurement complies with Authority Procurement Guidelines and Chief Financial Officer has approved. YES NA				
BACK-UP MATERIAL:				
Please refer to the attached Contract 22-1114-GC Bid Tabulation.				

CONTRACT #22-1114-GC Air Cargo Pavement Rehab

	I	
Company Name	Jersen Construction Group	Rifenburg Construction, Inc.
Addendum #1	x	Х
Unit Price Bid	\$1,415,910.00	\$2,499,115.00
Bid Bond	5%	5%
Board of Directors	X	X
Non-Collusion	Х	X
Qualification Questionaire	X	X
	,	
Acknowledgment	X	X

Albany Airport Authority Purchasing Department

Bobbi Matthews Purchasing Agent

Notary Public

JENNIFER A. MUNGER
Notary Public, State of New York
No. 01MU6246332
Qualified in Schenectady County
Commission Expires Aug. 08, 20

I, Bobbi Matthews, certify that this bid tabulation is a true copy of the prices submitted by each bidder for the construction project shown above.

AGENDA ITEM NO. 10.5

Purchase: Approve the purchase and installation of sixty-seven (67) security cameras.

Convergint, 14 Petra Lane, Albany, New York 12205

AGENDA ITEM NO: 10.5 MEETING DATE: May 8, 2023

ALBANY COUNTY AIRPORT AUTHORITY REQUEST FOR AUTHORIZATION

ACAA Approved 05/08/2023

DEPARTMENT: Finance

Contact Person: Christine C. Quinn, Airport Counsel

Michael Zonsius, Chief Financial Officer

PURPOSE OF REQUEST:

Purchase: Approve the purchase and installation of sixty-seven (67) security cameras.

Convergint 14 Petra Lane

Albany, New York 12205

AMOUNT:

Purchase and Installation of sixty-seven (67) security cameras \$\frac{444,584.04}{2}\$

Total \$444,584.04

BUDGET INFORMATION:

Anticipated in Current Budget: Yes: No: $\sqrt{}$ Account String: 2023 00390-90-2018

FISCAL IMPACT - FUNDING (Dollars or Percentages)

Federal: State: Airport: 100% NA:

JUSTIFICATION:

The installation of sixty-seven security cameras in and around the north garage providing us with video footage, whether live or recorded, within our property.

EXECUTIVE OFFICER'S RECOMMENDATION:

Recommends approval.

AGENDA ITEM NO: 10.5 MEETING DATE: May 8, 2023
FINAL AGREEMENT SUBJECT TO APPROVAL BY COUNSEL: YES:√_ NA:
PROCUREMENT DEPARTMENT APPROVAL: Procurement complies with Authority Procurement Guidelines and Chief Financial Officer has approved. YES√ NO
BACK-UP MATERIAL:
Purchase Quote



14 Petra Lane, Albany, New York 12205 Phone 518-452-3505 Mobile 518-669-6933 Brent.warzocha@convergint.com

May 1, 2023

Albany International Airport Albany International Airport 737 Albany Shaker Road Albany, New York 12211

License/Cert PSP

BW07543077P

Quotation:

Attention: Jim O'Brien

Reference: North Parking Garage Video v2

Scope of Work

Parts and labor to include the following for video improvements at the North Parking Garage:

- (48) Outdoor 360 degree HD cameras with appropriate mounting hardware
- (9) Outdoor Fixed bullet type HD cameras
- (6) Outdoor 360 degree HD cameras with integral PTZ and appropriate mounting hardware
- (4) Outdoor 180 degree HD camera with appropriate mounting hardware
- Network switches
- Genetec licensing for (67) total cameras
- Labor to cover camera cyber hardening, switch installation/programming and Genetec programming
- Subcontractor to assist with camera installation, provide and install all cable and conduit, provide power as needed, enclosures for new switches as needed, plywood, fiber, etc.

Quote is as per NY State Contract #PT68778, Group 77201 and is good for ten business days.

Materials

Line	Qty	Part	Description	Unit Price	Extended Price
1	360 DE	GREE CAMER	RAS		
2	48.00	PNM- 9085RQZ1	NETWORK PTRZ DOME CAMERAMULTI- SENSOR MULTI-DIRECTIONAL4 SENSO X5MP, MAX8MP	\$ 2,508.07	\$ 120,387.36
3	48.00	SBP- 300CMW	PENDANT MOUNT ACCESSORY WHITE	\$ 52.14	\$ 2,502.72



Line	Qty	Part	Description	U	Unit Price		xtended Price
4	48.00	SBP- 317HMW	CAP ADAPTER, PF 1 1/2, WHITEFOR PNM- 9084RQZ/9085RQZ	\$	49.50	\$	2,376.00
5	4.00	SBP- 300WMW1	Wall mount accessory	\$	52.14	\$	208.56
6	180 DE	GREE CAMER	RAS				
7	4.00	PNM- 9031RV	NETWORK VANDAL OUTDOORMULTI- SENSOR DOME CAMERA,PANORAMIC VIEW WITH	\$	1,782.05	\$	7,128.20
8	4.00	SBP- 300WMW1	WALL MOUNT, PF 1 1/2, WHITE	\$	52.14	\$	208.56
9	4.00	SBP- 276HMW	CAP ADAPTOR FOR THEPNM-9084QZ (WILL FIT THEFOLLOWING	\$	49.50	\$	198.00
10	360/PT	Z COMBO CA	MERAS				
11	6.00	PNM- 9322VQP	5 CHANNEL 2MP / 5MP X 4 + 2MP32X PTZ	\$	4,092.00	\$	24,552.00
12	24.00	SLA- 2M2400P	128 2MP CMOS WITH A 24MMFIXED FOCAL LENS FOV H 135V 712 FOR THE	\$	56.10	\$	1,346.40
13	6.00	SBP- 390WMW2	WALL MOUNT FOR OUTDOOR PTZSFULL SZ, 2X KNOCK OUT BUILT-INWHITE	\$	141.90	\$	851.40
14	2.00	SBP- 300KMW1	CORNER MOUNT ADAPTER (WHITE)USE W/ SBP-300WMW/SBP-300WMW1TO MOUNT A CORNER	\$	52.14	\$	104.28
15	FIXED	CAMERAS					
16	9.00	XNO- 6085R	2MP EXTRALUX IR BULLET CAMERA	\$	891.02	\$	8,019.18
17	9.00	SBP- 317HMW	CAP ADAPTER, PF 1 1/2, WHITEFOR PNM- 9084RQZ/9085RQZ	\$	49.50	\$	445.50
18	SWITC	HES					
19	8.00	5801-694	T8516 PoE+ Network Switch	\$	741.00	\$	5,928.00
20	1.00	01449-001	T8504-E Outdoor PoE Switch	\$	1,286.01	\$	1,286.01
21	5.00	SFP-6	SINGLEMODE, 1000FX, 1310NM15KM, 2 FIBER, LC	\$	116.64	\$	583.20
22	GENETEC LICENSING						
23	67.00	GSC-Om- E-1C	1 Enterprise camera connection, mandatory Genetec™ Advantage	\$	227.50	\$	15,242.50
24	402.00	ADV-CAM- E-1M	Genetec Advantage for 1 Omnicast Enterprise Camera - 1 month	\$	3.88	\$	1,559.76

Material	\$ 192,927.63
Misc Hardware	\$ 4,000.00
Subcontractor	\$ 217,744.00
Labor	\$ 29,912.41
Subtotal	\$ 444,584.04
Тах	\$ 0.00
Total Project Price	\$ 444,584.04



Thank you for considering for your Security needs. If you have any questions or would like additional information, please don't hesitate to contact me immediately. If you would like to proceed with the scope of work as outlined in this proposal, please sign below and return to my attention.

Si	'n	се	re	l۷.
<u> </u>		O		٠у,

Brent Warzocha

Convergint Brent Warzocha

By signing below, I accept this proposal and agree to the Terms and Conditions contained herein

Jim O'Brien	May 1, 2023
Customer Name (Printed)	Date
Authorized Signature	 Title

Throughout this Installation Proposal, the term, "Convergint" refers to the Convergint Technologies affiliate operating in the state/province in which the work is being performed.

SECTION 1. THE WORK

This Installation Proposal takes precedence over and supersedes any and all prior proposals, correspondence, and oral agreements or representations relating to the work set forth in the attached scope of work ("Work"). This Installation Proposal commences on the Start Date as specified in the attached scope of work and represents the entire agreement between Convergint and Customer (the "Agreement"). In the event any provision of this Agreement is held to be invalid or unenforceable, the remaining provisions of this Agreement shall remain in full force.

Convergint agrees in accordance with the mutually agreed project schedule:

- To submit shop drawings, product data, samples and similar submittals if required in performing the Work:
- To pay for all labor, materials, equipment, tools, supervision, programming, testing, startup and documentation required to perform the Work in accordance with the Agreement;
- Secure and pay for permits and governmental fees, licenses and inspections necessary for proper execution and completion of the Work, unless local regulations provide otherwise; and
- d. Hire subcontractors and order material to perform part of the Work, if necessary, while remaining responsible for the completion of the Work.

Customer agrees in accordance with the mutually agreed project schedule, and at no cost to Convergint:

- a. To promptly approve submittals provided by Convergint;
- b. To provide access to all areas of the facility which are necessary to complete the Work;
- c. To supply suitable electrical service as required by Convergint; and
- d. That in the event of any emergency or systems failure, reasonable safety precautions will be taken by Customer to protect life and property during the period of time from when Convergint is first notified of the emergency or failure and until such time that Convergint notifies the Customer that the systems are operational or that the emergency has cleared.

No monitoring services are included in the Work. Any such services shall be governed by a separate agreement

Title to the Work, including any materials comprising the Work, shall pass to Customer as the Work is completed and the materials are incorporated into the Work at Customer's site. If materials are earlier stored on Customer's site pursuant to agreement between Customer and Convergint, title with respect to such materials shall pass to Customer upon delivery to Customer site.

SECTION 2. PRICING

Pricing and amounts proposed shall remain valid for 30 days unless otherwise specified. Price includes only the material listed based on Convergint's interpretation of plans and specifications unless noted otherwise. Additional equipment, unless negotiated prior to order placement, will be billed accordingly. Sales taxes, (and in Canada GST/PST) and any other taxes assessed on Customer shall be added to the price upon invoice to Customer.

SECTION 3. INVOICE REMITTANCE AND PAYMENT

If the Work is performed over more than a month, Convergint will invoice Customer each month for the Work performed during the previous month. Customer agrees to pay the amount due to Convergint as invoiced, within thirty (30) days of the date of such invoice. If the Work is completed in less than one month, Customer agrees to pay Convergint in full after the Work has been performed within thirty (30) days of the date of being invoiced. Invoices shall not include or be subject to a project retention percentage. If Customer is overdue in any payment to Convergint, Convergint shall be entitled to suspend the Work until paid, and charge Customer an interest rate 1 and 1/2% percent per month, (or the maximum rate permitted by law, whichever is less), and may avail itself of any other legal or equitable remedy. Customer shall reimburse Convergint costs incurred in collecting any amounts that become overdue, including attorney fees, court costs and any other reasonable expenditure.

SECTION 4. WARRANTY

Convergint provides the following SOLE AND EXCLUSIVE warranty to the Customer: For the period of one (1) year, commencing at the earlier of substantial completion of the Work, or first beneficial use, ("Warranty Period"):

- That Work performed under this Agreement will be ofgood quality;
- b. That all equipment will be new unless otherwise required or permitted by this Agreement;
- c. That the Work will be free from defects not inherent in the quality required or permitted; and
- d. That the Work will conform to the requirements of this Agreement.

The Customer's sole remedy for any breach of this warranty is that Convergint shall remove, replace and/or repair at its own expense any defective or improper Work, discovered within the Warranty Period, provided Convergint is notified in writing of any defect within the Warranty Period.

Any equipment or products installed by Convergint in the course of performing the Work hereunder shall only carry such warranty as is provided by the manufacturer thereof, which Convergint hereby assigns to Customer without recourse to Convergint. Upon request of Customer, Convergint will use commercially reasonable efforts to assist Customer in enforcing any such third-party warranties. This warranty excludes remedy for damage or defect caused by abuse, modifications not executed by Convergint, improper or insufficient maintenance, improper operation, or normal wear and tear under normal usage. NO FURTHER WARRANTIES OR GUARANTIES, EXPRESS OR IMPLIED, ARE MADE WITH RESPECT TO ANY GOODS OR SERVICES PROVIDED UNDER THIS AGREEMENT, AND ANY IMPLIED WARRANTIES OF MERCHANTABILITY OR FITNESS FOR A PARTICULAR PURPOSE ARE EXPRESSLY DISCLAIMED.

SECTION 5. CHANGES

Without invalidating this Agreement or any bond given hereunder, Customer or Convergint may request changes in the Work. Any changes to the Agreement shall be in writing signed by both Customer and Convergint. If Customer orders any additional work or causes any material interference with Convergint's performance of the Work, Convergint shall be entitled to an equitable adjustment in the time for performance and in the Agreement Price, including a reasonable allowance for overhead and profit.

SECTION 6. FORCE MAJEURE

Neither Customer nor Convergint shall be responsible or liable for, shall incur expense for, or be deemed to be in breach of this Agreement because of any delay in the performance of their respective obligations pursuant to this Agreement due solely to circumstances beyond their reasonable control ("Force Majeure") and without the fault or negligence of the party experiencing such delay. A Force Majeure event shall include, but not be limited to: accident, fire, storm, water, flooding, negligence, vandalism, power failure, installation of incompatible equipment, improper operating procedures, source current fluctuations or lighting. If performance by either party is delayed due to Force Majeure, the time for that performance shall be extended for a period of time reasonably necessary to overcome the effect of the delay. Any Services required by Convergint due to reasons set forth in this Force Majeure Section shall be charged to Customer in addition to any amounts due under this Agreement.

SECTION 7. INSURANCE

Convergint shall have the following insurance coverage during the term of this Agreement, and shall provide

certificates of insurance to the Customer prior to beginning work hereunder:
Worker's Compensation Statutory Limits

worker s Compensation Statutory Limits
Employer's Liability \$1,000,000 per occurrence /aggregate
Commercial General Liability \$1,000,000 per occurrence/aggregate

\$2,000,000 general aggregate
Automobile Liability
\$1,000,000 per occurrence/aggregate
Excess/Umbrella Liability
\$10,000,000 per occurrence/aggregate

All insurance policies carried by Convergint shall be primary to and noncontributory with the insurance afforded to Customer and shall name the Customer as "additional insured", with respect to liability arising out of work performed by Convergint, as applicable, but only to the extent of liabilities falling within the indemnity obligations of Convergint, pursuant to the terms of this Agreement. Convergint shall provide to the Customer no less than thirty (30) days' notice prior to the termination or cancellation of any such insurance policy.

SECTION 8. INDEMNIFICATION

Convergint shall indemnify and hold Customer harmless from and against claims, damages, losses and expenses, attributable to bodily injury, sickness, disease or death, or to destruction of tangible property, but only to the extent caused by: a) the negligent or willful acts or omissions of Convergint or Convergint's employees or subcontractors while on Customer's site, or b) the malfunction of the equipment supplied by Convergint, or c) Convergint's breach of this Agreement.

IN NO EVENT SHALL EITHER CONVERGINT OR CUSTOMER BE LIABLE TO THE OTHER PARTY HERETO FOR SPECIAL, INDIRECT, INCIDENTAL OR CONSEQUENTIAL DAMAGES, INCLUDING COMMERCIAL LOSS, LOSS OF USE OR LOST PROFITS, EVEN IF THAT PARTY HAS BEEN ADVISED OF THE POSSIBILITY OF SUCH DAMAGES. IN NO EVENT WILL CONVERGINT BE LIABLE TO CUSTOMER FOR ANY AMOUNTS IN EXCESS OF THE AMOUNTS PAID BY CUSTOMER TO CONVERGINT.

It is understood and agreed by the parties hereto that Convergint is or may be providing intrusion products which are designed to provide notification of certain events but are not intended to be guarantees or insurers against any acts for which they are supposed to monitor or inform. Convergint's indemnification obligation pursuant to Section 8 herein, does not apply to the extent the loss indemnified against is caused by any intrusion product or software provided by but not manufactured by Convergint. Convergint shall have <u>no</u> liability to Customer for any losses to the extent such losses are caused by the intrusion product or software. Customer shall indemnify, defend, and hold harmless Convergint, from and against all claims, lawsuits, damages, losses and expenses by persons not a party to this Agreement, but only to the extent caused by such intrusion product or software provided by but not manufactured by Convergint.

SECTION 9. COMPLIANCE WITH LAW, SAFETY, & HAZARDOUS MATERIALS

This Agreement shall be governed and construed in accordance with the laws of the state/province in which the Work is being performed. Convergint agrees to comply with all laws and regulations relating to or governing its provision of the Work. Convergint shall comply with all safety related laws and regulations and with the safety program of the Customer, provided such program is supplied to Convergint prior to beginning work.

In the event that Convergint discovers or suspects the presence of hazardous materials, or unsafe working conditions at Customer's facility where the Work is to be performed, Convergint is entitled to stop the Work at that facility if such hazardous materials, or unsafe working conditions were not provided by or caused by Convergint. Convergint in its sole discretion shall determine when it is "safe" to return to perform the Work at Customer's facility. Convergint shall have no responsibility for the discovery, presence, handling, removing or disposal of or exposure of persons to hazardous materials in any form at the Customer's facility. Customer shall indemnify and hold harmless Convergint from and against claims, damages, losses and expenses, including but not limited to, reasonable attorney's fees, arising out of or resulting from undisclosed hazardous materials, or unsafe working conditions at Customer's facility.

Customer acknowledges that applicable law or regulation may limit Customer's rights and impose obligations with respect to information or data obtained using software capable of obtaining what may in certain circumstances be characterized as biometric information (individually and collectively, the "Software") and agrees that Customer is solely responsible to ensure its own compliance with such laws or regulations. Customer shall completely indemnify, defend (including pay attorneys' fees and disbursements), and hold harmless Convergint, its affiliates, and any employees, agents, contractors or representatives of any of the foregoing from and against any and all losses, liability, damages, penalties, expenses, claims, demands, actions, or causes of action, judgments (finally awarded) or settlements (individually and collectively, "Liabilities") arising from or related to any intentional or negligent acts or omissions of Customer or any of its agents, affiliates, employees, or representatives arising from or related to the Software, any hardware, software, or other services associated with the Software, or the use of any of the foregoing by or on behalf of Customer, including but not limited to those arising from or related to Customer's failure to comply with applicable laws or regulations related to its use of the Software or any hardware, software, or other services associated with the Software, including but not limited to the Customer's failure to obtain any necessary consents from affected individuals or provide any necessary disclosures or protections with respect to the information of such individuals under any applicable privacy or data security law, but excluding matters for which Convergint has agreed to indemnify Customer from and against third party claims for copyright and trade secret infringement under the terms of the End User License Agreement for the Software between Convergint and Customer. Notwithstanding the foregoing, Customer and Convergint agree that Liabilities suffered by a third party (other than an affiliate of Convergint) which are an element of loss subject to indemnification under this paragraph shall be deemed direct damages.

SECTION 10. DISPUTES

In the event of any dispute between Convergint and Customer, Convergint and Customer shall first attempt to resolve the dispute in the field, but if that is not successful, then in a meeting between authorized officers of each company. If settlement attempts are not successful, then the dispute shall be decided exclusively by arbitration. Such arbitration shall be conducted in accordance with the Construction Industry Arbitration Rules of the American Arbitration Association currently in effect and shall be a final binding resolution of the issues presented between the parties. The prevailing party shall be entitled to recover its reasonable attorneys' fees and costs.

SECTION 11. MISCELLANEOUS

Neither party to this Agreement shall assign this Agreement without the prior written consent of the other party hereto. Convergint may assign this Agreement to any of its parents, subsidiaries or affiliated companies or any entity majority owned by Convergint.

Notices shall be in writing and addressed to the other party, in accordance with the names and addresses of the parties as shown above. All notices shall be effective upon receipt by the party to whom the notice was sent.

A waiver of the terms hereunder by one party to the other party shall not be effective unless in writing and signed by a person with authority to commit the Customer or Convergint and delivered to the non-waiving party according to the notice provision herein. No waiver by Customer or Convergint shall operate as a continuous waiver, unless the written waiver specifically states that it is a continuous waiver of the terms stated in that waiver.

The Sections regarding invoicing, warranty, and indemnity, and disputes shall survive the termination of this Agreement.

AGENDA ITEM NO. 10.6

Approval of Modification and Extension Management Operating Agreement for Fixed Base of Operations and Fuel Farm with REW Investments, Inc., d/b/a Million Air – Albany.

AGENDA ITEM NO: __10.6_ **MEETING DATE: May 8, 2023**

ALBANY COUNTY AIRPORT AUTHORITY REQUEST FOR AUTHORIZATION

ACAA Approved 05/08/2023

DEPARTMENT:

Administration

Contact Person:

Michael Zonsius, Chief Financial Officer Christine C. Quinn, Authority Counsel

PURPOSE OF REQUEST:

Approval of Modification and Extension Management Operating Agreement for Fixed Base of Operations and Fuel Farm with REW Investments, Inc., d/b/a Million Air -Albany.

CONTRACT AMOUNT:

The estimated contract amount is \$190,000 over one year based upon total annual fixed fees of \$185,000 in the contract year ending in 2023 plus other fixed-rate fees applicable to variable activities and monthly advertising costs.

B	UD	GET	INF	ORM	LAT:	ION:

Anticipated in Cu	ırrent Budget: Yes <u> J</u>	_ No NA				
AWARD CONDITIO	ONS MET:					
Apprenticeship _	N/A DBE: N/A	MWBE: N/A				
Service-Disabled,	Service-Disabled, Veteran-Owned Business (SDVOB): <u>N/A</u>					
FISCAL IMPACT - FUNDING (Dollars or Percentages)						
Federal	State	Airport	NA			
HISTIFICATION:						

The current Management Operating Agreement (MOA) with REW Investments, Inc. d/b/a Million Air - Albany was awarded by competitive RFP in 2013. The initial term was for three (3) years and the Authority renewed the proposal for three (3) years in 2016 and 2019. REW Investments agreed to renew the agreement for another one (1) year term ending August 31, 2023 with a \$5,000 increase in the annual Management fee in the contract year ending in 2023 which was approved by the Board on May 2, 2022.

REW Investment has agreed to renew the agreement for another one (1) year term ending August 31, 2024 with two one (1) year option renewals, with a \$5,000 increase annually.

AGENDA ITEM NO: 10.6 MEETING DATE: May 8, 2023

CHIEF EXECUTIVE OFFICER'S RECOMMENDATION:

Recommend Approval

FINAL AGREEMENT SUBJECT TO APPROVAL BY COUNSEL: YES \

PROCUREMENT DEPARTMENT APPROVAL:

BACK-UP MATERIAL: N/A

AGENDA ITEM NO. 10.7

ADD-ON

Memo of Agreement for shared services with Albany County for Communications for the Expansion Project for the length of the project.

AGENDA ITEM NO. 11

Authorization of Change Orders

AGENDA ITEM NO. 11.1

Construction Contract: Authorization to Award Change Order #1 to Contract 20-1047-GC Terminal Escalators (22 & 23) Replacement

AGENDA ITEM NO: 11.1 MEETING DATE: May 08, 2023

ALBANY COUNTY AIRPORT AUTHORITY REQUEST FOR AUTHORIZATION

ACAA Approved

DEPARTMENT:

Planning and Engineering

05/08/2023

Contact Person:

John LaClair, P.E., Chief Engineer

PURPOSE OF REQUEST:

Construction Contract: Authorization to Award Change Order #1 to Contract 20-1047-GC

Terminal Escalators (22 & 23) Replacement

CONTRACT AMOUNT:

Base Amount

\$1,199,000.00

*Change Order No. 1

205,964.64

Amended Contract Amount \$1,404,964.64

BUDGET INFORMATION:

Anticipated in Current ALB Capital Plan: Yes ✓ No___NA

Funding Account No.: CPN 2001

AWARD CONDITIONS MET:

Apprenticeship Y DBE Y MWBE N/A

Service Disable Veteran Owned Business (SDVOB) N/A

FISCAL IMPACT - FUNDING (Dollars or Percentages)

Federal <u>0%*</u>

Airport 100%*

Term of Funding:

2021-2023

Grant No.: N/A

STATE PIN: N/A

JUSTIFICATION:

Request for authorization of Change Order #1 for Contract 20-1047-GC for Terminal Escalator Replacement to Wainschaf Associates, Inc of Rensselear, NY in the amount of \$205,964.64 (PFC funded). This project was originally awarded in 2020 to replace escalators #22 & 23 (to baggage claim), but was put on hold when the Grant application process for the Terminal Pre TSA Expansion was started. The new retrofit equipment had already been purchased and stored at the Airport. Escalators #18 & 19 (in B Concourse) have been

^{*}Pending Board approval at this meeting.

AGENDA ITEM NO: 11.1 MEETING DATE: May 08, 2023

shutdown for sometime, but as part of the NYS Grant. A new children's play area and a sensory room are being designed in the lower B Concourse. To better accommodate passenger access to that area, it was decided that the stored equipment could be installed and make escalators 18 & 19 active. This Change Order #1 is to cover the labor escalations over three years, the work is now being done in the SIDA area and the project has to be done in two setups instead of one, requiring additional enclosure construction. The original contract was funded by PFC funds and PFC's will be sought for this additional work.

CHIEF EXECUTIVE OFFICER'S RECOMMENDATION:	
Recommend approval.	
FINAL AGREEMENT SUBJECT TO APPROVAL BY COUNSEL: YES / NA_	

PROCUREMENT DEPARTMENT APPROVAL:

Procurement complies with Authority Procurement Guidelines and Chief Financial Officer has approved. YES_____ NA____

BACK-UP MATERIAL:

Please refer to the attached Change Order #1 for Contract. 20-1047-GC.



Quote: 1787 / Date: 3/30/2023

Customer

Wainschaf Associates, Inc 589 3rd Avenue Extension Rensselaer, New York 12144, United States 518-449-2220

Prepared By: Rob Stone 5183767932 rob@waiconstruction.com Albany County Airport Authurity Albany County Airport - Admin. Bldg., Suite 200 Albany, New York 12211-1057, United States

> John LaClair 518-378-5959 jlaclair@albanyairport.com

Project: Albany Airport Escalaors #22 & #23

Scope of Work

The following is included in this proposal to use the material from escalators #22 & #23 for escalators #18 & #19:

- 1. Provide engineering, layouts and documentation for the reuse of the materials.
- 2. The changes required are due to the change in the rise (overall height of travel) and the type of escalator and include: decking, skirt trim, truss interface, glass and related hardware.
- 3. This change order includes an escalator of the labor rate from 2021 (original proposed schedule) to 2023.

Notes			

Summary

Subtotal

\$ 205,964.64



Quote: 1787 / Date: 3/30/2023

2	20	5	Q	64	6	4	
Φ	20	U,	J	04	.U	4	

risospico Dy	Date
Accepted By	Date

Subcontract Change Order



Change Order No:		1	45.7						
					Date	Submitted:		3/6/2023	
PROJ	ECT NAME:	Albany A	Irport Esc	alators - Gate B					
			ny Shaker		Co	Contract Date:			
				Albany, NY 1221		act Number:	V-70-0		
PROJECT NUMBER:			and the last		- Contain			-,	
Customer Name: Walt		Walnscha	f Associate	s, inc.	Subcontractor Name:	Subcontractor Name: KONE Inc		C.	
Customer Address:		589 3rd A	venue			Subcontractor Address: 25 Post R			
		Rensselaer, NY 12144					New York 12205		
and	naterial. In ne changes	plates, access of	overs, skir	ange in the rise (I trim, truss interf ginal proposed so		the type of re. This Cha	escalator nge Orde	er.	
By: Name:	Andrew Dinovo		Date: March 6, 2023		Total Amo	osts are required to accomplish the ab Total Amount of this Change Order:		ope: 183,897.00	
Title:	Senior Account Execu	dive			Contract Tin	ne For Com	oletion	0	
Unless all work aires of labor po		inge Order will be r cription above, payme rees said work is for it ge order pricing is ba	ent for this Char	u for your files.	mpensate the contractor for all costs rela e cost of this Change Order includes ack will be valid for 90 days. This change on				
	d Accepted:					Tarrest Constitution of the Constitution of th	- Charles		
The unde to sign cl order in t	risigned below, in addition range orders on behalf of the the event that they do not s	to accepting this ci helr respective con ubmit a fully duplic	nange order a npany. The un aled one on t	s binding to both par ideralgned also agre helr own standard fo	rties, also acknowledges and certifie as to recognize KONE inc.'s change rm within two (2) weeks of the execu-	s that they are order form in li- sted date of this	an authori ou of their change or	red representative own for this change rder.	
Subcon	tractor:				Contractor:				
KONE	Inc.	7			Wainschaf Associates, Inc				
Ву: _	archen 1. Cli	Low	Dale: 3	/1/23	By: Lato	E)	Date:	3/30/23	
Name/Ti	tie: Andrew Dinov	o / Senior Accoun	nt Executive	•	Name/Title: Robert Stone/ Vice I	President of Fie	ld Operati	ions	

AGENDA ITEM NO. 12

Authorization of Federal and State Grants

AGENDA ITEM NO. 13

Informational Only

Old Business

New Business

Executive Session Attorney-Client Privilege Matters